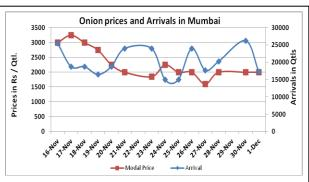
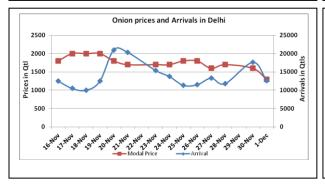
Onion Fundamentals:

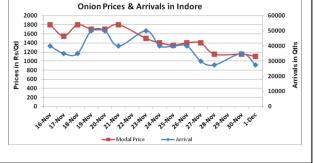
- In Bangalore, onion is arriving in market from local region and Maharashtra which are contributing approximately 50% each to the total arrivals.
- In Delhi, modal onion prices are trading at Rs 1400/ quintal compared to last year prices of Rs 1500/ quintal during same time.
- In Karnataka, Rabi sowing has started and targeted area is 20475 hectares. As on 30.11.2015 approximately 3580 hectares of area is sown compared to last year area of 5727 hectares during same time.
- In Lasalgaon market modal prices are trading at Rs 1650/ quintal compared to last week price of Rs 2330/ quintal during same time. During the week period arrivals have also increased which has resulted into decline in prices.

Onion wholesale Prices & Arrivals in Producing & Consumption Centers









(Source: AGRIWATCH)

Note: The above graph is made on data collected by Agriwatch through private sources because Agmarknet data are not consistent and lots of gaps in reporting.

Onion Prices & Arrivals in Major Mandis as on 01.Dec.2015

Mandis	Nashik	Lasalgaon	Pimpalgaon	Niphad	Pune	Indore	Delhi	Bangalore
Price (Rs/Qtl)	1500-2000	1200-2200	1500-2400	900-1750	1500-2600	500-1700	1100-1600	1500-2200
Arrivals (Qtl)	300	16000	17500	880	16500	27500	12600	27500

Onion Prices & Arrivals in Major Mandis as on 30.Nov.2015

Mandis	Nashik	Lasalgaon	Pimpalgaon	Niphad	Pune	Indore	Delhi	Bangalore
Price (Rs/Qtl)	1500-2000	1200-2400	1700-2200	700-2000	1500-2800	500-1800	1000-1800	1500-2600
Arrivals (Qtl)	400	14500	27500	800	18750	35000	17600	27500

(Source: AGRIWATCH)





Market Intelligence System

Daily Onion Report 02nd Dec. 2015

Wholesale and Retail Prices in Major Markets:

Wholesale Prices									Retail Prices		
Prices in Rs/Quintal	01.Dec.2015#			30.Nov.2015#			Agmarknet 30 th Nov.2015*			Consumer Affairs 01 st Dec.	Consumer Affairs 01 st Dec.
Market	Min. Price	Max. Price	Modal Price	Min. Price	Max. Price	Modal Price	Min. Price	Max. Price	Modal Price	Modal Price	Modal Price
Delhi	1100	1600	1300	1000	1800	1400	700	2250	1698	1375	3500
Lasalgaon	1200	2200	1700	1200	2400	1800	1400	2424	1725	-	-
Pimpalgaon	1500	2400	1950	1700	2200	1950	400	2500	1451	-	-
Pune	1500	2600	2050	1500	2800	2150	-	-	-	-	-
Mumbai	1500	2500	2000	1500	2500	2000	1400	2400	1900	1900	3800
Indore	500	1700	1100	500	1800	1150	150	1500	1000	1600	1800
Bangalore	1500	2200	1850	1500	2600	2050	1600	2400	2000	3800	4200
Ahmednagar	1000	2500	1750	1000	2500	1750	100	2850	1900	-	-
Solapur	800	2400	1600	700	2500	1600	100	2700	1250	-	-

(Source: #Agriwatch,*Agmarknet)

Onion Arrivals in Major Markets:

Arrivals in Qtls	Ahmadabad	Pune	Mumbai	Delhi	Indore	Bangalore	Ahmednagar	Solapur
01 st Dec*	5838	16500	17250	12600	27500	27500	30000	35000
30 th Nov*	6528	18750	26250	17600	35000	27500	30000	35000
30 th Nov #	7001	-	17600	4294	28725	65350	37320	37650

(Source: *Agriwatch, # Agmarknet)

Disclaimer

The information contained in this document has been compiled by Agriwatch from sources believed to be reliable, such as NHB, Agmarknet, etc. and directly from traders in mandis. However, users of this data are requested to use the information with due caution and crosscheck with other sources. This document is not, and should not be construed as an offer to sell or buy any commodities. This document may not be reproduced, distributed or published without the express consent of SFAC



