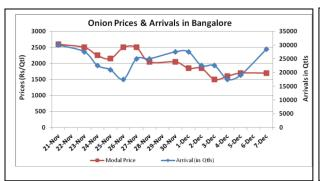
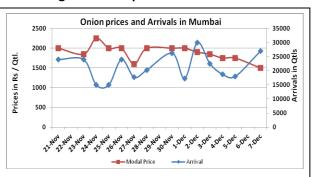
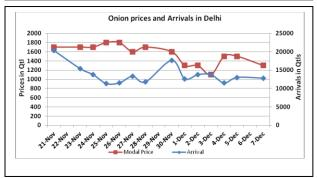
Onion Fundamentals:

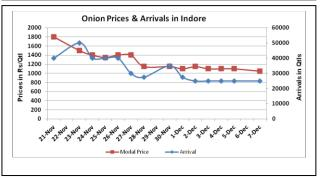
- In Delhi, Onion is arriving in market from Haryana, Rajasthan, Gujarat, M.P and Maharashtra. But maximum arrival in Delhi is arriving in market from Rajasthan (Khaithal and Ajmer).
- In Delhi, modal onion prices are trading at Rs 1400/ quintal compared to last year prices of Rs 1500/ quintal during same time.
- In Karnataka, Rabi sowing has started and targeted area is 20475 hectares. As on 30.11.2015 approximately 3580 hectares of area is sown compared to last year area of 5727 hectares during same time.
- In Bangalore, onion is arriving in market from local region and Maharashtra which are contributing approximately 50% each to the total arrivals

Onion wholesale Prices & Arrivals in Producing & Consumption Centers









(Source: AGRIWATCH)

Note: The above graph is made on data collected by Agriwatch through private sources because Agmarknet data are not consistent and lots of gaps in reporting.

Onion Prices & Arrivals in Major Mandis as on 07.Dec.2015

Mandis	Nashik	Lasalgaon	Pimpalgaon	Niphad	Pune	Indore	Delhi	Bangalore
Price (Rs/Qtl)	800-1400	1000-1400	800-1500	Closed	1200-2200	500-1600	1000-1500	1000-2400
Arrivals (Qtl)	700	20000	30000	Closed	9000	25000	12800	28500

Onion Prices & Arrivals in Major Mandis as on 05.Dec.2015

Mandis	Nashik	Lasalgaon	Pimpalgaon	Niphad	Pune	Indore	Delhi	Bangalore
Price (Rs/Qtl)	1000-1500	Closed	Closed	Closed	Closed	NR	1400-2000	1200-2200
Arrivals (Qtl)	1000	Closed	Closed	Closed	Closed	NR	13000	19000

(Source: AGRIWATCH)

Wholesale and Retail Prices in Major Markets:





Market Intelligence System

Daily Onion Report

08 Dec. 2015

Wholesale Prices									Retail Prices		
Prices in Rs/Quintal	07.Dec.2015#			05.Dec.2015#			Agmarknet 05 Dec.2015*			Consumer Affairs 05 Dec.	Consumer Affairs 05 Dec.
Market	Min. Price	Max. Price	Modal Price	Min. Price	Max. Price	Modal Price	Min. Price	Max. Price	Modal Price	Modal Price	Modal Price
Delhi	1000	1500	1300	1400	2000	1500	375	2000	1411	1138	3300
Lasalgaon	1000	1400	1200	Closed	Closed	Closed	1121	2100	1375	-	-
Pimpalgaon	800	1500	1150	Closed	Closed	Closed	300	2101	1051	-	-
Pune	1200	2200	1700	Closed	Closed	Closed	-	-	-	-	-
Mumbai	1300	1700	1500	1500	2000	1750	1100	2200	1700	1650	4000
Indore	500	1600	1050	NR	NR	NR	200	1500	1000	NR	1600
Bangalore	1000	2400	1700	1200	2200	1700	1000	2400	1700	3300	3700
Ahmednagar	1500	2100	1800	1500	2000	1750	-	-	-	-	-
Solapur	500	2000	1250	500	2700	1600	200	2700	1100	-	-

(Source: #Agriwatch,*Agmarknet)

Onion Arrivals in Major Markets:

Arrivals in Qtls	Ahmadabad	Pune	Mumbai	Delhi	Indore	Bangalore	Ahmednagar	Solapur
06 th Dec*	6902	9000	27000	12800	25000	28500	25000	20000
05 th Dec*	5469	Closed	18000	13000	NR	19000	25000	20000
05 th Dec #	5469	-	10050	10136	16600	19140	-	20790

(Source: *Agriwatch, # Agmarknet)

Disclaime

The information contained in this document has been compiled by Agriwatch from sources believed to be reliable, such as NHB, Agmarknet, etc. and directly from traders in mandis. However, users of this data are requested to use the information with due caution and crosscheck with other sources. This document is not, and should not be construed as an offer to sell or buy any commodities. This document may not be reproduced, distributed or published without the express consent of SFAC



