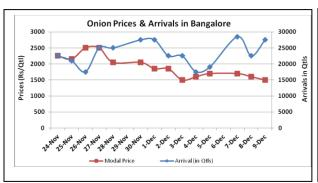
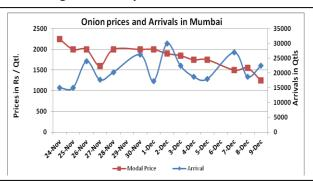
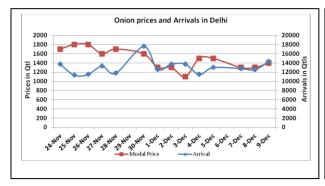
Onion Fundamentals:

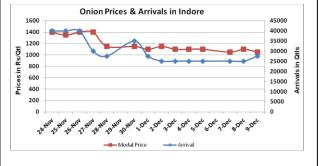
- In Bangalore, onion is arriving in market from local region and Maharashtra which are contributing approximately 50% each to the total arrivals.
- In Karnataka, Rabi sowing has started and targeted area is 20475 hectares. As on 07.12.2015 approximately 4061 hectares of area is sown compared to last year area of 8059 hectares during same time
- In Delhi, modal onion prices are trading at Rs 1400/ quintal compared to last year prices of Rs 1500/ quintal during same time.
- In Maharashtra, late kharif acreage is estimated to be 108000 hectares compared to last year acreage of 104892 hectares. Traders are expecting lower yield this year because unseasonal rains has affected the crop.

Onion wholesale Prices & Arrivals in Producing & Consumption Centers









(Source: AGRIWATCH)

Note: The above graph is made on data collected by Agriwatch through private sources because Agmarknet data are not consistent and lots of gaps in reporting.

Onion Prices & Arrivals in Major Mandis as on 09.Dec.2015

Mandis	Nashik	Lasalgaon	Pimpalgaon	Niphad	Pune	Indore	Delhi	Bangalore
Price (Rs/Qtl)	700-1300	800-1400	900-1200	500-1300	1000-2000	500-1600	1000-1800	1000-2000
Arrivals (Qtl)	700	22000	25000	4000	22500	27500	14300	27500

Onion Prices & Arrivals in Major Mandis as on 08.Dec.2015

Mandis	Nashik	Lasalgaon	Pimpalgaon	Niphad	Pune	Indore	Delhi	Bangalore
Price (Rs/Qtl)	800-1300	1050-1540	950-1300	700-1150	1000-2000	500-1700	1000-1700	1000-2200
Arrivals (Qtl)	800	18000	27500	2700	18750	25000	12550	22500

(Source: AGRIWATCH)





Market Intelligence System

Daily Onion Report

10 Dec. 2015

Wholesale and Retail Prices in Major Markets:

Wholesale Prices									Retail Prices		
Prices in Rs/Quintal	09.Dec.2015#			08.Dec.2015#			Agmarknet 08 Dec.2015*			Consumer Affairs 08 Dec.	Consumer Affairs 08 Dec.
Market	Min. Price	Max. Price	Modal Price	Min. Price	Max. Price	Modal Price	Min. Price	Max. Price	Modal Price	Modal Price	Modal Price
Delhi	1000	1800	1400	1000	1700	1300	375	1750	1261	1100	3300
Lasalgaon	800	1400	1100	1050	1540	1295	800	1540	1000	-	-
Pimpalgaon	900	1200	1050	950	1300	1125	300	1581	1051	-	-
Pune	1000	2000	1500	1000	2000	1500	600	2000	1700	-	-
Mumbai	1000	1500	1250	1300	1800	1550	1100	2000	1700	1550	3900
Indore	500	1600	1050	500	1700	1100	150	1250	875	NR	NR
Bangalore	1000	2000	1500	1000	2200	1600	1000	2200	1600	3500	4000
Ahmednagar	1500	2100	1800	1500	2100	1800	-	-	-	-	-
Solapur	500	1800	1150	500	2100	1300	100	2500	1000	-	-

(Source: #Agriwatch,*Agmarknet)

Onion Arrivals in Major Markets:

Arrivals in Qtls	Ahmadabad	Pune	Mumbai	Delhi	Indore	Bangalore	Ahmednagar	Solapur
09 th Dec*	9444	22500	22550	14300	27500	27500	25000	19000
08 th Dec*	6020	18750	18750	12550	25000	22500	25000	21000
08 th Dec #	6020	13440	10500	14947	13315	27360	-	22410

(Source: *Agriwatch, # Agmarknet)

Disclaime

The information contained in this document has been compiled by Agriwatch from sources believed to be reliable, such as NHB, Agmarknet, etc. and directly from traders in mandis. However, users of this data are requested to use the information with due caution and crosscheck with other sources. This document is not, and should not be construed as an offer to sell or buy any commodities. This document may not be reproduced, distributed or published without the express consent of SFAC



