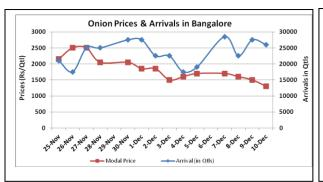
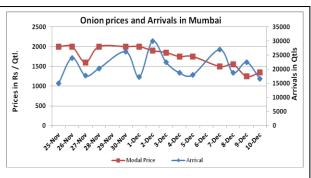
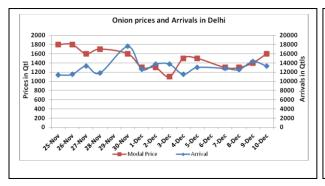
Onion Fundamentals:

- In Maharashtra, farmers are agitating and demanding the central Government to drop down or remove the MEP (Minimum Export Price) on onion which may increase the export and may support the falling onion prices.
- In A.P, total targeted area for Rabi season is approximately is 5054 hectares. As on 9.12.2015, approximately 2025 hectare of area is sown compared to area of 1904 hectares during corresponding time last year. As on date normal sown area is approximately 3010 hectares.
- In Karnataka, Rabi sowing has started and targeted area is 20475 hectares. As on 7.12.2015 approximately 4061 hectares of area is sown compared to area of 8059 hectares during corresponding time last year.
- In Bangalore, onion is arriving in market from local region and Maharashtra which are contributing approximately 50% each to the total arrivals.

Onion wholesale Prices & Arrivals in Producing & Consumption Centers









(Source: AGRIWATCH)

Note: The above graph is made on data collected by Agriwatch through private sources because Agmarknet data are not consistent and lots of gaps in reporting.

Onion Prices & Arrivals in Major Mandis as on 10.Dec.2015

Mandis	Nashik	Lasalgaon	Pimpalgaon	Niphad	Pune	Indore	Delhi	Bangalore
Price (Rs/Qtl)	700-1300	800-1300	800-1200	500-1200	1200-1800	500-1500	1000-1800	800-1800
Arrivals (Qtl)	500	18000	30000	4000	15000	25000	13300	26000

Onion Prices & Arrivals in Major Mandis as on 09.Dec.2015

Mandis	Nashik	Lasalgaon	Pimpalgaon	Niphad	Pune	Indore	Delhi	Bangalore
Price (Rs/Qtl)	700-1300	800-1400	900-1200	500-1300	1000-2000	500-1600	1000-1800	1000-2000
Arrivals (Qtl)	700	22000	25000	4000	22500	27500	14300	27500

(Source: AGRIWATCH)





Market Intelligence System

Daily Onion Report

11 Dec. 2015

Wholesale and Retail Prices in Major Markets:

Wholesale Prices									Retail Prices		
Prices in Rs/Quintal	10.Dec.2015#			09.Dec.2015#			Agmarknet 09 Dec.2015*			Consumer Affairs 10 Dec.	Consumer Affairs 10 Dec.
Market	Min. Price	Max. Price	Modal Price	Min. Price	Max. Price	Modal Price	Min. Price	Max. Price	Modal Price	Modal Price	Modal Price
Delhi	1000	1800	1600	1000	1800	1400	450	1750	1271	1038	3100
Lasalgaon	800	1200	1000	800	1400	1100	900	1600	1150	-	-
Pimpalgaon	800	1200	1000	900	1200	1050	300	1538	1051	-	-
Pune	1200	1800	1500	1000	2000	1500	600	2000	1500	-	-
Mumbai	1200	1500	1350	1000	1500	1250	1000	1900	1600	1425	3800
Indore	500	1500	1000	500	1600	1050	150	1250	875	1400	1600
Bangalore	800	1800	1300	1000	2000	1500	1000	2000	1600	3500	4000
Ahmednagar	1500	1700	1600	1500	2100	1800	-	-	-	-	-
Solapur	500	1700	1100	500	1800	1150	100	2550	1000	-	-

(Source: #Agriwatch,*Agmarknet)

Onion Arrivals in Major Markets:

Arrivals in Qtls	Ahmadabad	Pune	Mumbai	Delhi	Indore	Bangalore	Ahmednagar	Solapur
10 th Dec*	7938	15000	16650	13300	25000	26000	40000	30000
09 th Dec*	9444	22500	22550	14300	27500	27500	25000	19000
09 th Dec #	9444	13620	13150	10483	10825	26640	-	26540

(Source: *Agriwatch, # Agmarknet)

Disclaime

The information contained in this document has been compiled by Agriwatch from sources believed to be reliable, such as NHB, Agmarknet, etc. and directly from traders in mandis. However, users of this data are requested to use the information with due caution and crosscheck with other sources. This document is not, and should not be construed as an offer to sell or buy any commodities. This document may not be reproduced, distributed or published without the express consent of SFAC



