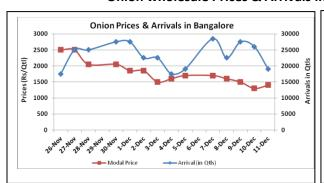
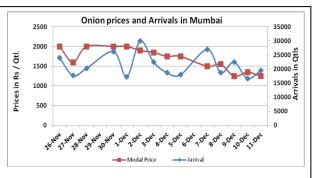
12 Dec. 2015

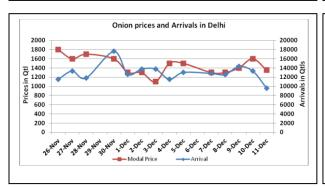
#### **Onion Fundamentals:**

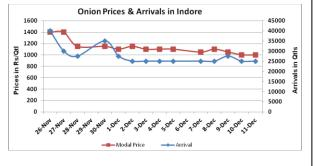
- In Delhi, onion modal prices are trading at Rs 1390/ quintal compared to Rs 1500/ quintal during corresponding time last year.
- In major producing regions arrivals are continuously increasing with decrease in onion prices due to full fledge supply of kharif onion in market.
- In Maharashtra, farmers are agitating and demanding the central Government to reduce or remove the MEP (Minimum Export Price) on onion which may increase the export and may support the falling onion prices.
- In Bangalore, onion is arriving in market from local region and Maharashtra which are contributing approximately 50% each to the total arrivals.

## Onion wholesale Prices & Arrivals in Producing & Consumption Centers









(Source: AGRIWATCH)

Note: The above graph is made on data collected by Agriwatch through private sources because Agmarknet data are not consistent and lots of gaps in reporting.

### Onion Prices & Arrivals in Major Mandis as on 11.Dec.2015

Mandis	Nashik	Lasalgaon	Pimpalgaon	Niphad	Pune	Indore	Delhi	Bangalore
Price (Rs/Qtl)	600-1400	Closed	Closed	Closed	800-1800	500-1500	1000-1700	1000-1800
Arrivals (Qtl)	500	Closed	Closed	Closed	15000	25000	9550	19000

## Onion Prices & Arrivals in Major Mandis as on 10.Dec.2015

Mandis	Nashik	Lasalgaon	Pimpalgaon	Niphad	Pune	Indore	Delhi	Bangalore
Price (Rs/Qtl)	700-1300	800-1300	800-1200	500-1200	1200-1800	500-1500	1000-1800	800-1800
Arrivals (Qtl)	500	18000	30000	4000	15000	25000	13300	26000

(Source: AGRIWATCH)





# Wholesale and Retail Prices in Major Markets:

Wholesale and Netali Frices in Wajor Walkets.													
Wholesale Prices								Retail Prices					
Prices in Rs/Quintal	11.Dec.2015#			10.Dec.2015#			Agmarknet 10 Dec.2015*			Consumer Affairs 11 Dec.	Consumer Affairs 11 Dec.		
Market	Min. Price	Max. Price	Modal Price	Min. Price	Max. Price	Modal Price	Min. Price	Max. Price	Modal Price	Modal Price	Modal Price		
Delhi	1000	1700	1350	1000	1800	1600	750	1625	1191	1038	3100		
Lasalgaon	Closed	Closed	Closed	800	1200	1000	900	1595	1150	-	-		
Pimpalgaon	Closed	Closed	Closed	800	1200	1000	400	1547	1011	-	-		
Pune	800	1800	1300	1200	1800	1500	500	1800	1500	-	-		
Mumbai	1000	1500	1250	1200	1500	1350	1000	1800	1500	1425	3800		
Indore	500	1500	1000	500	1500	1000	150	1250	875	1400	1600		
Bangalore	1000	1800	1400	800	1800	1300	1000	1800	1400	3000	3400		
Ahmednagar	1500	1700	1600	1500	1700	1600	-	-	-	-	-		
Solapur	500	1700	1100	500	1700	1100	200	2150	1000	-	-		

(Source: #Agriwatch,\*Agmarknet)

### **Onion Arrivals in Major Markets:**

Arrivals in Qtls	Ahmadabad	Pune	Mumbai	Delhi	Indore	Bangalore	Ahmednagar	Solapur
11 <sup>th</sup> Dec*	7648	15000	19500	9550	25000	19000	40000	25000
10 <sup>th</sup> Dec*	7938	15000	16650	13300	25000	26000	40000	30000
10 <sup>th</sup> Dec #	7938	13630	11310	14554	12700	26040	-	25560

(Source: \*Agriwatch, # Agmarknet)

#### Disclaimer

The information contained in this document has been compiled by Agriwatch from sources believed to be reliable, such as NHB, Agmarknet, etc. and directly from traders in mandis. However, users of this data are requested to use the information with due caution and crosscheck with other sources. This document is not, and should not be construed as an offer to sell or buy any commodities. This document may not be reproduced, distributed or published without the express consent of SFAC



