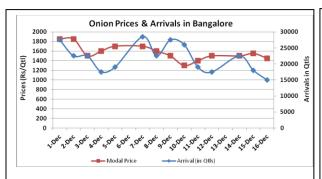
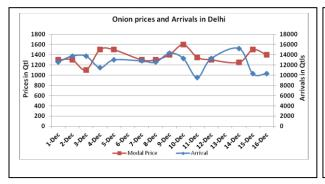
Onion Fundamentals:

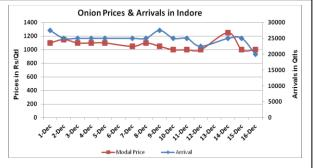
- In Delhi, onion prices are trading at Rs 1375/ quintal compared to Rs 1650/ quintal corresponding year during same time.
- Government has reduced the MEP (Minimum Export Price) to \$400/ton from \$700/ ton earlier to encourage the imports.
- In major producing regions prices have tighten by Rs 200-Rs 300/ qtl in last 2-3 days after the MEP was reduced to \$ 400/ ton.
- In Karnataka, Rabi sowing has started and targeted area is 20475 hectares. As on 14.12.2015 approximately 5975 hectares of area is sown compared to area of 8954 hectares during corresponding time last year.

Onion wholesale Prices & Arrivals in Producing & Consumption Centers









(Source: AGRIWATCH)

Note: The above graph is made on data collected by Agriwatch through private sources because Agmarknet data are not consistent and lots of gaps in reporting.

Onion Prices & Arrivals in Major Mandis as on 16.Dec.2015

Mandis	Nashik	Lasalgaon	Pimpalgaon	Niphad	Pune	Indore	Delhi	Bangalore
Price (Rs/Qtl)	600-1400	900-1300	750-1450	700-1200	1000-2000	500-1500	1200-1800	1200-1700
Arrivals (Qtl)	400	24000	18750	3000	12000	20000	10300	15000

Onion Prices & Arrivals in Major Mandis as on 15.Dec.2015

Mandis	Nashik	Lasalgaon	Pimpalgaon	Niphad	Pune	Indore	Delhi	Bangalore
Price (Rs/Qtl)	600-1400	1000-1400	800-1500	500-1250	1000-1800	500-1500	1100-2000	1300-1800
Arrivals (Qtl)	700	22000	21250	3600	15000	25000	10300	18000

(Source: AGRIWATCH)

Wholesale and Retail Prices in Major Markets:





Market Intelligence System

Daily Onion Report

17 Dec. 2015

Wholesale Prices									Retail Prices		
Prices in Rs/Quintal	16.Dec.2015#			15.Dec.2015#			Agmarknet 15 Dec.2015*			Consumer Affairs 16 Dec.	Consumer Affairs 16 Dec.
Market	Min. Price	Max. Price	Modal Price	Min. Price	Max. Price	Modal Price	Min. Price	Max. Price	Modal Price	Modal Price	Modal Price
Delhi	1200	1800	1400	1100	2000	1500	-	-	-	1063	3000
Lasalgaon	900	1300	1100	1000	1400	1200	700	1453	1100	-	-
Pimpalgaon	750	1450	1100	800	1500	1300	-	-	-	-	-
Pune	1000	2000	1500	1000	1800	1400	600	1900	1600	-	-
Mumbai	1200	1600	1400	1200	1600	1400	900	1600	1300	1250	3000
Indore	500	1500	1000	500	1500	1000	250	1375	1000	1400	1600
Bangalore	1200	1700	1450	1300	1800	1550	1000	1600	1300	2500	3000
Ahmednagar	1000	2000	1500	1000	2000	1500	-	-	-	-	-
Solapur	500	2000	1250	500	2200	1350	100	2300	1000	-	-

(Source: #Agriwatch,*Agmarknet)

Onion Arrivals in Major Markets:

Arrivals in Qtls	Ahmadabad	Pune	Mumbai	Delhi	Indore	Bangalore	Ahmednagar	Solapur
16 th Dec*	4948	12000	22500	10300	20000	15000	25000	16000
15 th Dec*	3820	15000	15000	10300	25000	18000	25000	19000
15 th Dec #	3820	10990	8760	-	6075	18080	-	20650

(Source: *Agriwatch, # Agmarknet)

Disclaime

The information contained in this document has been compiled by Agriwatch from sources believed to be reliable, such as NHB, Agmarknet, etc. and directly from traders in mandis. However, users of this data are requested to use the information with due caution and crosscheck with other sources. This document is not, and should not be construed as an offer to sell or buy any commodities. This document may not be reproduced, distributed or published without the express consent of SFAC



