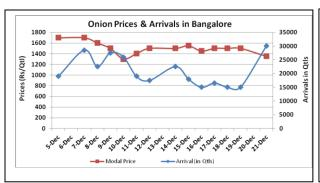
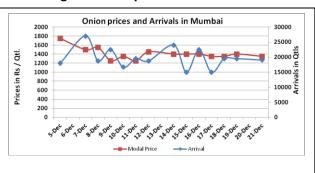
22 Dec. 2015

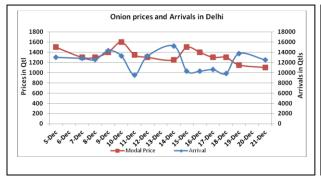
Onion Fundamentals:

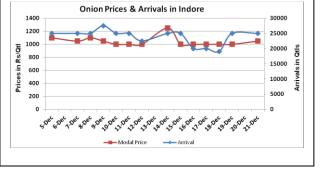
- In Delhi modal prices are trading around Rs 1250/ quintal compared to Rs 1690/ quintal during the corresponding time of previous year.
- Government has reduced the MEP (Minimum Export Price) to \$400/ton from \$700/ ton earlier to encourage the imports.
- In Bangalore, onion is arriving in market from Maharashtra and local region which are contributing approximately 70% and 30% respectively.
- In Lasalgaon, modal onion prices are trading at Rs 1120/ quintal compared to Rs 1550/ quintal two weeks back. Arrival has also increased in last two weeks.

Onion wholesale Prices & Arrivals in Producing & Consumption Centers









(Source: AGRIWATCH)

Note: The above graph is made on data collected by Agriwatch through private sources because Agmarknet data are not consistent and lots of gaps in reporting.

Onion Prices & Arrivals in Major Mandis as on 21.Dec.2015

Mandis	Nashik	Lasalgaon	Pimpalgaon	Niphad	Pune	Indore	Delhi	Bangalore
Price (Rs/Qtl)	600-1300	900-1300	900-1500	450-1150	1200-2000	500-1600	1000-1200	1200-1500
Arrivals (Qtl)	700	18000	23750	4400	18750	25000	12500	30000

Onion Prices & Arrivals in Major Mandis as on 19.Dec.2015

Mandis	Nashik	Lasalgaon	Pimpalgaon	Niphad	Pune	Indore	Delhi	Bangalore
Price (Rs/Qtl)	600-1400	Closed	Closed	Closed	Closed	500-1500	1000-1300	1200-1800
Arrivals (Qtl)	800	Closed	Closed	Closed	Closed	25000	13750	15000

(Source: AGRIWATCH)





Market Intelligence System

Daily Onion Report

22 Dec. 2015

Wholesale and Retail Prices in Major Markets:

Wholesale Prices									Retail Prices		
Prices in Rs/Quintal	21.Dec.2015#			19.Dec.2015#			Agmarknet 19 Dec.2015*			Consumer Affairs 21 Dec.	Consumer Affairs 21 Dec.
Market	Min. Price	Max. Price	Modal Price	Min. Price	Max. Price	Modal Price	Min. Price	Max. Price	Modal Price	Modal Price	Modal Price
Delhi	1000	1200	1100	1000	1300	1000	300	1500	1064	900	2800
Lasalgaon	900	1300	1100	Closed	Closed	Closed	700	1371	1100	-	-
Pimpalgaon	900	1500	1300	Closed	Closed	Closed	300	1456	951	-	-
Pune	1200	2000	1600	Closed	Closed	Closed	-	-	-	-	-
Mumbai	1100	1600	1350	1200	1600	1400	900	1600	1400	1250	2400
Indore	500	1600	1050	500	1500	1000	125	1125	750	1400	1600
Bangalore	1200	1500	1350	1200	1800	1500	1000	1600	1300	2500	3000
Ahmednagar	300	1800	1050	300	1700	1000	100	2000	1200	-	-
Solapur	500	2000	1250	500	2000	1250	100	2200	900	-	-

(Source: #Agriwatch,*Agmarknet)

Onion Arrivals in Major Markets:

Arrivals in Qtls	Ahmadabad	Pune	Mumbai	Delhi	Indore	Bangalore	Ahmednagar	Solapur
21 st Dec*	9103	18750	19050	12500	25000	30000	20000	19000
19 th Dec*	5220	Closed	19500	13750	25000	15000	35000	18000
19 th Dec #	5220	-	11900	10211	8900	23630	41460	30240

(Source: *Agriwatch, # Agmarknet)

Disclaime

The information contained in this document has been compiled by Agriwatch from sources believed to be reliable, such as NHB, Agmarknet, etc. and directly from traders in mandis. However, users of this data are requested to use the information with due caution and crosscheck with other sources. This document is not, and should not be construed as an offer to sell or buy any commodities. This document may not be reproduced, distributed or published without the express consent of SFAC



