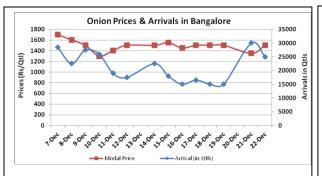
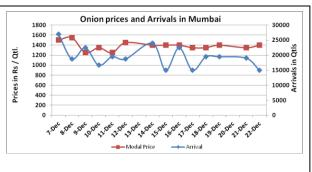
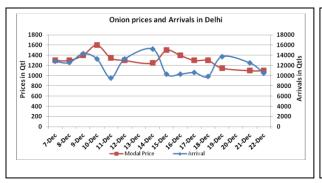
### **Onion Fundamentals:**

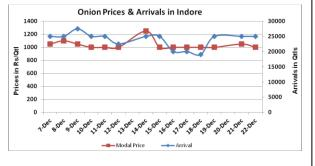
- In Delhi modal prices are trading around Rs 1250/ quintal compared to Rs 1690/ quintal during the corresponding time of previous year.
- In Bangalore, onion is arriving in market from Maharashtra and local region which are contributing approximately 70% and 30% respectively.
- In Lasalgaon, modal onion prices are trading at Rs 1120/ quintal compared to Rs 1550/ quintal two weeks back. Arrival has also increased in last two weeks.
- Kharif crop area in M.P is higher this year. Approximately 25000 hectares of area was sown in kharif season
- Across the country prices of onion are trading at lower end because of higher and continuous arrival of kharif crop. Though government has reduced the MEP to \$400/ton from \$700/ ton but still prices couldn't find support.

## Onion wholesale Prices & Arrivals in Producing & Consumption Centers









(Source: AGRIWATCH)

Note: The above graph is made on data collected by Agriwatch through private sources because Agmarknet data are not consistent and lots of gaps in reporting.

### Onion Prices & Arrivals in Major Mandis as on 22.Dec.2015

Mandis	Nashik	Lasalgaon	Pimpalgaon	Niphad	Pune	Indore	Delhi	Bangalore
Price (Rs/Qtl)	600-1500	900-1350	1000-1450	600-1200	800-1800	500-1500	1000-1200	1000-2000
Arrivals (Qtl)	1500	20000	22500	5000	26250	25000	10500	25000

### Onion Prices & Arrivals in Major Mandis as on 21.Dec.2015

Mandis	Nashik	Lasalgaon	Pimpalgaon	Niphad	Pune	Indore	Delhi	Bangalore
Price (Rs/Qtl)	600-1300	900-1300	900-1500	450-1150	1200-2000	500-1600	1000-1200	1200-1500
Arrivals (Qtl)	700	18000	23750	4400	18750	25000	12500	30000

(Source: AGRIWATCH)





# **Market Intelligence System**

# **Daily Onion Report**

23 Dec. 2015

## Wholesale and Retail Prices in Major Markets:

Wholesale Prices										Retail Prices	
Prices in Rs/Quintal	22.Dec.2015#			21.Dec.2015#			Agmarknet 21 Dec.2015*			Consumer Affairs 22 Dec.	Consumer Affairs 22 Dec.
Market	Min. Price	Max. Price	Modal Price	Min. Price	Max. Price	Modal Price	Min. Price	Max. Price	Modal Price	Modal Price	Modal Price
Delhi	1000	1200	1100	1000	1200	1100	300	1500	1067	1000	2800
Lasalgaon	900	1350	1125	900	1300	1100	700	1376	1060	-	-
Pimpalgaon	1000	1450	1300	900	1500	1300	300	1491	901	-	-
Pune	800	1800	1300	1200	2000	1600	600	1700	1500	-	-
Mumbai	1200	1600	1400	1100	1600	1350	950	1700	1500	1325	2400
Indore	500	1500	1000	500	1600	1050	-	-	-	1400	1600
Bangalore	1000	2000	1500	1200	1500	1350	1000	1600	1300	2500	3000
Ahmednagar	300	1800	1050	300	1800	1050	-	-	-	-	-
Solapur	500	1700	1100	500	2000	1250	100	2200	1000	-	-

(Source: #Agriwatch,\*Agmarknet)

#### **Onion Arrivals in Major Markets:**

Arrivals in Qtls	Ahmadabad	Pune	Mumbai	Delhi	Indore	Bangalore	Ahmednagar	Solapur
22 <sup>nd</sup> Dec*	7039	26250	15000	10500	25000	25000	20000	16000
21 <sup>st</sup> Dec*	9103	18750	19050	12500	25000	30000	20000	19000
21 <sup>st</sup> Dec #	9103	11800	13650	3871	-	28140	-	19880

(Source: \*Agriwatch, # Agmarknet)

#### Disclaime

The information contained in this document has been compiled by Agriwatch from sources believed to be reliable, such as NHB, Agmarknet, etc. and directly from traders in mandis. However, users of this data are requested to use the information with due caution and crosscheck with other sources. This document is not, and should not be construed as an offer to sell or buy any commodities. This document may not be reproduced, distributed or published without the express consent of SFAC



