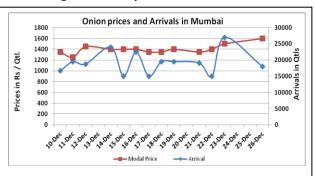
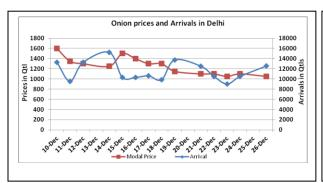
Onion Fundamentals:

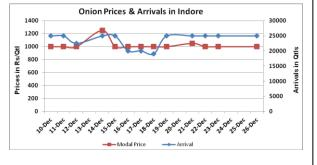
- In Delhi modal prices are trading around Rs 1120/ quintal compared to Rs 1680/ quintal corresponding year during same time.
- In Lasalgaon, modal onion prices are trading at Rs 1140/ quintal compared to Rs 1580/ quintal three
 weeks back.
- In Karnataka, Rabi sowing has started and targeted area is 20475 hectares. As on 21.11.2015 approximately 7545 hectares of area is sown compared to last year area of 10466 hectares during same time.
- Across the country prices of onion are trading at lower end because of higher and continuous arrival of kharif crop. Though government has reduced the MEP to \$400/ton from \$700/ ton but still prices couldn't find support.

Onion wholesale Prices & Arrivals in Producing & Consumption Centers









(Source: AGRIWATCH)

Note: The above graph is made on data collected by Agriwatch through private sources because Agmarknet data are not consistent and lots of gaps in reporting.

Onion Prices & Arrivals in Major Mandis as on 26.Dec.2015

Mandis	Nashik	Lasalgaon	Pimpalgaon	Niphad	Pune	Indore	Delhi	Bangalore
Price (Rs/Qtl)	NR	Closed	Closed	Closed	Closed	500-1500	800-1200	1000-2000
Arrivals (Qtl)	NR	Closed	Closed	Closed	Closed	25000	12550	20000

Onion Prices & Arrivals in Major Mandis as on 24.Dec.2015

Mandis	Nashik	Lasalgaon	Pimpalgaon	Niphad	Pune	Indore	Delhi	Bangalore
Price (Rs/Qtl)	NR	Closed	1050-1450	500-1200	1200-2000	Closed	1000-1200	1000-2000
Arrivals (Qtl)	NR	Closed	16250	3000	9000	Closed	10500	21000

(Source: AGRIWATCH)





Market Intelligence System

Wholesale and Retail Prices in Major Markets:

Wholesale Prices										Retail Prices	
Prices in Rs/Quintal	26.Dec.2015#			24.Dec.2015#			Agmarknet 24 Dec.2015*			Consumer Affairs 24 Dec.	Consumer Affairs 24 Dec.
Market	Min. Price	Max. Price	Modal Price	Min. Price	Max. Price	Modal Price	Min. Price	Max. Price	Modal Price	Modal Price	Modal Price
Delhi	800	1200	1050	1000	1200	1100	-	-	-	1150	2800
Lasalgaon	Closed	Closed	Closed	Closed	Closed	Closed	-	-	-		
Pimpalgaon	Closed	Closed	Closed	1050	1450	1350	400	1483	951	-	-
Pune	Closed	Closed	Closed	1200	2000	1600	-	-	-	-	-
Mumbai	1400	1800	1600	Closed	Closed	Closed	-	-	-	NR	2600
Indore	500	1500	1000	Closed	Closed	Closed	-	-	-	NR	NR
Bangalore	1000	2000	1500	1000	2000	1500	-	-	-	NR	NR
Ahmednagar	500	2000	1250	Closed	Closed	Closed	-	-	-	-	-
Solapur	600	2200	1400	Closed	Closed	Closed	-	-	-	-	-

(Source: #Agriwatch,*Agmarknet)

Onion Arrivals in Major Markets:

Arrivals in Qtls	Ahmadabad	Pune	Mumbai	Delhi	Indore	Bangalore	Ahmednagar	Solapur
26 th Dec*	3830	Closed	18000	12550	25000	20000	15000	12000
24 th Dec*	5031	9000	Closed	10500	Closed	21000	Closed	Closed
24 th Dec #	5031	-	-	-	-	-	-	-

(Source: *Agriwatch, # Agmarknet)

Disclaimer

The information contained in this document has been compiled by Agriwatch from sources believed to be reliable, such as NHB, Agmarknet, etc. and directly from traders in mandis. However, users of this data are requested to use the information with due caution and crosscheck with other sources. This document is not, and should not be construed as an offer to sell or buy any commodities. This document may not be reproduced, distributed or published without the express consent of SFAC



