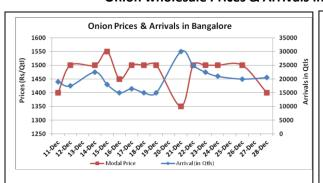
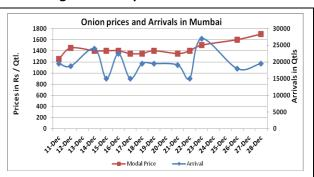
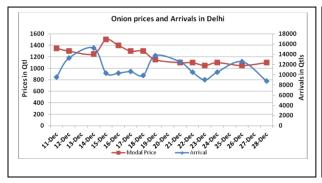
Onion Fundamentals:

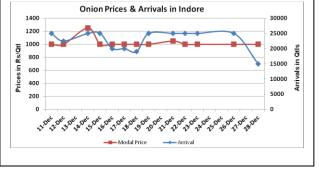
- In Delhi modal prices are trading around Rs 1120/ quintal compared to Rs 1680/ quintal corresponding year during same time.
- In Maharashtra, traders are expecting higher yield and higher area in rabi season due to favorable weather conditions in region where water is available.
- Across the country prices of onion are trading at lower end because of higher and continuous arrival of kharif crop. Though government has completely removed the MEP but still prices couldn't find support.
- In M.P, kharif area is comparatively higher than last corresponding year which is approximately 25000 hectares.

Onion wholesale Prices & Arrivals in Producing & Consumption Centers









(Source: AGRIWATCH)

Note: The above graph is made on data collected by Agriwatch through private sources because Agmarknet data are not consistent and lots of gaps in reporting.

Onion Prices & Arrivals in Major Mandis as on 28.Dec.2015

Mandis	Nashik	Lasalgaon	Pimpalgaon	Niphad	Pune	Indore	Delhi	Bangalore
Price (Rs/Qtl)	600-1400	1000-1300	1300-1500	600-1400	1500-2300	500-1500	1000-1200	1000-1800
Arrivals (Qtl)	500	26000	16250	3000	9000	15000	8750	20500

Onion Prices & Arrivals in Major Mandis as on 26.Dec.2015

Mandis	Nashik	Lasalgaon	Pimpalgaon	Niphad	Pune	Indore	Delhi	Bangalore
Price (Rs/Qtl)	NR	Closed	Closed	Closed	Closed	500-1500	800-1200	1000-2000
Arrivals (Qtl)	NR	Closed	Closed	Closed	Closed	25000	12550	20000

(Source: AGRIWATCH)





Market Intelligence System

Daily Onion Report

29 Dec. 2015

Wholesale and Retail Prices in Major Markets:

Wholesale Prices									Retail Prices		
Prices in Rs/Quintal	28.Dec.2015#			26.Dec.2015#			Agmarknet 26 Dec.2015*			Consumer Affairs 28 Dec.	Consumer Affairs 28 Dec.
Market	Min. Price	Max. Price	Modal Price	Min. Price	Max. Price	Modal Price	Min. Price	Max. Price	Modal Price	Modal Price	Modal Price
Delhi	1000	1200	1100	800	1200	1050	1000	1500	1300	1275	2800
Lasalgaon	1000	1300	1150	Closed	Closed	Closed	-	-	-	-	-
Pimpalgaon	1300	1500	1400	Closed	Closed	Closed	-	-	-	-	-
Pune	1500	2300	1900	Closed	Closed	Closed	-	-	-	-	-
Mumbai	1600	1800	1700	1400	1800	1600	-	-	-	1325	2600
Indore	500	1500	1000	500	1500	1000	-	-	-	1600	1800
Bangalore	1000	1800	1400	1000	2000	1500	1000	1600	1300	NR	NR
Ahmednagar	500	2200	1350	500	2000	1250	-	-	-	-	-
Solapur	500	2400	1450	600	2200	1400	125	2350	1100	-	-

(Source: #Agriwatch,*Agmarknet)

Onion Arrivals in Major Markets:

Arrivals in Qtls	Ahmadabad	Pune	Mumbai	Delhi	Indore	Bangalore	Ahmednagar	Solapur
28 th Dec*	5749	9000	19500	8750	15000	20500	15000	16000
26 th Dec*	3830	Closed	18000	12550	25000	20000	15000	12000
26 th Dec #	6101	-	-	10171	-	43390	-	13400

(Source: *Agriwatch, # Agmarknet)

Disclaime

The information contained in this document has been compiled by Agriwatch from sources believed to be reliable, such as NHB, Agmarknet, etc. and directly from traders in mandis. However, users of this data are requested to use the information with due caution and crosscheck with other sources. This document is not, and should not be construed as an offer to sell or buy any commodities. This document may not be reproduced, distributed or published without the express consent of SFAC



