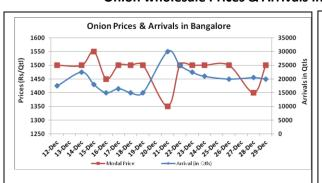
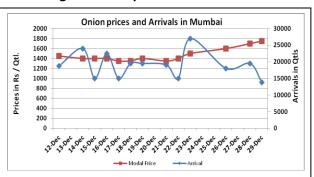
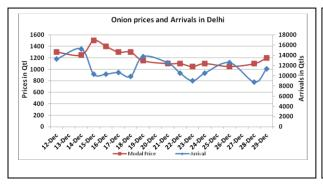
### **Onion Fundamentals:**

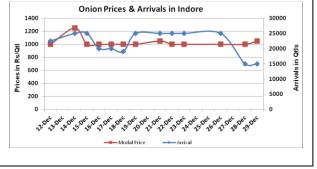
- In Delhi modal prices are trading around Rs 1100/ quintal compared to Rs 1560/ quintal corresponding year during same time.
- In Maharashtra, traders are expecting higher yield and higher area in rabi season due to favorable weather conditions in region where water is available.
- Across the country prices of onion are trading at lower end because of higher and continuous arrival of kharif crop. Though government has completely removed the MEP but still prices couldn't find support.
- In M.P, kharif area is comparatively higher than last corresponding year which is approximately 25000 hectares.

### Onion wholesale Prices & Arrivals in Producing & Consumption Centers









(Source: AGRIWATCH)

Note: The above graph is made on data collected by Agriwatch through private sources because Agmarknet data are not consistent and lots of gaps in reporting.

### Onion Prices & Arrivals in Major Mandis as on 29.Dec.2015

Mandis	Nashik	Lasalgaon	Pimpalgaon	Niphad	Pune	Indore	Delhi	Bangalore
Price (Rs/Qtl)	500-1500	1300-1600	1400-1700	550-1450	1500-2200	500-1600	1000-1500	1000-2000
Arrivals (Qtl)	1000	22000	15000	4400	18750	15000	11350	20000

### Onion Prices & Arrivals in Major Mandis as on 28.Dec.2015

Mandis	Nashik	Lasalgaon	Pimpalgaon	Niphad	Pune	Indore	Delhi	Bangalore
Price (Rs/Qtl)	600-1400	1000-1300	1300-1500	600-1400	1500-2300	500-1500	1000-1200	1000-1800
Arrivals (Qtl)	500	26000	16250	3000	9000	15000	8750	20500

(Source: AGRIWATCH)





# **Market Intelligence System**

# **Daily Onion Report**

30 Dec. 2015

### Wholesale and Retail Prices in Major Markets:

Wholesale Prices									Retail Prices		
Prices in Rs/Quintal	29.Dec.2015#			28.Dec.2015#			Agmarknet 28 Dec.2015*			Consumer Affairs 29 Dec.	Consumer Affairs 29 Dec.
Market	Min. Price	Max. Price	Modal Price	Min. Price	Max. Price	Modal Price	Min. Price	Max. Price	Modal Price	Modal Price	Modal Price
Delhi	1000	1500	1200	1000	1200	1100	-	-	-	1325	2800
Lasalgaon	1300	1600	1450	1000	1300	1150	1000	1623	1400	-	-
Pimpalgaon	1400	1700	1550	1300	1500	1400	500	1622	1301	-	-
Pune	1500	2200	1850	1500	2300	1900	-	-	-	-	-
Mumbai	1500	2000	1750	1600	1800	1700	1000	1800	1600	1400	2800
Indore	500	1600	1050	500	1500	1000	200	1500	1000	1600	1800
Bangalore	1000	2000	1500	1000	1800	1400	1000	1600	1300	NR	NR
Ahmednagar	500	2200	1350	500	2200	1350	300	2500	1400	-	-
Solapur	500	2400	1450	500	2400	1450	200	2500	1200	-	-

(Source: #Agriwatch,\*Agmarknet)

### **Onion Arrivals in Major Markets:**

Arrivals in Qtls	Ahmadabad	Pune	Mumbai	Delhi	Indore	Bangalore	Ahmednagar	Solapur
29 <sup>th</sup> Dec*	5851	18750	13800	11350	15000	20000	15000	15000
28 <sup>th</sup> Dec*	5749	9000	19500	8750	15000	20500	15000	16000
28 <sup>th</sup> Dec #	5749	-	14640	-	7575	17490	25150	14710

(Source: \*Agriwatch, # Agmarknet)

#### Disclaime

The information contained in this document has been compiled by Agriwatch from sources believed to be reliable, such as NHB, Agmarknet, etc. and directly from traders in mandis. However, users of this data are requested to use the information with due caution and crosscheck with other sources. This document is not, and should not be construed as an offer to sell or buy any commodities. This document may not be reproduced, distributed or published without the express consent of SFAC



