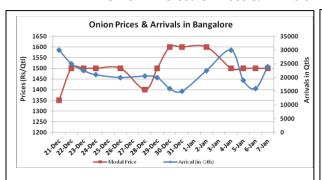
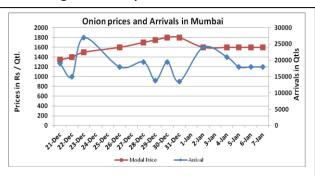
08 Jan. 2016

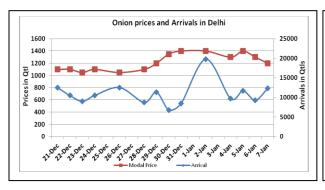
### **Onion Fundamentals:**

- In Delhi modal prices are trading around Rs 1400/ quintal compared to corresponding year Rs 1500/ quintal during same time.
- According to trade sources onion arrivals in Maharashtra is expected to increase from mid of January after "Makersakranti" festival.
- In Bangalore, onion is arriving in market from local region and Maharashtra which are contributing approximately 50% each to the total arrival.
- In Karnataka, Rabi sowing has started and targeted area is 20475 hectares. As on 04.01.2016 approximately 8795 hectares of area is sown compared to corresponding year 12269 hectares during same period.

# Onion wholesale Prices & Arrivals in Producing & Consumption Centers









(Source: AGRIWATCH)

Note: The above graph is made on data collected by Agriwatch through private sources because Agmarknet data are not consistent and lots of gaps in reporting.

### Onion Prices & Arrivals in Major Mandis as on 07. Jan. 2016

Mandis	Nashik	Lasalgaon	Pimpalgaon	Niphad	Pune	Indore	Delhi	Bangalore
Price (Rs/Qtl)	600-1400	1000-1400	1100-1350	600-1200	1200-2000	500-1500	1100-1600	1000-2000
Arrivals (Qtl)	500	25000	22000	5000	12000	20000	12300	24000

### Onion Prices & Arrivals in Major Mandis as on 06.Jan.2016

Mandis	Nashik	Lasalgaon	Pimpalgaon	Niphad	Pune	Indore	Delhi	Bangalore
Price (Rs/Qtl)	600-1300	900-1550	1000-1500	600-1200	1000-1600	500-1500	1100-1500	1000-2000
Arrivals (Qtl)	800	30000	24000	4600	18000	22500	9300	16000

(Source: AGRIWATCH)





# **Market Intelligence System**

# **Daily Onion Report**

08 Jan. 2016

## Wholesale and Retail Prices in Major Markets:

Wholesale Prices									Retail Prices		
Prices in Rs/Quintal	07.Jan.2016#			06.Jan.2016#			Agmarknet 06.Jan.2016*			Consumer Affairs 06 Jan.	Consumer Affairs 06 Jan.
Market	Min. Price	Max. Price	Modal Price	Min. Price	Max. Price	Modal Price	Min. Price	Max. Price	Modal Price	Modal Price	Modal Price
Delhi	1100	1600	1200	1100	1500	1300	500	1750	1293	1300	2900
Lasalgaon	1000	1400	1200	900	1550	1225	900	1526	1251	-	-
Pimpalgaon	1100	1350	1225	1000	1500	1250	-	-	-	-	-
Pune	1200	2000	1600	1000	1600	1300	700	1800	1600	-	-
Mumbai	1400	1800	1600	1400	1800	1600	900	1700	1400	1250	2800
Indore	500	1500	1000	500	1500	1000	200	1375	1000	1500	1700
Bangalore	1000	2000	1500	1000	2000	1500	1200	2000	1600	2400	2800
Ahmednagar	1500	1800	1650	1500	1800	1650	-	-	-	-	-
Solapur	500	1600	1050	500	1600	1050	100	2325	1000	-	-

(Source: #Agriwatch,\*Agmarknet)

### **Onion Arrivals in Major Markets:**

Arrivals in Qtls	Ahmadabad	Pune	Mumbai	Delhi	Indore	Bangalore	Ahmednagar	Solapur
07 <sup>th</sup> Jan*	8896	12000	18000	12300	20000	24000	30000	17000
06 <sup>th</sup> Jan*	8573	18000	18000	9300	22500	16000	30000	17000
06 <sup>th</sup> Jan#	8861	13450	15650	10523	10715	17500	-	27310

(Source: \*Agriwatch, # Agmarknet)

#### Disclaime

The information contained in this document has been compiled by Agriwatch from sources believed to be reliable, such as NHB, Agmarknet, etc. and directly from traders in mandis. However, users of this data are requested to use the information with due caution and crosscheck with other sources. This document is not, and should not be construed as an offer to sell or buy any commodities. This document may not be reproduced, distributed or published without the express consent of SFAC



