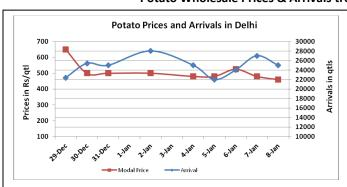
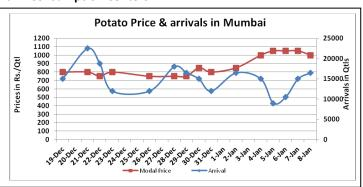
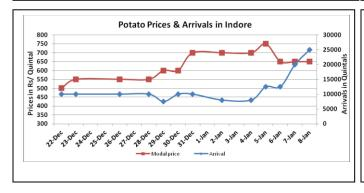
Potato Fundamentals:

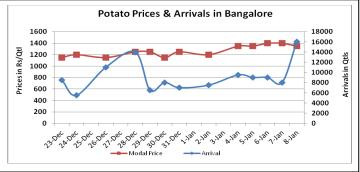
- All India Rabi production for 2016 is expected to be 5%-10% lesser than last year .Last year total rabi production was approximately 43.6 million tons.
- In Mumbai, fresh crop is arriving in market from Pune and Punjab. Fresh crop from Pune is trading near Rs 1000/ quintal which is higher than price of Punjab crop.
- In Delhi, modal Prices are trading at Rs 514/ quintal compared to Corresponding year's Rs 674/ quintal during same period.
- In M.P, rabi sowing is similar to previous year which is 1.11 lakh hectares. Fresh crop is arriving in market from local region. In M.P, approximately 80% of the crop grown is of processing variety.

Potato Wholesale Prices & Arrivals trend in Consumption Centers









(Source: AGRIWATCH)

Note: The above graph is made on data collected by Agriwatch through private sources because Agmarknet data are not consistent and lots of gaps in reporting.

Potato Prices & Arrivals in major Mandis as on 08.Jan.2016

Mandis	Khandauli	Farrukhabad	Kanpur	Indore	Bangalore	Tarkeshwar (W.B)	Burdwan (W.B)
Price (Rs./Qtl)	500-525	300-350	300-500	300-1000	1300-1400	805	705
Arrivals (Qtl)	10800	15000	42000	25000	16000	-	-

Potato Prices & Arrivals in major Mandis as on 07.Jan.2016

Mandis	Khandauli	Farrukhabad	Kanpur	Indore	Bangalore	Tarkeshwar(W.B)	Burdwan (W.B
Price (Rs./Qtl)	500-525	350-400	300-500	300-1000	1300-1500	840	740
Arrivals (Qtl)	12600	37500	40500	20000	8000	-	-

(Source: Agriwatch)





Market Intelligence System

Daily Potato Report

09 Jan. 2016

Potato Prices in major markets - Wholesale vs. Retail as 08 Jan 2016

POTATO-Wholesale and Retail Prices						
Centre	Wholesale Prices (Rs./Qtl)	Retail Prices (Rs./Qtl) 08.Jan.2016				
Centre	08.Jan.2016					
DELHI	450	1300				
LUCKNOW	800	1000				
AHMEDABAD	1200	1400				
BHOPAL	1000	1200				
MUMBAI	1000	1900				
JAIPUR	200	800				
BHUBANESHWAR	880	1200				
KOLKATA	850	1100				
HYDERABAD	1800	2000				
BENGALURU	NR	NR				
TRIVANDRUM	2700	2900				
CHENNAI	800	1500				

(Source: Consumer Affairs)

Disclaimer

The information contained in this document has been compiled by Agriwatch from sources believed to be reliable, such as NHB, Agmarknet, etc. and directly from traders in mandis. However, users of this data are requested to use the information with due caution and crosscheck with other sources. This document is not, and should not be construed as an offer to sell or buy any commodities. This document may not be reproduced, distributed or published without the express consent of SFAC



