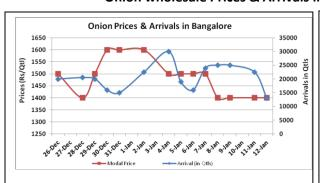
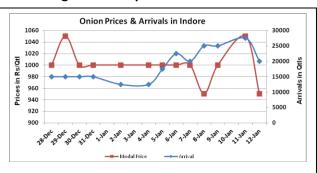
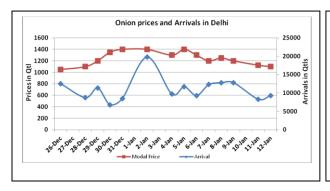
Onion Fundamentals:

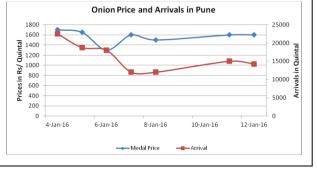
- In Bangalore, prices are trading near Rs 1430/ quintal compared to corresponding year's Rs 1640/ quintal during same period.
- In Delhi modal prices are trading around Rs 1270/ quintal compared to corresponding year Rs 1500/ quintal during same time.
- In Maharashtra, arrivals are higher compared to corresponding year's arrival during same period. Thus, prices are trading on lower side.
- In Bangalore, onion is arriving in market from local region and Maharashtra which are contributing approximately 50% each to the total arrival.

Onion wholesale Prices & Arrivals in Producing & Consumption Centers









(Source: AGRIWATCH)

Note: The above graph is made on data collected by Agriwatch through private sources because Agmarknet data are not consistent and lots of gaps in reporting.

Onion Prices & Arrivals in Major Mandis as on 12. Jan. 2016

Mandis	Nashik	Lasalgaon	Pimpalgaon	Niphad	Pune	Indore	Delhi	Bangalore
Price (Rs/Qtl)	600-1300	800-1300	1000-1200	400-1100	1500-1700	500-1400	1000-1300	1000-1800
Arrivals (Qtl)	800	26000	12000	5500	14250	20000	9300	13000

Onion Prices & Arrivals in Major Mandis as on 11.Jan.2016

Mandis	Nashik	Lasalgaon	Pimpalgaon	Niphad	Pune	Indore	Delhi	Bangalore
Price (Rs/Qtl)	600-1400	800-1100	800-1250	400-1200	1400-1800	700-1400	1000-1400	1000-1800
Arrivals (Qtl)	700	22000	22000	6000	15000	27500	8300	22500

(Source: AGRIWATCH)





Market Intelligence System

Daily Onion Report

13 Jan. 2016

Wholesale and Retail Prices in Major Markets:

Wholesale Prices										Retail Prices	
Prices in Rs/Quintal	12.Jan.2016#			11.Jan.2016#			Agmarknet 11.Jan.2016*			Consumer Affairs 12 Jan.	Consumer Affairs 12 Jan.
Market	Min. Price	Max. Price	Modal Price	Min. Price	Max. Price	Modal Price	Min. Price	Max. Price	Modal Price	Modal Price	Modal Price
Delhi	1000	1300	1100	1000	1400	1125	375	1600	1130	1125	2800
Lasalgaon	800	1300	1050	800	1100	1000	600	1240	1130	-	-
Pimpalgaon	1000	1200	1100	800	1100	950	-	-	-	-	-
Pune	1500	1700	1600	1400	1800	1600	500	1700	1500	-	-
Mumbai	Closed	Closed	Closed	1100	1500	1300	600	1200	1000	900	2800
Indore	500	1400	950	700	1400	1050	200	1250	875	1500	1700
Bangalore	1000	1800	1400	1000	1800	1400	1000	1600	1300	2400	2800
Ahmednagar	1200	1600	1400	1200	1600	1400	-	-	-	-	-
Solapur	500	1600	1050	500	1800	1150	100	2225	1000	-	-

(Source: #Agriwatch,*Agmarknet)

Onion Arrivals in Major Markets:

Arrivals in Qtls	Ahmadabad	Pune	Mumbai	Delhi	Indore	Bangalore	Ahmednagar	Solapur
12 th Jan*	6182	14250	Closed	9300	20000	13000	25000	20000
11 th Jan*	7330	15000	30000	8300	27500	22500	30000	18000
11 th Jan#	12105	10190	23510	7210	11150	49840	-	25240

(Source: *Agriwatch, # Agmarknet)

Disclaime

The information contained in this document has been compiled by Agriwatch from sources believed to be reliable, such as NHB, Agmarknet, etc. and directly from traders in mandis. However, users of this data are requested to use the information with due caution and crosscheck with other sources. This document is not, and should not be construed as an offer to sell or buy any commodities. This document may not be reproduced, distributed or published without the express consent of SFAC



