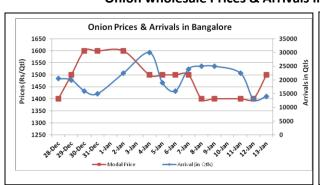
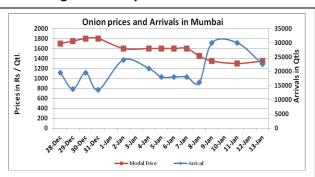
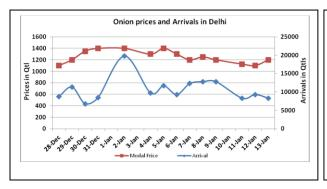
Onion Fundamentals:

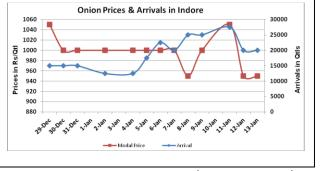
- In Bangalore, prices are trading near Rs 1430/ quintal compared to corresponding year's Rs 1640/ quintal during same period.
- In Delhi modal prices are trading around Rs 1270/ quintal compared to corresponding year Rs 1500/ quintal during same time.
- In Maharashtra, according to trade sources Rabi yield is expected to be higher this year because of favorable weather conditions in regions where water is available.
- In Bangalore, onion is arriving in market from local region and Maharashtra which are contributing approximately 50% each to the total arrival.

Onion wholesale Prices & Arrivals in Producing & Consumption Centers









(Source: AGRIWATCH)

Note: The above graph is made on data collected by Agriwatch through private sources because Agmarknet data are not consistent and lots of gaps in reporting.

Onion Prices & Arrivals in Major Mandis as on 13. Jan. 2016

Mandis	Nashik	Lasalgaon	Pimpalgaon	Niphad	Pune	Indore	Delhi	Bangalore
Price (Rs/Qtl)	600-1200	700-1000	500-1200	400-1050	1600-1800	500-1400	1000-1400	1000-2000
Arrivals (Qtl)	600	26000	20000	5000	13500	20000	8300	14000

Onion Prices & Arrivals in Major Mandis as on 12.Jan.2016

Mandis	Nashik	Lasalgaon	Pimpalgaon	Niphad	Pune	Indore	Delhi	Bangalore
Price (Rs/Qtl)	600-1300	800-1300	1000-1200	400-1100	1500-1700	500-1400	1000-1300	1000-1800
Arrivals (Qtl)	800	26000	12000	5500	14250	20000	9300	13000

(Source: AGRIWATCH)





Market Intelligence System

Daily Onion Report

14 Jan. 2016

Wholesale and Retail Prices in Major Markets:

Wholesale Prices										Retail Prices	
Prices in Rs/Quintal	13.Jan.2016#			12.Jan.2016#			Agmarknet 12.Jan.2016*			Consumer Affairs 13 Jan.	Consumer Affairs 13 Jan.
Market	Min. Price	Max. Price	Modal Price	Min. Price	Max. Price	Modal Price	Min. Price	Max. Price	Modal Price	Modal Price	Modal Price
Delhi	1000	1400	1200	1000	1300	1100	375	1550	1123	1100	2800
Lasalgaon	700	1000	850	800	1300	1050	600	1325	1050	-	-
Pimpalgaon	500	1200	850	1000	1200	1100	-	-	-	-	-
Pune	1600	1800	1700	1500	1700	1600	500	1600	1400	-	-
Mumbai	1200	1500	1350	Closed	Closed	Closed	550	1100	950	825	3000
Indore	500	1400	950	500	1400	950	200	1250	750	1500	1700
Bangalore	1000	2000	1500	1000	1800	1400	1000	1600	1300	2400	2800
Ahmednagar	1200	1600	1400	1200	1600	1400	-	-	-	-	-
Solapur	Closed	Closed	Closed	500	1600	1050	100	2275	1000	-	-

(Source: #Agriwatch,*Agmarknet)

Onion Arrivals in Major Markets:

Officit Arrivals in Major Markets.									
Arrivals in Qtls	Ahmadabad	Pune	Mumbai	Delhi	Indore	Bangalore	Ahmednagar	Solapur	
13 th Jan*	6120	13500	22500	8300	2000	14000	25000	Closed	
12 th Jan*	6182	14250	Closed	9300	20000	13000	25000	20000	
12 th Jan#	6128	11850	1920	10198	10150	13790	-	20110	

(Source: *Agriwatch, # Agmarknet)

Disclaime

The information contained in this document has been compiled by Agriwatch from sources believed to be reliable, such as NHB, Agmarknet, etc. and directly from traders in mandis. However, users of this data are requested to use the information with due caution and crosscheck with other sources. This document is not, and should not be construed as an offer to sell or buy any commodities. This document may not be reproduced, distributed or published without the express consent of SFAC



