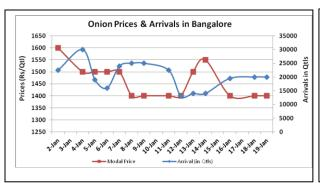
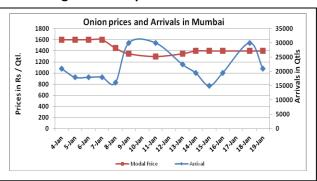
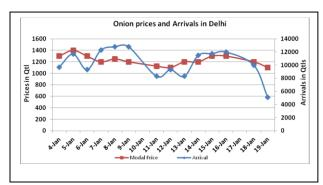
Onion Fundamentals:

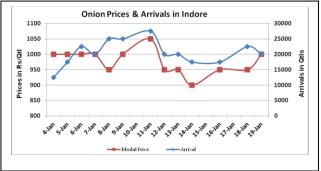
- In Delhi, lower arrivals reported on Tuesday because of lower supply from M.P, Rajasthan and Gujarat amid unfavorable weather conditions.
- In Delhi modal prices are trading around Rs 1240/ quintal compared to corresponding year Rs 1430/ quintal during same time.
- In Bangalore, prices are trading near Rs 1430/ quintal compared to corresponding year's Rs 1640/ quintal during same period. Arrivals are arriving in market from local region and Maharashtra which are contributing approximately 40% and 60% to the total arrival.
- In Lasalgaon, modal prices are trading near Rs 1000/ quintal compared to corresponding week's Rs 1200/ quintal.

Onion wholesale Prices & Arrivals in Producing & Consumption Centers









(Source: AGRIWATCH)

Note: The above graph is made on data collected by Agriwatch through private sources because Agmarknet data are not consistent and lots of gaps in reporting.

Onion Prices & Arrivals in Major Mandis as on 19. Jan. 2016

Mandis	Nashik	Lasalgaon	Pimpalgaon	Niphad	Pune	Indore	Delhi	Bangalore
Price (Rs/Qtl)	600-1200	900-1300	700-1400	400-1120	1300-1900	500-1500	1000-1300	1000-1800
Arrivals (Qtl)	600	23000	15000	5000	18750	20000	5100	20000

Onion Prices & Arrivals in Major Mandis as on 18.Jan.2016

Mand	is	Nashik	Lasalgaon	Pimpalgaon	Niphad	Pune	Indore	Delhi	Bangalore
Price (Rs,	(QtI)	600-1400	800-1200	800-1400	400-1150	1400-1800	500-1400	1000-1400	1000-1800
Arrivals	Qtl)	700	18000	7000	5000	3000	22500	10000	20000

(Source: AGRIWATCH)





Market Intelligence System

Wholesale and Retail Prices in Major Markets:

Wholesale Prices										Retail Prices	
Prices in Rs/Quintal	19.Jan.2016#			18.Jan.2016#			Agmarknet 18.Jan.2016*			Consumer Affairs 19 Jan.	Consumer Affairs 19 Jan.
Market	Min. Price	Max. Price	Modal Price	Min. Price	Max. Price	Modal Price	Min. Price	Max. Price	Modal Price	Modal Price	Modal Price
Delhi	1000	1300	1100	1000	1400	1200	400	1500	950	1100	2800
Lasalgaon	900	1300	1100	800	1200	1000	800	1426	1100	-	-
Pimpalgaon	700	1400	1050	800	1400	1100	-	-	-	-	-
Pune	1300	1900	1600	1400	1800	1600	700	1800	1500	-	-
Mumbai	1200	1600	1400	1200	1600	1400	450	1300	875	875	2200
Indore	500	1500	1000	500	1400	950	-	-	-	1500	1700
Bangalore	1000	1800	1400	1000	1800	1400	1000	1500	1250	2400	2800
Ahmednagar	1300	1700	1500	1300	1700	1500	-	-	-	-	-
Solapur	500	1800	1150	500	1800	1150	100	2300	1000	-	-

(Source: #Agriwatch,*Agmarknet)

Onion Arrivals in Major Markets:

Arrivals in Qtls	Ahmadabad	Pune	Mumbai	Delhi	Indore	Bangalore	Ahmednagar	Solapur
19 th Jan*	8680	18750	21000	5100	20000	20000	25000	22500
18 th Jan*	8190	3000	30000	10000	22500	20000	25000	22500
18 th Jan#	8681	12760	19000	6280	-	20090	-	18720

(Source: *Agriwatch, # Agmarknet)

Disclaimer

The information contained in this document has been compiled by Agriwatch from sources believed to be reliable, such as NHB, Agmarknet, etc. and directly from traders in mandis. However, users of this data are requested to use the information with due caution and crosscheck with other sources. This document is not, and should not be construed as an offer to sell or buy any commodities. This document may not be reproduced, distributed or published without the express consent of SFAC



