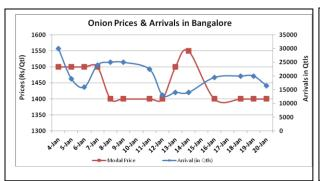
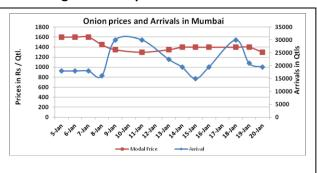
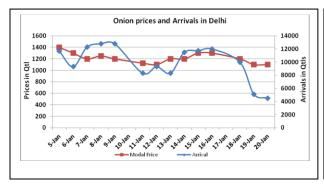
Onion Fundamentals:

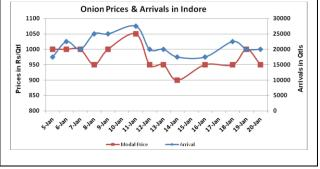
- In Delhi, lower arrivals reported from last two because of lower supply from M.P, Rajasthan and Gujarat amid unfavorable weather conditions.
- In M.P, onion is arriving in market from local region and prices are trading in the range of Rs 500-Rs 1400/ quintal.
- In Bangalore, prices are trading near Rs 1430/ quintal compared to corresponding year's Rs 1640/ quintal during same period. Arrivals are arriving in market from local region and Maharashtra which are contributing approximately 40% and 60% to the total arrival.
- In Lasalgaon, modal prices are trading near Rs 1000/ quintal compared to corresponding week's Rs 1200/ quintal.

Onion wholesale Prices & Arrivals in Producing & Consumption Centers









(Source: AGRIWATCH)

Note: The above graph is made on data collected by Agriwatch through private sources because Agmarknet data are not consistent and lots of gaps in reporting.

Onion Prices & Arrivals in Major Mandis as on 20. Jan. 2016

Mandis	Nashik	Lasalgaon	Pimpalgaon	Niphad	Pune	Indore	Delhi	Bangalore
Price (Rs/Qtl)	600-1300	900-1300	750-1370	400-1140	1600-1800	500-1400	1000-1250	1000-1800
Arrivals (Qtl)	800	23000	14000	5000	12750	20000	4500	16500

Onion Prices & Arrivals in Major Mandis as on 19.Jan.2016

Mandis	Nashik	Lasalgaon	Pimpalgaon	Niphad	Pune	Indore	Delhi	Bangalore
Price (Rs/Qtl)	600-1200	900-1300	700-1400	400-1120	1300-1900	500-1500	1000-1300	1000-1800
Arrivals (Qtl)	600	23000	15000	5000	18750	20000	5100	20000

(Source: AGRIWATCH)





Market Intelligence System

Wholesale and Retail Prices in Major Markets:

Wholesale Prices									Retail Prices		
Prices in Rs/Quintal	20.Jan.2016#			19.Jan.2016#			Agmarknet 19.Jan.2016*			Consumer Affairs 20 Jan.	Consumer Affairs 20 Jan.
Market	Min. Price	Max. Price	Modal Price	Min. Price	Max. Price	Modal Price	Min. Price	Max. Price	Modal Price	Modal Price	Modal Price
Delhi	1000	1250	1100	1000	1300	1100	-	-	-	1125	2800
Lasalgaon	900	1300	1100	900	1300	1100	600	1412	1100	-	-
Pimpalgaon	750	1370	1060	700	1400	1050	-	-	-	-	-
Pune	1600	1800	1700	1300	1900	1600	600	1800	15510	-	-
Mumbai	1200	1400	1300	1200	1600	1400	550	1400	975	975	2200
Indore	500	1400	950	500	1500	1000	-	-	-	1500	1700
Bangalore	1000	1800	1400	1000	1800	1400	1000	1500	1250	2400	2800
Ahmednagar	1300	1700	1500	1300	1700	1500	-	-	-	-	-
Solapur	500	1750	1125	500	1800	1150	100	2350	16930	-	-

(Source: #Agriwatch,*Agmarknet)

Onion Arrivals in Major Markets:

Arrivals in Qtls	Ahmadabad	Pune	Mumbai	Delhi	Indore	Bangalore	Ahmednagar	Solapur
20 th Jan*	11165	12750	19500	4500	20000	16500	25000	22500
19 th Jan*	8680	18750	21000	5100	20000	20000	25000	22500
19 th Jan#	5905	15510	11270	-	-	19290	-	16930

(Source: *Agriwatch, # Agmarknet)

Disclaimer

The information contained in this document has been compiled by Agriwatch from sources believed to be reliable, such as NHB, Agmarknet, etc. and directly from traders in mandis. However, users of this data are requested to use the information with due caution and crosscheck with other sources. This document is not, and should not be construed as an offer to sell or buy any commodities. This document may not be reproduced, distributed or published without the express consent of SFAC



