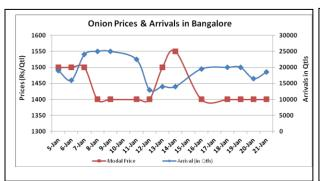
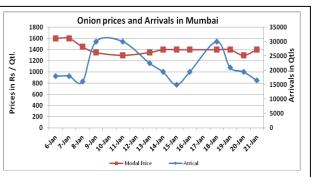
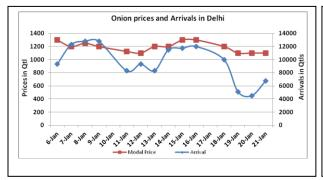
### **Onion Fundamentals:**

- In Delhi, lower arrivals reported due to lower supply from M.P, Rajasthan and Gujarat amid unfavorable weather conditions which interrupted the supply.
- In Haryana, so far approximately 13217 hectares of area is sown compared to corresponding year's 18058 hectares during same period.
- In Delhi modal prices are trading around Rs 1240/ quintal compared to corresponding year Rs 1430/ quintal during same time.
- In Bangalore, onion is arriving in market from local region and Maharashtra which are contributing approximately 40% and 60% to the total arrival.
- In Lasalgaon, modal prices are trading near Rs 1000/ quintal compared to corresponding week's Rs 1200/ quintal.

## Onion wholesale Prices & Arrivals in Producing & Consumption Centers









(Source: AGRIWATCH)

Note: The above graph is made on data collected by Agriwatch through private sources because Agmarknet data are not consistent and lots of gaps in reporting.

## Onion Prices & Arrivals in Major Mandis as on 21. Jan. 2016

Mandis	Nashik	Lasalgaon	Pimpalgaon	Niphad	Pune	Indore	Delhi	Bangalore
Price (Rs/Qtl)	600-1300	900-1300	750-1360	300-1070	1300-1800	300-1400	800-1300	1000-1800
Arrivals (Qtl)	800	20500	15000	5000	12750	25000	6750	18500

#### Onion Prices & Arrivals in Major Mandis as on 20.Jan.2016

- 011101111	Official Fraces & Arrivals in Major Manais as on Essantesto										
Mandis	Nashik	Lasalgaon	Pimpalgaon	Niphad	Pune Indore		Delhi	Bangalore			
Price (Rs/Qtl)	600-1300	900-1300	750-1370	400-1140	1600-1800	500-1400	1000-1250	1000-1800			
Arrivals (Qtl)	800	23000	14000	5000	12750	20000	4500	16500			

(Source: AGRIWATCH)





# **Market Intelligence System**

Wholesale and Retail Prices in Major Markets:

Wholesale Prices									Retail Prices		
Prices in Rs/Quintal	21.Jan.2016#			20.Jan.2016#			Agmarknet 20.Jan.2016*			Consumer Affairs 21 Jan.	Consumer Affairs 21 Jan.
Market	Min. Price	Max. Price	Modal Price	Min. Price	Max. Price	Modal Price	Min. Price	Max. Price	Modal Price	Modal Price	Modal Price
Delhi	800	1300	1100	1000	1250	1100	-	-	-	1150	2800
Lasalgaon	900	1300	1100	900	1300	1100	-	-	-	-	-
Pimpalgaon	750	1360	1055	750	1370	1060	-	-	-	-	-
Pune	1300	1800	1550	1600	1800	1700	700	1700	1500	-	-
Mumbai	1200	1600	1400	1200	1400	1300	600	1500	1050	1050	2400
Indore	300	1400	850	500	1400	950	-	-	-	1500	1700
Bangalore	1000	1800	1400	1000	1800	1400	1000	1600	1300	2400	2800
Ahmednagar	1300	1700	1500	1300	1700	1500	-	-	-	-	-
Solapur	500	1800	1150	500	1750	1125	100	2250	1175	-	-

(Source: #Agriwatch,\*Agmarknet)

## **Onion Arrivals in Major Markets:**

Arrivals in Qtls	Ahmadabad	Pune	Mumbai	Delhi	Indore	Bangalore	Ahmednagar	Solapur
21 <sup>st</sup> Jan*	11156	12750	16500	6750	25000	18500	20000	28500
20 <sup>th</sup> Jan*	11165	12750	19500	4500	20000	16500	25000	22500
20 <sup>th</sup> Jan#	11165	11780	12650	-	-	17610	-	18930

(Source: \*Agriwatch, # Agmarknet)

#### Disclaime

The information contained in this document has been compiled by Agriwatch from sources believed to be reliable, such as NHB, Agmarknet, etc. and directly from traders in mandis. However, users of this data are requested to use the information with due caution and crosscheck with other sources. This document is not, and should not be construed as an offer to sell or buy any commodities. This document may not be reproduced, distributed or published without the express consent of SFAC



