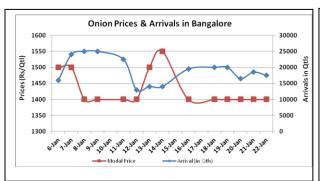
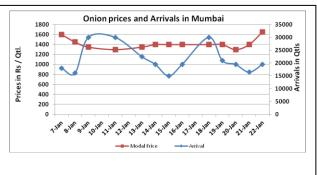
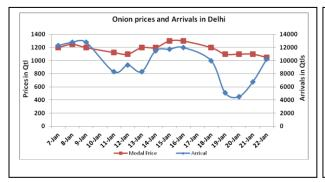
Onion Fundamentals:

- In Delhi, lower arrivals reported due to lower supply from M.P, Rajasthan and Gujarat amid unfavorable weather conditions which interrupted the supply.
- In Haryana, so far approximately 13217 hectares of area is sown compared to corresponding year's 18058 hectares during same period.
- In Delhi modal prices are trading around Rs 1240/ quintal compared to corresponding year Rs 1430/ quintal during same time.
- In Bangalore, onion is arriving in market from local region and Maharashtra which are contributing approximately 40% and 60% to the total arrival.
- In Lasalgaon, modal prices are trading near Rs 1000/ quintal compared to corresponding week's Rs 1200/ quintal.

Onion wholesale Prices & Arrivals in Producing & Consumption Centers









(Source: AGRIWATCH)

Note: The above graph is made on data collected by Agriwatch through private sources because Agmarknet data are not consistent and lots of gaps in reporting.

Onion Prices & Arrivals in Major Mandis as on 22. Jan. 2016

Mandis	Nashik	Lasalgaon	Pimpalgaon	Niphad	Pune	Indore	Delhi	Bangalore
Price (Rs/Qtl)	600-1200	900-1300	750-1350	Closed	1000-1700	400-1300	800-1200	1000-1800
Arrivals (Qtl)	500	23000	16000	Closed	15000	22500	10250	17500

Onion Prices & Arrivals in Major Mandis as on 21.Jan.2016

	Official Frees & Arrivals in Major Manais as on Existing 20										
Mandis	Nashik Lasalgaon		Pimpalgaon Niphad		Pune Indore		Delhi	Bangalore			
Price (Rs/Qtl)	600-1300	900-1300	750-1360	300-1070	1300-1800	300-1400	800-1300	1000-1800			
Arrivals (Qtl)	800	20500	15000	5000	12750	25000	6750	18500			

(Source: AGRIWATCH)





Market Intelligence System

Wholesale and Retail Prices in Major Markets:

Wholesale Prices									Retail Prices		
Prices in Rs/Quintal	22.Jan.2016#			21.Jan.2016#			Agmarknet 21.Jan.2016*			Consumer Affairs 22 Jan.	Consumer Affairs 22 Jan.
Market	Min. Price	Max. Price	Modal Price	Min. Price	Max. Price	Modal Price	Min. Price	Max. Price	Modal Price	Modal Price	Modal Price
Delhi	800	1200	1050	800	1300	1100	450	1550	1139	1100	2800
Lasalgaon	900	1300	1100	900	1300	1100	-	-	-	-	-
Pimpalgaon	750	1350	1050	750	1360	1055	400	1370	901	-	-
Pune	1000	1700	1350	1300	1800	1550	700	1700	1500	-	-
Mumbai	1500	1800	1650	1200	1600	1400	650	1600	1400	1125	2400
Indore	400	1300	850	300	1400	850	-	-	-	1500	1700
Bangalore	1000	1800	1400	1000	1800	1400	1200	2000	1600	2400	2800
Ahmednagar	1300	1700	1500	1300	1700	1500	200	2000	1400	-	-
Solapur	500	1800	150	500	1800	1150	100	2360	1000	-	-

(Source: #Agriwatch,*Agmarknet)

Onion Arrivals in Major Markets:

Arrivals in Qtls	Ahmadabad	Pune	Mumbai	Delhi	Indore	Bangalore	Ahmednagar	Solapur
22 nd Jan*	8680	15000	19500	10250	22500	17500	20000	33750
21 st Jan*	11156	12750	16500	6750	25000	18500	20000	28500
21 th Jan#	8685	12930	13390	5189	-	19160	26260	18050

(Source: *Agriwatch, # Agmarknet)

Disclaime

The information contained in this document has been compiled by Agriwatch from sources believed to be reliable, such as NHB, Agmarknet, etc. and directly from traders in mandis. However, users of this data are requested to use the information with due caution and crosscheck with other sources. This document is not, and should not be construed as an offer to sell or buy any commodities. This document may not be reproduced, distributed or published without the express consent of SFAC



