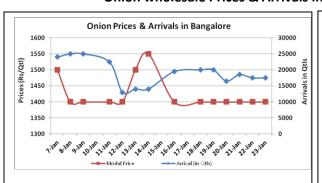
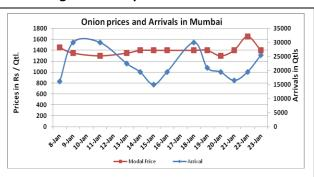
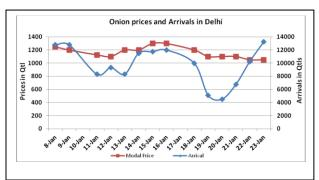
Onion Fundamentals:

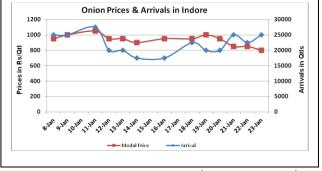
- In Delhi, modal prices are trading near Rs 1100/ quintal compared to corresponding year price of Rs 1450/ quintal during same period.
- In Haryana, so far approximately 13217 hectares of area is sown compared to corresponding year's 18058 hectares during same period.
- In Lasalgaon, modal prices are trading near Rs 1000/ quintal compared to corresponding week's Rs 1200/ quintal.
- In Mumbai, onion crop is arriving in markets from different districts of the States. Prices are trading near Rs 1425 which is almost similar to corresponding year during same period.

Onion wholesale Prices & Arrivals in Producing & Consumption Centers









(Source: AGRIWATCH)

Note: The above graph is made on data collected by Agriwatch through private sources because Agmarknet data are not consistent and lots of gaps in reporting.

Onion Prices & Arrivals in Major Mandis as on 23. Jan. 2016

Mandis	Nashik	Lasalgaon	Pimpalgaon	Niphad	Pune	Indore	Delhi	Bangalore
Price (Rs/Qtl)	600-1400	Closed	Closed	500-1100	Closed	300-1300	800-1200	1000-1800
Arrivals (Qtl)	800	Closed	Closed	4000	Closed	25000	13250	17500

Onion Prices & Arrivals in Major Mandis as on 22.Jan.2016

Mandis	Nashik	Lasalgaon	Pimpalgaon	Niphad	Pune	Indore	Delhi	Bangalore
Price (Rs/Qtl)	600-1200	900-1300	750-1350	Closed	1000-1700	400-1300	800-1200	1000-1800
Arrivals (Qtl)	500	23000	16000	Closed	15000	22500	10250	17500

(Source: AGRIWATCH)





Market Intelligence System

Daily Onion Report

25 Jan. 2016

Wholesale and Retail Prices in Major Markets:

Wholesale Prices										Retail Prices	
Prices in Rs/Quintal	23.Jan.2016#			22.Jan.2016#			Agmarknet 22.Jan.2016*			Consumer Affairs 22 Jan.	Consumer Affairs 22 Jan.
Market	Min. Price	Max. Price	Modal Price	Min. Price	Max. Price	Modal Price	Min. Price	Max. Price	Modal Price	Modal Price	Modal Price
Delhi	800	1200	1050	800	1200	1050	450	1500	1089	1100	2800
Lasalgaon	Closed	Closed	Closed	900	1300	1100	-	-	-	-	-
Pimpalgaon	Closed	Closed	Closed	750	1350	1050	-	-	-	-	-
Pune	Closed	Closed	Closed	1000	1700	1350	700	1700	1500	-	-
Mumbai	1200	1600	1400	1500	1800	1650	600	1550	1350	1125	2400
Indore	300	1300	800	400	1300	850	-	-	-	1500	1700
Bangalore	1000	1800	1400	1000	1800	1400	1200	1700	1450	2400	2800
Ahmednagar	1300	1700	1500	1300	1700	1500	-	-	-	-	-
Solapur	500	2000	1250	500	1800	150	100	2350	1000	-	-

(Source: #Agriwatch,*Agmarknet)

Onion Arrivals in Major Markets:

Arrivals in Qtls	Ahmadabad	Pune	Mumbai	Delhi	Indore	Bangalore	Ahmednagar	Solapur
23 rd Jan*	-	Closed	25500	13250	25000	17500	20000	26250
22 nd Jan*	8680	15000	19500	10250	22500	17500	20000	33750
22 nd Jan#	11942	14790	13630	7979	-	20290	-	17910

(Source: *Agriwatch, # Agmarknet)

Disclaime

The information contained in this document has been compiled by Agriwatch from sources believed to be reliable, such as NHB, Agmarknet, etc. and directly from traders in mandis. However, users of this data are requested to use the information with due caution and crosscheck with other sources. This document is not, and should not be construed as an offer to sell or buy any commodities. This document may not be reproduced, distributed or published without the express consent of SFAC



