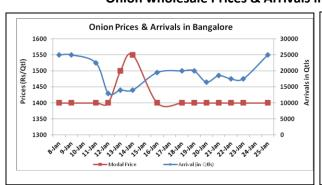
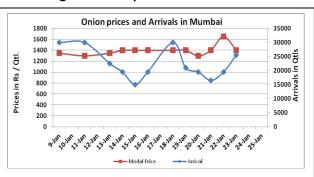
Onion Fundamentals:

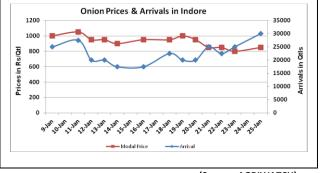
- In Delhi, onion is arriving in market from M.P, Rajasthan, Gujarat, Haryana and Maharashtra. Onion from M.P is fetching maximum prices of Rs 1200/ quintal.
- In Haryana, so far approximately 13217 hectares of area is sown compared to corresponding year's 18058 hectares during same period.
- In Mumbai, onion crop is arriving in markets from different districts of the States. Prices are trading near Rs 1425 which is almost similar to corresponding year during same period.
- All India kharif and late kharif production is estimated to be 52.09 lakh tons compared to corresponding year during same season.

Onion wholesale Prices & Arrivals in Producing & Consumption Centers









(Source: AGRIWATCH)

Note: The above graph is made on data collected by Agriwatch through private sources because Agmarknet data are not consistent and lots of gaps in reporting.

Onion Prices & Arrivals in Major Mandis as on 25. Jan. 2016

Mandis	Nashik	Lasalgaon	Pimpalgaon	Niphad	Pune	Indore	Delhi	Bangalore
Price (Rs/Qtl)	500-1400	900-1300	800-1100	300-1100	1000-1600	400-1300	900-1250	1000-1800
Arrivals (Qtl)	700	23000	20000	6000	15000	30000	22500	25000

Onion Prices & Arrivals in Major Mandis as on 23.Jan.2016

Mandis	Nashik	Lasalgaon	Pimpalgaon	Niphad	Pune	Indore	Delhi	Bangalore
Price (Rs/Qtl)	600-1400	Closed	Closed	500-1100	Closed	300-1300	800-1200	1000-1800
Arrivals (Qtl)	800	Closed	Closed	4000	Closed	25000	13250	17500

(Source: AGRIWATCH)





Market Intelligence System

Daily Onion Report 27 Jan. 2016

Wholesale and Retail Prices in Major Markets:

Wholesale Prices										Retail Prices	
Prices in Rs/Quintal	25.Jan.2016#			23.Jan.2016#			Agmarknet 23.Jan.2016*			Consumer Affairs 25 Jan.	Consumer Affairs 25 Jan.
Market	Min.	Max.	Modal	Min.	Max.	Modal	Min.	Max.	Modal	Modal	Modal Price
	Price	Price	Price	Price	Price	Price	Price	Price	Price	Price	
Delhi	900	1250	1100	800	1200	1050	450	1500	1089	1125	2700
Lasalgaon	900	1300	1100	Closed	Closed	Closed	-	-	-	1	-
Pimpalgaon	800	1100	950	Closed	Closed	Closed	-	-	-	-	-
Pune	1000	1600	1300	Closed	Closed	Closed	-	-	-	-	-
Mumbai	1200	1500	1350	1200	1600	1400	550	1500	1300	1075	2400
Indore	400	1300	850	300	1300	800	-	-	-	1500	1700
Bangalore	1000	1800	1400	1000	1800	1400	1200	1700	1450	2400	2800
Ahmednagar	1400	1700	1550	1300	1700	1500	200	2000	1400	-	-
Solapur	500	2000	1250	500	2000	1250	100	2350	1000	-	-

(Source: #Agriwatch,*Agmarknet)

Onion Arrivals in Major Markets:

Arrivals in Qtls	Ahmadabad	Pune	Mumbai	Delhi	Indore	Bangalore	Ahmednagar	Solapur
25 th Jan*	13792	15000	37500	22500	30000	25000	17500	22500
23 rd Jan*	-	Closed	25500	13250	25000	17500	20000	26250
23 rd Jan#	5781	-	16470	14136	-	18440	24440	17470

(Source: *Agriwatch, # Agmarknet)

Disclaime

The information contained in this document has been compiled by Agriwatch from sources believed to be reliable, such as NHB, Agmarknet, etc. and directly from traders in mandis. However, users of this data are requested to use the information with due caution and crosscheck with other sources. This document is not, and should not be construed as an offer to sell or buy any commodities. This document may not be reproduced, distributed or published without the express consent of SFAC



