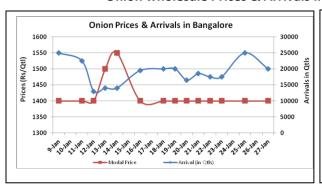
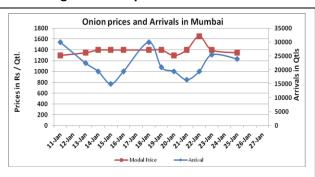
## **Onion Fundamentals:**

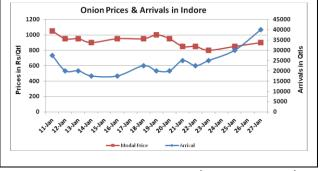
- In Delhi, onion is arriving in market from M.P, Rajasthan, Gujarat, Haryana and Maharashtra. Onion from M.P is fetching maximum prices of Rs 1200/ quintal.
- In Haryana, so far approximately 13217 hectares of area is sown compared to corresponding year's 18058 hectares during same period.
- All India kharif and late kharif production is estimated to be 52.09 lakh tons compared to corresponding year during same season.
- In M.P, local fresh crop is arriving in market and prices are trading near Rs 500-Rs 1300/quintal. Rabi sowing is expected to be higher compared to corresponding year.

# Onion wholesale Prices & Arrivals in Producing & Consumption Centers









(Source: AGRIWATCH)

Note: The above graph is made on data collected by Agriwatch through private sources because Agmarknet data are not consistent and lots of gaps in reporting.

### Onion Prices & Arrivals in Major Mandis as on 27. Jan. 2016

Mandis	Nashik	Lasalgaon	Pimpalgaon	Niphad	Pune	Indore	Delhi	Bangalore
Price (Rs/Qtl)	500-1200	900-1300	700-1300	300-1100	1000-1600	500-1300	700-1250	1000-1800
Arrivals (Qtl)	700	23000	18000	6000	15000	40000	30000	20000

### Onion Prices & Arrivals in Major Mandis as on 25.Jan.2016

Mandis	Nashik	Lasalgaon	Pimpalgaon	Niphad	Pune	Indore	Delhi	Bangalore
Price (Rs/Qtl)	500-1400	900-1300	800-1100	300-1100	1000-1600	400-1300	900-1250	1000-1800
Arrivals (Qtl)	700	23000	20000	6000	15000	30000	22500	25000

(Source: AGRIWATCH)





# **Market Intelligence System**

# **Daily Onion Report**

28 Jan. 2016

# Wholesale and Retail Prices in Major Markets:

Wholesale Prices										Retail Prices	
Prices in Rs/Quintal	27.Jan.2016#			25.Jan.2016#			Agmarknet 25.Jan.2016*			Consumer Affairs 27 Jan.	Consumer Affairs 27 Jan.
Market	Min. Price	Max. Price	Modal Price	Min. Price	Max. Price	Modal Price	Min. Price	Max. Price	Modal Price	Modal Price	Modal Price
Delhi	700	1250	1100	900	1250	1100	-	-	-	1100	2700
Lasalgaon	900	1300	1100	900	1300	1100	-	-	-	-	-
Pimpalgaon	700	1300	1000	800	1100	950	-	-	-	-	-
Pune	1000	1600	1300	1000	1600	1300	-	-	-	-	-
Mumbai	1200	1500	1350	1200	1500	1350	500	1550	1025	1025	2600
Indore	500	1300	900	400	1300	850	1200	1700	1450	1500	1700
Bangalore	1000	1800	1400	1000	1800	1400	1200	1700	1450	2100	2500
Ahmednagar	1400	1700	1550	1400	1700	1550	-	-	-	-	-
Solapur	500	2000	1250	500	2000	1250	100	2400	1000	-	-

(Source: #Agriwatch,\*Agmarknet)

### **Onion Arrivals in Major Markets:**

Arrivals in Qtls	Ahmadabad	Pune	Mumbai	Delhi	Indore	Bangalore	Ahmednagar	Solapur
27 <sup>th</sup> Jan*	9744	15000	24000	30000	40000	20000	17500	30000
25 <sup>th</sup> Jan*	13792	15000	37500	22500	30000	25000	17500	22500
25 <sup>th</sup> Jan#	13792	-	16250	-	-	25430	-	20610

(Source: \*Agriwatch, # Agmarknet)

#### Disclaime

The information contained in this document has been compiled by Agriwatch from sources believed to be reliable, such as NHB, Agmarknet, etc. and directly from traders in mandis. However, users of this data are requested to use the information with due caution and crosscheck with other sources. This document is not, and should not be construed as an offer to sell or buy any commodities. This document may not be reproduced, distributed or published without the express consent of SFAC



