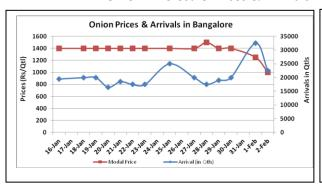
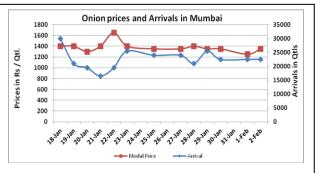
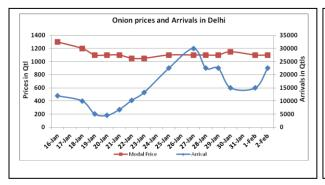
Onion Fundamentals:

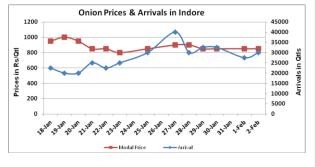
- In Lasalgaon, fresh crop is arriving in market at a regular pace. Late kharif has started arriving in market and modal prices are trading near Rs 1062/ quintal compared to corresponding month Rs 1250/quintal.
- In Delhi, modal prices are trading near Rs 1100/ quintal compared to corresponding year's Rs 1450/ quintal during same time.
- In M.P, rabi crop is expected to be higher than last year. Prices are trading in the range of Rs 800-Rs 1200/quintal.
- In Bangalore fresh crop is arriving in market from local region and Maharashtra which are contributing approximately 40% and 60% to total arrival. Prices are trading in the range of Rs 500-Rs 1700/ quintal.

Onion wholesale Prices & Arrivals in Producing & Consumption Centers









(Source: AGRIWATCH)

Note: The above graph is made on data collected by Agriwatch through private sources because Agmarknet data are not consistent and lots of gaps in reporting.

Onion Prices & Arrivals in Major Mandis as on 02.Feb.2016

Mandis	Lasalgaon	Pimpalgaon	Niphad	Pune	Indore	Delhi	Bangalore
Price (Rs/Qtl)	900-1300	900-1300	300-1000	1000-1400	500-1200	900-1200	500-1500
Arrivals (Qtl)	23000	23000	6000	22500	30000	22500	22500

Onion Prices & Arrivals in Major Mandis as on 01 Feb. 2016

omon thee a funda in major manais as on our estada										
Mandis	Mandis Lasalgaon		Niphad	Pune	Indore	Delhi	Bangalore			
Price (Rs/QtI)	800-1250	1100-1400	300-1000	1200-1600	500-1200	800-1100	800-1700			
Arrivals (Qtl)	21500	17500	6000	16500	27500	15000	32500			

(Source: AGRIWATCH)





Market Intelligence System

Wholesale and Retail Prices in Major Markets:

Wholesale Prices										Retail Prices	
Prices in Rs/Quintal	02.Feb.2016#			01.Feb.2016#			Agmarknet 01.Feb.2016*			Consumer Affairs 02 Feb.	Consumer Affairs 02 Feb.
Market	Min. Price	Max. Price	Modal Price	Min. Price	Max. Price	Modal Price	Min. Price	Max. Price	Modal Price	Modal Price	Modal Price
Delhi	900	1200	1100	800	1100	1100	-	-	-	1025	2700
Lasalgaon	900	1300	1100	800	1250	1025	-	-	-	-	-
Pimpalgaon	900	1300	1100	1100	1400	1250	-	-	-	-	-
Pune	1000	1400	1200	1200	1600	1400	500	1500	1200	1167	1800
Mumbai	1200	1500	1350	1000	1500	1250	800	1700	1250	1250	2800
Indore	500	1200	850	500	1200	850	100	950	625	1400	1600
Bangalore	500	1500	1000	800	1700	1250	-	-	-	2400	-
Ahmednagar	1100	1500	1300	1200	1400	1300	-	-	-	-	-
Solapur	500	2000	1250	500	2000	1250	100	2050	650	-	-

(Source: #Agriwatch,*Agmarknet)

Onion Arrivals in Major Markets:

Arrivals in Qtls	Ahmedabad	Pune	Mumbai	Delhi	Indore	Bangalore	Ahmednagar	Solapur	
02 nd Feb*	12749	22500	22500	22500	30000	22500	20000	12000	
01 st Feb*	7200	16500	22500	15000	27500	32500	20000	15000	
01 st Feb#	-	13960	10300	-	12400	-	-	16940	

(Source: *Agriwatch, # Agmarknet)

Disclaimer

The information contained in this document has been compiled by Agriwatch from sources believed to be reliable, such as NHB, Agmarknet, etc. and directly from traders in mandis. However, users of this data are requested to use the information with due caution and crosscheck with other sources. This document is not, and should not be construed as an offer to sell or buy any commodities. This document may not be reproduced, distributed or published without the express consent of SFAC



