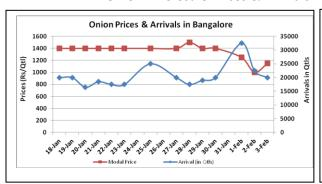
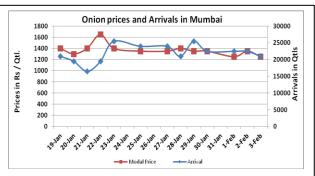
#### **Onion Fundamentals:**

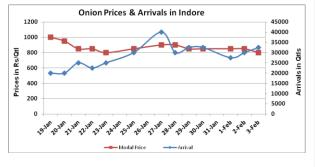
- In Lasalgaon, fresh crop is arriving in market at a regular pace. Late kharif has started arriving in market and modal prices are trading near Rs 1062/ quintal compared to corresponding month Rs 1250/quintal.
- In Delhi, modal prices are trading near Rs 1100/ quintal compared to corresponding year's Rs 1450/ quintal during same time.
- In M.P, fresh crop is arriving in market from local region and Maharashtra which are contributing approximately 75% and 25% respectively.
- In Bangalore fresh crop is arriving in market from local region and Maharashtra which are contributing approximately 40% and 60% to total arrival. Prices are trading in the range of Rs 500-Rs 1700/ quintal.

## Onion wholesale Prices & Arrivals in Producing & Consumption Centers









(Source: AGRIWATCH)

Note: The above graph is made on data collected by Agriwatch through private sources because Agmarknet data are not consistent and lots of gaps in reporting.

## Onion Prices & Arrivals in Major Mandis as on 03.Feb.2016

Mandis	Lasalgaon	Pimpalgaon	Niphad	Pune	Indore	Delhi	Bangalore
Price (Rs/Qtl)	800-1200	700-1300	300-1000		500-1100	500-1100	600-1700
Arrivals (Qtl)	19000	14000	6000		32500	24000	20000

Onion Prices & Arrivals in Major Mandis as on 02 Feb. 2016

ement need a further in major manais as on ear estable										
Mandis	Lasalgaon	Pimpalgaon	Niphad	Pune	Indore	Delhi	Bangalore			
Price (Rs/Qtl)	900-1300	900-1300	300-1000	1000-1400	500-1200	900-1200	500-1500			
Arrivals (Qtl)	23000	23000	6000	22500	30000	22500	22500			

(Source: AGRIWATCH)





# **Market Intelligence System**

Wholesale and Retail Prices in Major Markets:

Wholesale Prices										Retail Prices	
Prices in Rs/Quintal	03.Feb.2016#			02.Feb.2016#			Agmarknet 02.Feb.2016*			Consumer Affairs 03 Feb.	Consumer Affairs 03 Feb.
Market	Min. Price	Max. Price	Modal Price	Min. Price	Max. Price	Modal Price	Min. Price	Max. Price	Modal Price	Modal Price	Modal Price
Delhi	500	1100	1000	900	1200	1100	-	-	-	1000	2700
Lasalgaon	800	1200	1000	900	1300	1100	-	-	-	-	-
Pimpalgaon	700	1300	1000	900	1300	1100	-	-	-	-	-
Pune	700	1400	1050	1000	1400	1200	500	1500	1200	1067	1800
Mumbai	1000	1500	1250	1200	1500	1350	800	1700	1250	1250	2700
Indore	300	1000	650	500	1200	850	100	950	625	1400	1600
Bangalore	600	1700	1150	500	1500	1000	-	-	-	-	-
Ahmednagar	Closed	Closed	Closed	1100	1500	1300	-	-	-	-	-
Solapur	500	1500	1000	500	2000	1250	100	2050	650	-	-

(Source: #Agriwatch,\*Agmarknet)

## **Onion Arrivals in Major Markets:**

Arrivals in Qtls	Ahmedabad	Pune	Mumbai	Delhi	Indore	Bangalore	Ahmednagar	Solapur
03 <sup>rd</sup> Feb*		15000	21000	24000	32500	20000	Closed	12000
02 <sup>nd</sup> Feb*	12749	22500	22500	22500	30000	22500	20000	12000
03 <sup>rd</sup> Feb*	-	13960	10300	-	12400	-	-	16940

(Source: \*Agriwatch, # Agmarknet)

### Disclaimer

The information contained in this document has been compiled by Agriwatch from sources believed to be reliable, such as NHB, Agmarknet, etc. and directly from traders in mandis. However, users of this data are requested to use the information with due caution and crosscheck with other sources. This document is not, and should not be construed as an offer to sell or buy any commodities. This document may not be reproduced, distributed or published without the express consent of SFAC



