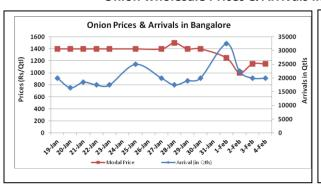
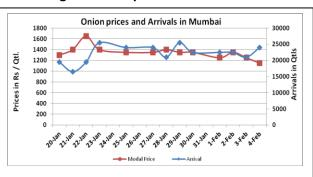
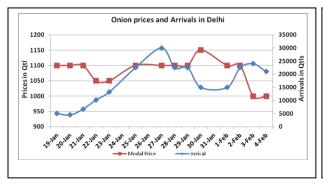
Onion Fundamentals:

- In Delhi, modal prices are trading near Rs 1100/ quintal compared to corresponding year's Rs 1450/ quintal during same time.
- In M.P, fresh crop is arriving in market from local region and Maharashtra which are contributing approximately 75% and 25% respectively.
- In M.P, according to trade sources rabi area is expected to 5-10% lesser compared to corresponding year area of 91387 hectares.
- In Lasalgaon, fresh crop is arriving in market at a regular pace. Late kharif has started arriving in market and modal prices are trading near Rs 1060/ quintal compared to corresponding Year Rs 1340/quintal during same period.

Onion wholesale Prices & Arrivals in Producing & Consumption Centers









(Source: AGRIWATCH)

Note: The above graph is made on data collected by Agriwatch through private sources because Agmarknet data are not consistent and lots of gaps in reporting.

Onion Prices & Arrivals in Major Mandis as on 04.Feb.2016

| Mandis | Lasalgaon | Pimpalgaon | Niphad | Pune | Indore | Delhi | Bangalore |
|----------------|-----------|------------|---------|----------|----------|----------|-----------|
| Price (Rs/Qtl) | 800-1200 | Closed | 400-900 | 700-1400 | 500-1000 | 500-1100 | 600-1700 |
| Arrivals (Qtl) | 23000 | Closed | 3000 | 15000 | 35000 | 21000 | 20000 |

Onion Prices & Arrivals in Major Mandis as on 03.Feb.2016

| Mandis | Lasalgaon | Pimpalgaon | Niphad | Pune | Indore | Delhi | Bangalore |
|----------------|-----------|------------|----------|----------|----------|----------|-----------|
| Price (Rs/Qtl) | 800-1200 | 700-1300 | 300-1000 | 700-1400 | 500-1100 | 500-1100 | 600-1700 |
| Arrivals (Qtl) | 19000 | 14000 | 6000 | 15000 | 32500 | 24000 | 20000 |

(Source: AGRIWATCH)





Market Intelligence System

Wholesale and Retail Prices in Major Markets:

| | | | es ili iviajoi | | | | | | | | |
|-------------------------|---------------|---------------|----------------|---------------|---------------|----------------|------------------------|---------------|----------------|--------------------------------|--------------------------------|
| Wholesale Prices | | | | | | | | | | Retail Prices | |
| Prices in Rs/Quintal | 04.Feb.2016# | | | 03.Feb.2016# | | | Agmarknet 03.Feb.2016* | | | Consumer Affairs 04 Feb. | Consumer Affairs 04 Feb. |
| Market | Min. Price | Max. Price | Modal Price | Min. Price | Max. Price | Modal Price | Min. Price | Max. Price | Modal Price | Modal Price | Modal Price |
| Delhi | 500 | 1100 | 1000 | 500 | 1100 | 1000 | 425 | 1500 | 996 | 975 | 2600 |
| Lasalgaon | 800 | 1200 | 1000 | 800 | 1200 | 1000 | 550 | 1311 | 1000 | - | - |
| Pimpalgaon | Closed | Closed | Closed | 700 | 1300 | 1000 | - | - | - | - | - |
| Pune | 700 | 1400 | 1050 | 700 | 1400 | 1050 | - | - | - | - | - |
| Mumbai | 900 | 1400 | 1150 | 1000 | 1500 | 1250 | 850 | 1650 | 1200 | 1250 | 2600 |
| Indore | 500 | 1000 | 750 | 300 | 1000 | 650 | 100 | 950 | 625 | 1300 | 1500 |
| Bangalore | 600 | 1700 | 1150 | 600 | 1700 | 1150 | - | - | - | - | - |
| Ahmednagar | 1100 | 1300 | 1200 | 1200 | 1400 | 1300 | - | - | - | - | - |
| Solapur | 700 | 2000 | 1350 | 500 | 1500 | 1000 | 100 | 2000 | 600 | - | - |

(Source: #Agriwatch,*Agmarknet)

Onion Arrivals in Major Markets:

| omon rumano managar managar | | | | | | | | | |
|-----------------------------|-----------|-------|--------|-------|--------|-----------|------------|---------|--|
| Arrivals in Qtls | Ahmedabad | Pune | Mumbai | Delhi | Indore | Bangalore | Ahmednagar | Solapur | |
| 04 th Feb* | 10232 | 15000 | 24000 | 21000 | 35000 | 20000 | 25000 | 13000 | |
| 03 rd Feb* | 9855 | 15000 | 21000 | 24000 | 32500 | 20000 | Closed | 12000 | |
| 03 rd Feb# | - | - | 10200 | 9150 | 7300 | - | - | 17610 | |

(Source: *Agriwatch, # Agmarknet)

Disclaime

The information contained in this document has been compiled by Agriwatch from sources believed to be reliable, such as NHB, Agmarknet, etc. and directly from traders in mandis. However, users of this data are requested to use the information with due caution and crosscheck with other sources. This document is not, and should not be construed as an offer to sell or buy any commodities. This document may not be reproduced, distributed or published without the express consent of SFAC



