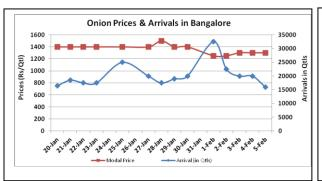
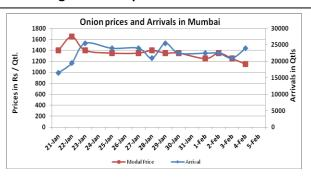
### **Onion Fundamentals:**

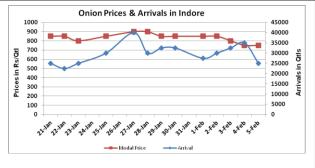
- In Delhi, modal prices are trading near Rs 1100/ quintal compared to corresponding year's Rs 1450/ quintal during same time.
- In M.P, fresh crop is arriving in market from local region and Maharashtra which are contributing approximately 75% and 25% respectively.
- In M.P, according to trade sources rabi area is expected to 5-10% lesser compared to corresponding year area of 91387 hectares.
- In Lasalgaon, fresh crop is arriving in market at a regular pace. Late kharif has started arriving in market and modal prices are trading near Rs 1060/ quintal compared to corresponding Year Rs 1340/quintal during same period.

# Onion wholesale Prices & Arrivals in Producing & Consumption Centers









(Source: AGRIWATCH)

Note: The above graph is made on data collected by Agriwatch through private sources because Agmarknet data are not consistent and lots of gaps in reporting.

## Onion Prices & Arrivals in Major Mandis as on 05.Feb.2016

Mandis	Lasalgaon	Pimpalgaon	Niphad	Pune	Indore	Delhi	Bangalore
Price (Rs/Qtl)	500-1350	500-1200	Closed	700-1300	500-1000	700-1000	1200-1400
Arrivals (Qtl)	18000	19000	Closed	22500	25000	18000	50000

Onion Prices & Arrivals in Major Mandis as on 04.Feb.2016

Mandis	Lasalgaon	Pimpalgaon	Niphad	Pune	Indore	Delhi	Bangalore
Price (Rs/Qtl)	800-1200	Closed	400-900	700-1400	500-1000	500-1100	1200-1400
Arrivals (Qtl)	23000	Closed	3000	15000	35000	21000	20000

(Source: AGRIWATCH)





# **Market Intelligence System**

Wholesale and Retail Prices in Major Markets:

		ille in the									
Wholesale Prices										Retail Prices	
Prices in Rs/Quintal	05.Feb.2016#			04.Feb.2016#			Agmarknet 04.Feb.2016*			Consumer Affairs 05 Feb.	Consumer Affairs 05 Feb.
Market	Min. Price	Max. Price	Modal Price	Min. Price	Max. Price	Modal Price	Min. Price	Max. Price	Modal Price	Modal Price	Modal Price
Delhi	700	1000	900	500	1100	1000	450	1375	968	925	2000
Lasalgaon	500	1350	925	800	1200	1000	-	-	-	-	-
Pimpalgaon	500	1200	850	Closed	Closed	Closed	-	-	-	-	-
Pune	700	1300	1000	700	1400	1050	500	1300	1100	-	-
Mumbai	Closed	Closed	Closed	900	1400	1150	900	1600	1250	1250	2600
Indore	500	1000	750	500	1000	750	-	-	-	1300	1500
Bangalore	1200	1400	1300	1200	1400	1300	-	-	-	-	-
Ahmednagar	1000	1200	1100	1100	1300	1200	100	1575	1000	-	-
Solapur	500	2000	1250	700	2000	1350	100	1800	500	-	-

(Source: #Agriwatch,\*Agmarknet)

## **Onion Arrivals in Major Markets:**

o montral manager mana									
Arrivals in Qtls	Ahmedabad	Pune	Mumbai	Delhi	Indore	Bangalore	Ahmednagar	Solapur	
05 <sup>th</sup> Feb*	9374	22500	Closed	18000	25000	50000	5500	13000	
04 <sup>th</sup> Feb*	10232	15000	24000	21000	35000	20000	25000	13000	
04 <sup>th</sup> Feb#	-	15010	8050	7790	-	-	23300	19840	

(Source: \*Agriwatch, # Agmarknet)

#### Disclaime

The information contained in this document has been compiled by Agriwatch from sources believed to be reliable, such as NHB, Agmarknet, etc. and directly from traders in mandis. However, users of this data are requested to use the information with due caution and crosscheck with other sources. This document is not, and should not be construed as an offer to sell or buy any commodities. This document may not be reproduced, distributed or published without the express consent of SFAC



