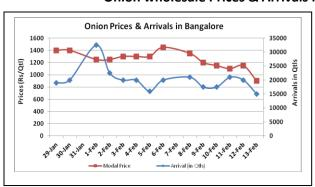
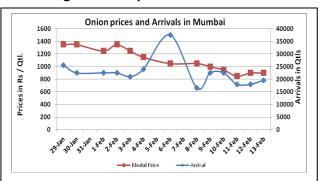
Onion Fundamentals:

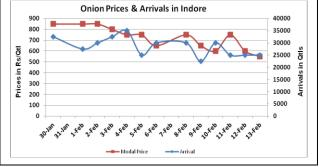
- In Delhi, modal prices are trading near Rs 900/ quintal compared to corresponding year's Rs 1480/ quintal during same period.
- In Maharashtra, as per State Government late kharif acreage this year is 107698 hectares compared to corresponding year's 104892 hectares based on Agriwatch onion survey.
- In Lasalgaon during the week period prices are trading near Rs 818/ quintal compared to corresponding year Rs 1453/ qtl during same period.
- In Bangalore, onion is arriving in market from local region and Maharashtra which are contributing 50% each to the total arrival.

Onion wholesale Prices & Arrivals in Producing & Consumption Centers









(Source: AGRIWATCH)

Note: The above graph is made on data collected by Agriwatch through private sources because Agmarknet data are not consistent and lots of gaps in reporting.

Onion Prices & Arrivals in Major Mandis as on 13.Feb.2016

Mandis	Lasalgaon	Pimpalgaon	Niphad	Pune	Indore	Delhi	Bangalore
Price (Rs/Qtl)	Closed	Closed	Closed	Closed	300-800	700-1100	500-1300
Arrivals (Qtl)	Closed	Closed	Closed	Closed	25000	20250	15000

Onion Prices & Arrivals in Major Mandis as on 12.Feb.2016

Mandis	Lasalgaon	Pimpalgaon	Niphad	Pune	Indore	Delhi	Bangalore
Price (Rs/Qtl)	300-900	800-1200	Closed	600-1100	300-900	700-1100	1000-1300
Arrivals (Qtl)	25000	18000	Closed	18000	11850	11850	20000

(Source: AGRIWATCH)





Market Intelligence System

Daily Onion Report

15 Feb. 2016

Wholesale and Retail Prices in Major Markets:

Wholesale Prices										Retail Prices	
Prices in Rs/Quintal	13.Feb.2016#			12.Feb.2016#			Agmarknet 12.Feb.2016*			Consumer Affairs 12 Feb.	Consumer Affairs 12 Feb.
Market	Min. Price	Max. Price	Modal Price	Min. Price	Max. Price	Modal Price	Min. Price	Max. Price	Modal Price	Modal Price	Modal Price
Delhi	700	1100	900	700	1100	900	400	1150	820	825	2400
Lasalgaon	Closed	Closed	Closed	300	900	700	-	-	-	-	-
Pimpalgaon	Closed	Closed	Closed	800	1200	1000	-	-	-	-	-
Pune	Closed	Closed	Closed	600	1100	850	-	-	-	-	-
Mumbai	700	1000	900	600	1000	900	950	1300	1150	1075	2400
Indore	300	800	550	300	900	600	100	750	500	1000	1200
Bangalore	500	1300	900	1000	1300	1150	900	1300	1100	-	-
Ahmednagar	200	1200	1000	200	1200	1000	-	-	-	-	-
Solapur	200	1100	650	200	1300	1000	100	1400	500	-	-

(Source: #Agriwatch,*Agmarknet)

Onion Arrivals in Major Markets:

Arrivals in Qtls	Ahmedabad	Pune	Mumbai	Delhi	Indore	Bangalore	Ahmednagar	Solapur
13 th Feb*	5408	Closed	19500	20250	25000	15000	12500	9000
12 th Feb*	6652	18000	18000	11850	25000	20000	12500	10000
12 th Feb#	-	-	8100	8554	4280	24530	-	15410

(Source: *Agriwatch, # Agmarknet)

Disclaime

The information contained in this document has been compiled by Agriwatch from sources believed to be reliable, such as NHB, Agmarknet, etc. and directly from traders in mandis. However, users of this data are requested to use the information with due caution and crosscheck with other sources. This document is not, and should not be construed as an offer to sell or buy any commodities. This document may not be reproduced, distributed or published without the express consent of SFAC



