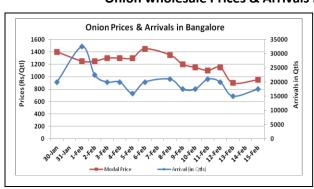
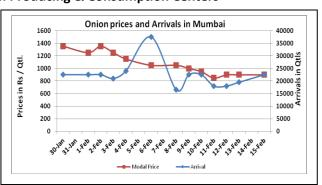
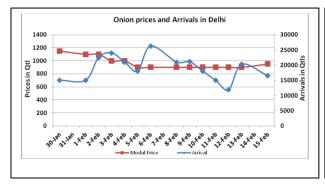
### **Onion Fundamentals:**

- In Delhi, modal prices are trading near Rs 900/ quintal compared to corresponding year's Rs 1480/ quintal during same period.
- In Maharashtra, as per State Government late kharif acreage this year is 107698 hectares compared to corresponding year's 104892 hectares based on Agriwatch onion survey.
- In Lasalgaon during the week period prices are trading near Rs 818/ quintal compared to corresponding year Rs 1453/ qtl during same period.
- In Bangalore, onion is arriving in market from local region and Maharashtra which are contributing 50% each to the total arrival.

## Onion wholesale Prices & Arrivals in Producing & Consumption Centers









(Source: AGRIWATCH)

Note: The above graph is made on data collected by Agriwatch through private sources because Agmarknet data are not consistent and lots of gaps in reporting.

### Onion Prices & Arrivals in Major Mandis as on 15.Feb.2016

Mandis	Lasalgaon	Pimpalgaon	Niphad	Pune	Indore	Delhi	Bangalore
Price (Rs/Qtl)	600-1000	800-1100	300-800	800-1300	400-900	800-1100	500-1400
Arrivals (Qtl)	18000	18000	6000	12000	25000	16500	17500

Onion Prices & Arrivals in Major Mandis as on 13.Feb.2016

Mandis	Lasalgaon	Pimpalgaon	Niphad	Pune	Indore	Delhi	Bangalore
Price (Rs/Qtl)	Closed	Closed	Closed	Closed	300-800	700-1100	500-1300
Arrivals (Qtl)	Closed	Closed	Closed	Closed	25000	20250	15000

(Source: AGRIWATCH)





# **Market Intelligence System**

# **Daily Onion Report**

16 Feb. 2016

### **Wholesale and Retail Prices in Major Markets:**

Wholesale Prices										Retail Prices	
Prices in Rs/Quintal	15.Feb.2016#			13.Feb.2016#			Agmarknet 13.Feb.2016*			Consumer Affairs 15 Feb.	Consumer Affairs 15 Feb.
Market	Min. Price	Max. Price	Modal Price	Min. Price	Max. Price	Modal Price	Min. Price	Max. Price	Modal Price	Modal Price	Modal Price
Delhi	800	1100	950	700	1100	900	-	-	-	800	2400
Lasalgaon	600	1000	800	Closed	Closed	Closed	-	-	-	-	-
Pimpalgaon	800	1100	950	Closed	Closed	Closed	-	-	-	-	-
Pune	800	1300	1100	Closed	Closed	Closed	-	-	-	-	-
Mumbai	700	1000	900	700	1000	900	-	-	-	1125	2200
Indore	400	900	650	300	800	550	100	750	500	1000	1200
Bangalore	500	1400	950	500	1300	900	-	-	-	-	-
Ahmednagar	300	1000	800	200	1200	1000	-	-	-	-	-
Solapur	200	1200	1000	200	1100	650	100	1525	500	-	-

(Source: #Agriwatch,\*Agmarknet)

### **Onion Arrivals in Major Markets:**

Arrivals in Qtls	Ahmedabad	Pune	Mumbai	Delhi	Indore	Bangalore	Ahmednagar	Solapur
15th Feb*	5708	12000	22500	16500	25000	17500	12500	9000
13th Feb*	5408	Closed	19500	20250	25000	15000	12500	9000
13th Feb#	-	-	-	-	6070	-	-	18220

(Source: \*Agriwatch, # Agmarknet)

#### Disclaime

The information contained in this document has been compiled by Agriwatch from sources believed to be reliable, such as NHB, Agmarknet, etc. and directly from traders in mandis. However, users of this data are requested to use the information with due caution and crosscheck with other sources. This document is not, and should not be construed as an offer to sell or buy any commodities. This document may not be reproduced, distributed or published without the express consent of SFAC



