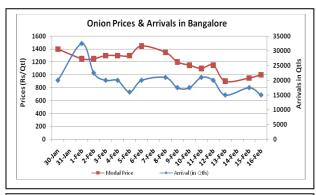
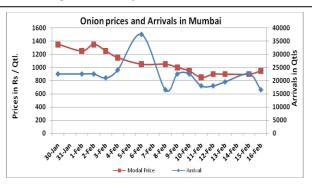
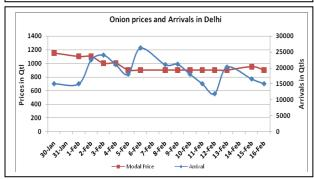
Onion Fundamentals:

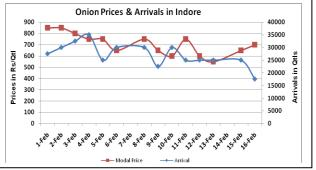
- Lower supply reported in major Onion market on Tuesday.
- Onion prices reported up slightly in the spot market due to decrease in supply.
- In Bangalore, onion is arriving in market from local region and Maharashtra which are contributing 50% each to the total arrival.
- In Delhi, modal prices are trading near Rs 900/ quintal compared to corresponding year's Rs 1480/ quintal during same period.
- In Maharashtra, as per State Government late kharif acreage this year is 107698 hectares compared to corresponding year's 104892 hectares based on Agriwatch onion survey.
- In Lasalgaon during the week period prices are trading near Rs 818/ quintal compared to corresponding year Rs 1453/ qtl during same period.

Onion wholesale Prices & Arrivals in Producing & Consumption Centers









(Source: AGRIWATCH)

Note: The above graph is made on data collected by Agriwatch through private sources because Agmarknet data are not consistent and lots of gaps in reporting.

Onion Prices & Arrivals in Major Mandis as on 16.Feb.2016

Mandis	Lasalgaon	Pimpalgaon	Niphad	Pune	Indore	Delhi	Bangalore
Price (Rs/Qtl)	500-750	800-1150	300-750	700-1200	500-1000	800-1200	500-1500
Arrivals (Qtl)	16000	8000	6000	18750	17500	15000	15000

Onion Prices & Arrivals in Major Mandis as on 15.Feb.2016

Mandis	Lasalgaon	Pimpalgaon	Niphad	Pune	Indore	Delhi	Bangalore
Price (Rs/Qtl)	600-1000	800-1100	300-800	800-1300	400-900	800-1100	500-1400
Arrivals (Qtl)	18000	18000	6000	12000	25000	16500	17500

(Source: AGRIWATCH





Market Intelligence System

Daily Onion Report

17 Feb. 2016

Wholesale and Retail Prices in Major Markets:

Wholesale Prices										Retail Prices	
Prices in Rs/Quintal	16.Feb.2016#			15.Feb.2016#			Agmarknet 15.Feb.2016*			Consumer Affairs 16 Feb.	Consumer Affairs 16 Feb.
Market	Min. Price	Max. Price	Modal Price	Min. Price	Max. Price	Modal Price	Min. Price	Max. Price	Modal Price	Modal Price	Modal Price
Delhi	800	1200	900	800	1100	950	375	1150	805	900	2400
Lasalgaon	500	750	650	600	1000	800	450	1000	751	-	-
Pimpalgaon	800	1150	975	800	1100	950	-	-	-	-	-
Pune	700	1200	950	800	1300	1100	400	1000	900	-	-
Mumbai	800	1100	950	700	1000	900	800	1200	1000	1000	2000
Indore	500	1000	700	400	900	650	-	-	-	1900	1200
Bangalore	500	1500	1000	500	1400	950	900	1300	1100	-	-
Ahmednagar	300	1000	800	300	1000	800	-	-	-	-	-
Solapur	200	1200	1000	200	1200	1000	100	1500	500	-	-

(Source: #Agriwatch,*Agmarknet)

Onion Arrivals in Major Markets:

Arrivals in Qtls	Ahmedabad	Pune	Mumbai	Delhi	Indore	Bangalore	Ahmednagar	Solapur
16th Feb*	6165	18750	16500	15000	17500	15000	12500	9000
15th Feb*	5708	12000	22500	16500	25000	17500	12500	9000
15th Feb#	-	13510	11350	1639	-	38800	-	17560

(Source: *Agriwatch, # Agmarknet)

Disclaime

The information contained in this document has been compiled by Agriwatch from sources believed to be reliable, such as NHB, Agmarknet, etc. and directly from traders in mandis. However, users of this data are requested to use the information with due caution and crosscheck with other sources. This document is not, and should not be construed as an offer to sell or buy any commodities. This document may not be reproduced, distributed or published without the express consent of SFAC



