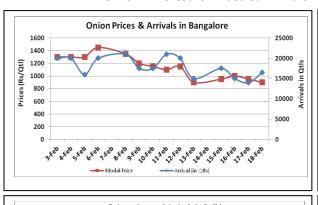
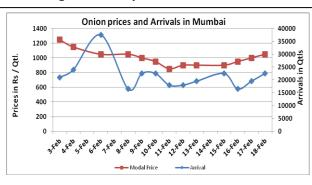
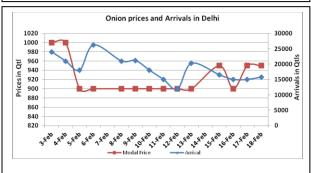
Onion Fundamentals:

- In Bangalore, onion is arriving in market from local region and Maharashtra which are contributing approximately 40% and 60% respectively. In couple of weeks supply of local crop is expected to pick up pace.
- In Delhi, modal prices are trading near Rs 900/ quintal compared to corresponding year's Rs 1480/ quintal during same period.
- In Maharashtra, as per State Government late kharif acreage this year is 107698 hectares compared to corresponding year's 126422 hectares.
- According to trade sources in Jalgaon district of Maharashtra, Rabi acreage is expected to be higher than corresponding year.

Onion wholesale Prices & Arrivals in Producing & Consumption Centers









(Source: AGRIWATCH)

Note: The above graph is made on data collected by Agriwatch through private sources because Agmarknet data are not consistent and lots of gaps in reporting.

Onion Prices & Arrivals in Major Mandis as on 18.Feb.2016

Mandis	Lasalgaon	Pimpalgaon	Niphad	Pune	Indore	Delhi	Bangalore
Price (Rs/Qtl)	500-800	800-1100	150-790	700-1100	500-900	900-1100	500-1300
Arrivals (Qtl)	18000	11000	7000	18750	20000	15750	16500

Onion Prices & Arrivals in Major Mandis as on 17 Feb. 2016

Chief Trices & Arrivals in Major Manais as on 1711 collecto										
Mandis	Lasalgaon	Pimpalgaon	Niphad	Pune Indore		Delhi	Bangalore			
Price (Rs/Qtl)	500-800	500-1000	300-830	700-1100	500-1000	900-1100	500-1400			
Arrivals (Qtl)	19000	10000	6000	18750	17500	15000	14000			

(Source: AGRIWATCH)





Market Intelligence System

Daily Onion Report

19 Feb. 2016

Wholesale and Retail Prices in Major Markets:

Wholesale Prices									Retail Prices		
Prices in Rs/Quintal	18.Feb.2016#			17.Feb.2016#			Agmarknet 17.Feb.2016*			Consumer Affairs 18 Feb.	Consumer Affairs 18 Feb.
Market	Min.	Max.	Modal	Min.	Max.	Modal	Min.	Max.	Modal	Modal	Modal Price
	Price	Price	Price	Price	Price	Price	Price	Price	Price	Price	
Delhi	900	1100	950	900	1100	950	425	1300	896	925	2400
Lasalgaon	500	800	650	500	800	650	400	901	751	-	-
Pimpalgaon	800	1100	950	500	1000	750	-	-	-	-	-
Pune	700	1100	900	700	1100	900	400	1000	800	-	-
Mumbai	900	1200	1050	900	1100	1000	850	1250	1150	1050	1900
Indore	500	900	700	500	1000	700	-	-	-	1100	1300
Bangalore	500	1300	900	500	1400	950	1000	1500	1250	-	-
Ahmednagar	800	1000	800	300	1000	800	-	-	-	-	-
Solapur	200	1000	800	500	1100	950	100	1300	450	-	-

(Source: #Agriwatch,*Agmarknet)

Onion Arrivals in Major Markets:

Arrivals in Qtls	Ahmedabad	Pune	Mumbai	Delhi	Indore	Bangalore	Ahmednagar	Solapur
18th Feb*	7090	18750	22500	15750	20000	16500	12500	9000
17th Feb*	7267	18750	19500	15000	17500	14000	12500	10000
17th Feb#	7267	19130	9050	7406	-	14230	-	16850

(Source: *Agriwatch, # Agmarknet)

Disclaime

The information contained in this document has been compiled by Agriwatch from sources believed to be reliable, such as NHB, Agmarknet, etc. and directly from traders in mandis. However, users of this data are requested to use the information with due caution and crosscheck with other sources. This document is not, and should not be construed as an offer to sell or buy any commodities. This document may not be reproduced, distributed or published without the express consent of SFAC



