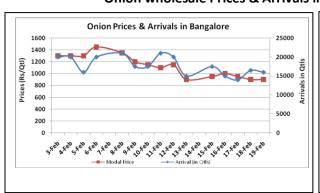
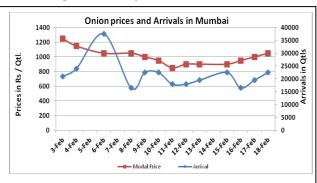
Onion Fundamentals:

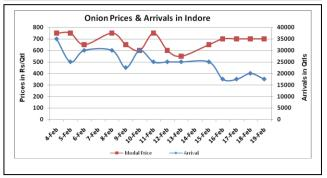
- In Bangalore, onion is arriving in market from local region and Maharashtra which are contributing approximately 40% and 60% respectively. In couple of weeks supply of local crop is expected to pick up pace.
- In Delhi, modal prices are trading near Rs 900/ quintal compared to corresponding year's Rs 1480/ quintal during same period.
- In Maharashtra, as per State Government late kharif acreage this year is 107698 hectares compared to corresponding year's 126422 hectares.
- According to trade sources in Jalgaon district of Maharashtra, Rabi acreage is expected to be higher than corresponding year.

Onion wholesale Prices & Arrivals in Producing & Consumption Centers









(Source: AGRIWATCH)

Note: The above graph is made on data collected by Agriwatch through private sources because Agmarknet data are not consistent and lots of gaps in reporting.

Onion Prices & Arrivals in Major Mandis as on 19.Feb.2016

Mandis	Lasalgaon	Pimpalgaon	Niphad	Pune	Indore	Delhi	Bangalore
Price (Rs/Qtl)	Closed	Closed	Closed	700-1150	500-900	900-1150	500-1300
Arrivals (Qtl)	Closed	Closed	Closed	15000	17500	14400	16000

Onion Prices & Arrivals in Major Mandis as on 18 Feb. 2016

Official Frees & Arrivals in Major Marials as on 101 col2010											
Mandis	Lasalgaon	Pimpalgaon	Niphad	Pune	Indore	Delhi	Bangalore				
Price (Rs/Qtl)	500-800	800-1100	150-790	700-1100	500-900	900-1100	500-1300				
Arrivals (Qtl)	18000	11000	7000	18750	20000	15750	16500				

(Source: AGRIWATCH)





Market Intelligence System

Daily Onion Report

20 Feb. 2016

Wholesale and Retail Prices in Major Markets:

Wholesale Prices										Retail Prices	
Prices in Rs/Quintal	19.Feb.2016#			18.Feb.2016#			Agmarknet 18.Feb.2016*			Consumer Affairs 19 Feb.	Consumer Affairs 19 Feb.
Market	Min. Price	Max. Price	Modal Price	Min. Price	Max. Price	Modal Price	Min. Price	Max. Price	Modal Price	Modal Price	Modal Price
Delhi	900	1150	1000	900	1100	950	500	850	654	925	2400
Lasalgaon	Closed	Closed	Closed	500	800	650	-	-	-	-	-
Pimpalgaon	Closed	Closed	Closed	800	1100	950	-	-	-	-	-
Pune	700	1150	925	700	1100	900	900	1400	1100	-	-
Mumbai	Closed	Closed	Closed	900	1200	1050	850	1450	1000	1050	1700
Indore	500	900	700	500	900	700	200	1200	875	1100	1300
Bangalore	500	1300	900	500	1300	900	700	1200	950	-	-
Ahmednagar	800	1000	800	800	1000	800	-	-	-	-	-
Solapur	Closed	Closed	Closed	200	1000	800	480	1450	1000	-	-

(Source: #Agriwatch,*Agmarknet)

Onion Arrivals in Major Markets:

Arrivals in Qtls	Ahmedabad	Pune	Mumbai	Delhi	Indore	Bangalore	Ahmednagar	Solapur
19th Feb*	8000	15000	Closed	14400	17500	16000	12500	Closed
18th Feb*	7090	18750	22500	15750	20000	16500	12500	9000
18th Feb#	5720	7110	16000	11642	4506	7980	-	840

(Source: *Agriwatch, # Agmarknet)

Disclaimer

The information contained in this document has been compiled by Agriwatch from sources believed to be reliable, such as NHB, Agmarknet, etc. and directly from traders in mandis. However, users of this data are requested to use the information with due caution and crosscheck with other sources. This document is not, and should not be construed as an offer to sell or buy any commodities. This document may not be reproduced, distributed or published without the express consent of SFAC



