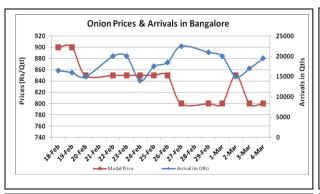
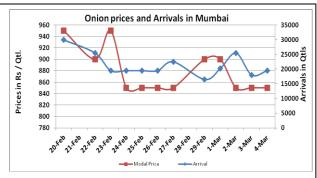
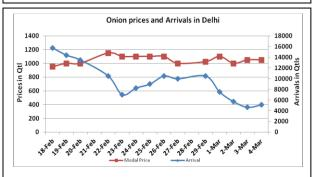
Onion Fundamentals:

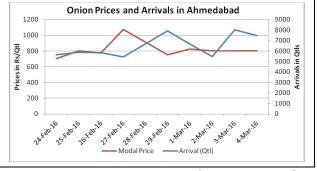
- In Maharashtra, as per State Government Rabi acreage is expected to be 192802 hectares. Rabi crop is
 expected to arrive in market after mid March though smaller quantity has already started arriving in
 market.
- In M.P, fresh crop is arriving in market from local region only. According to trade sources both kharif and Rabi acreage is higher this year compared to corresponding year's area.
- In Lasalgaon during the week period prices are trading near Rs 700/ quintal compared to corresponding year Rs 1233/ qtl during same period.
- In Delhi, modal prices are trading near Rs 900/ quintal compared to corresponding year's Rs 1450/ quintal during same period.

Onion wholesale Prices & Arrivals in Producing & Consumption Centers









(Source: AGRIWATCH)

Note: The above graph is made on data collected by Agriwatch through private sources because Agmarknet data are not consistent and lots of gaps in reporting.

Onion Prices & Arrivals in Major Mandis as on 04. Mar. 2016

Mandis	Lasalgaon	Pimpalgaon	Niphad	Pune	Indore	Delhi	Bangalore
Price (Rs/Qtl)	600-900	700-900	Closed	800-900	1	800-1300	500-1100
Arrivals (Qtl)	13000	6000	Closed	20000	-	5100	19500

Onion Prices & Arrivals in Major Mandis as on 03.Mar.2016

Mandis	Lasalgaon	Pimpalgaon	Niphad	Pune	Indore	Delhi	Bangalore
Price (Rs/Qtl)	600-900	700-800	300-730	700-1000	-	900-1200	500-1100
Arrivals (Qtl)	13000	7000	6000	15000	-	4650	17000

(Source: AGRIWATCH)





Market Intelligence System

Daily Onion Report

5 March. 2016

Wholesale and Retail Prices in Major Markets:

Wholesale Prices										Retail Prices	
Prices in Rs/Quintal	04.Mar.2016#			03.Mar.2016#			Agmarknet 03.Mar.2016*			Consumer Affairs 04 Mar.	Consumer Affairs 04 Mar.
Market	Min.	Max.	Modal	Min.	Max.	Modal	Min.	Max.	Modal	Modal	Modal Price
Dalle:	Price	Price	Price	Price	Price	Price	Price	Price	Price	Price	2000
Delhi	800	1300	1050	900	1200	1050	550	1250	889	875	2600
Lasalgaon	600	900	700	600	900	700	-	-	-	-	-
Pimpalgaon	700	900	800	700	800	750	-	-	-	-	-
Pune	800	900	800	700	1000	800	-	-	-	-	-
Mumbai	700	1000	850	700	1000	850	700	1050	900	775	1700
Indore	-	-	-	-	-	-	-	-	-	900	1100
Bangalore	500	1100	800	500	1100	800	800	1150	975	-	-
Ahmednagar	800	900	850	800	900	850	-	-	-	-	-
Solapur	200	1000	700	200	1000	700	100	1000	500	-	-

(Source: #Agriwatch,*Agmarknet)

Onion Arrivals in Major Markets:

Arrivals in Qtls	Ahmedabad	Pune	Mumbai	Delhi	Indore	Bangalore	Ahmednagar	Solapur
04 th Feb*	7477	20000	19500	5100	-	19500	20000	12500
03 rd Feb*	8020	15000	18000	4650	-	17000	20000	12000
04 th Feb#	8020	-	10400	3526	-	17440	-	16000

(Source: *Agriwatch, # Agmarknet)

Disclaime

The information contained in this document has been compiled by Agriwatch from sources believed to be reliable, such as NHB, Agmarknet, etc. and directly from traders in mandis. However, users of this data are requested to use the information with due caution and crosscheck with other sources. This document is not, and should not be construed as an offer to sell or buy any commodities. This document may not be reproduced, distributed or published without the express consent of SFAC



