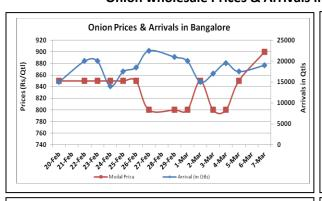
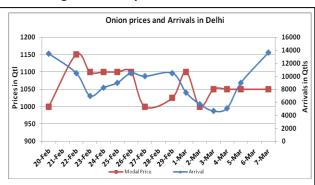
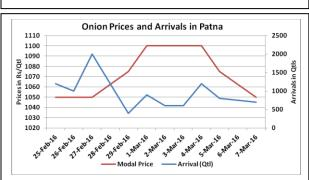
Onion Fundamentals:

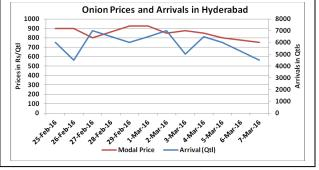
- In Maharashtra, as per State Government Rabi acreage is expected to be 192802 hectares. Full fledge
 Rabi crop is expected to arrive in market after mid March though smaller quantity already arriving in
 market.
- In M.P, fresh crop is arriving in market from local region only. According to trade sources Rabi acreage is higher this year compared to corresponding year's 91387 hectares.
- In Karnataka, 17722 hectares of area is sown in Rabi season compared to corresponding seasons 19286 hectares last year.
- Across the country onion prices are ruling on lower side due to continuous arrival of late kharif crop and smaller quantity of Rabi crop from producing regions.

Onion wholesale Prices & Arrivals in Producing & Consumption Centers









(Source: AGRIWATCH)

Note: The above graph is made on data collected by Agriwatch through private sources because Agmarknet data are not consistent and lots of gaps in reporting.

Onion Prices & Arrivals in Major Mandis as on 07. Mar. 2016

Mandis	Lasalgaon	Pimpalgaon	Niphad	Pune	Indore	Delhi	Bangalore
Price (Rs/Qtl)	Closed	Closed	Closed	700-1000	Closed	800-1300	500-1300
Arrivals (Qtl)	Closed	Closed	Closed	18750	Closed	13650	19000

Onion Prices & Arrivals in Major Mandis as on 05.Mar.2016

Mandis	Lasalgaon	Pimpalgaon	Niphad	Pune	Indore	Delhi	Bangalore
Price (Rs/Qtl)	Closed	Closed	150-800	Closed	Closed	900-1200	500-1200
Arrivals (Qtl)	Closed	Closed	5000	Closed	Closed	9000	17500

(Source: AGRIWATCH)





Market Intelligence System

Wholesale and Retail Prices in Major Markets:

Wholesale Prices										Retail Prices	
Prices in Rs/Quintal	07.Mar.2016#			05.Mar.2016#			Agmarknet 05.Mar.2016*			Consumer Affairs 07 Mar.	Consumer Affairs 07 Mar.
Market	Min. Price	Max. Price	Modal Price	Min. Price	Max. Price	Modal Price	Min. Price	Max. Price	Modal Price	Modal Price	Modal Price
Delhi	800	1300	1050	900	1200	1050	-	-	-	925	2600
Lasalgaon	Closed	Closed	Closed	Closed	Closed	Closed	-	-	-	-	-
Pimpalgaon	Closed	Closed	Closed	Closed	Closed	Closed	-	-	-	-	-
Pune	700	1000	800	Closed	Closed	Closed	-	-	-	-	-
Mumbai	Closed	Closed	Closed	600	900	750	700	1050	900	NR	2000
Indore	Closed	Closed	Closed	Closed	Closed	Closed	-	-	-	900	1100
Bangalore	500	1300	900	500	1200	850	800	1100	950	-	-
Ahmednagar	Closed	Closed	Closed	750	850	800	-	-	-	-	-
Solapur	Closed	Closed	Closed	200	1000	700	100	1100	500	-	-

(Source: #Agriwatch,*Agmarknet)

Onion Arrivals in Major Markets:

Arrivals in Qtls	Ahmedabad	Pune	Mumbai	Delhi	Indore	Bangalore	Ahmednagar	Solapur		
07 th Feb*	Closed	18750	Closed	13650	Closed	19000	Closed	Closed		
05 th Feb*	6584	Closed	30000	9000	Closed	17500	17000	12000		
05 th Feb#	6584	-	13550	-	-	20350	-	16630		

(Source: *Agriwatch, # Agmarknet)

Disclaimer

The information contained in this document has been compiled by Agriwatch from sources believed to be reliable, such as NHB, Agmarknet, etc. and directly from traders in mandis. However, users of this data are requested to use the information with due caution and crosscheck with other sources. This document is not, and should not be construed as an offer to sell or buy any commodities. This document may not be reproduced, distributed or published without the express consent of SFAC



