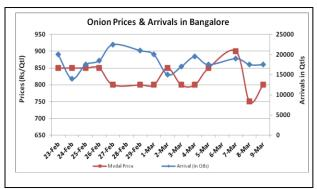
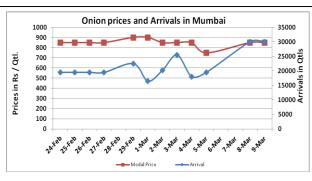
#### **Onion Fundamentals:**

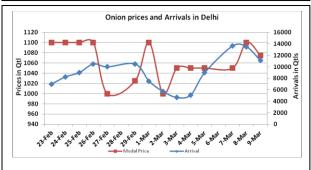
- In Delhi, modal prices are trading at Rs 1050 quintal compared to prices of Rs 1500/ quintal during corresponding month of 2015.
- In M.P, fresh crop is arriving in market from local region only. According to trade sources Rabi acreage is higher this year compared to corresponding year's 91387 hectares.
- In A.P, total targeted area for Rabi season is approximately is 5054 hectares. As on 09.03 .2016, approximately 6188 hectare of area is sown compared to corresponding year's area 3549 hectares.
- In Maharashtra, as per State Government Rabi acreage is expected to be 192802 hectares. Full fledge
  Rabi crop is expected to arrive in market after mid March though smaller quantity already arriving in
  market.

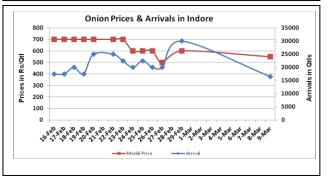
### •

## Onion wholesale Prices & Arrivals in Producing & Consumption Centers









(Source: AGRIWATCH)

Note: The above graph is made on data collected by Agriwatch through private sources because Agmarknet data are not consistent and lots of gaps in reporting.

### Onion Prices & Arrivals in Major Mandis as on 09. Mar. 2016

Mandis	Lasalgaon	Pimpalgaon	Niphad	Pune	Indore	Delhi	Bangalore
Price (Rs/Qtl)	600-850	Closed	Closed	700-950	400-800	900-1250	500-1100
Arrivals (Qtl)	11000	Closed	Closed	13500	16500	11100	17500

Onion Prices & Arrivals in Major Mandis as on 08.Mar.2016

Mandis	Lasalgaon	Pimpalgaon	Niphad	Pune	Indore	Delhi	Bangalore	
Price (Rs/Qtl)	600-800	750-850	150-800	700-900	Closed	900-1300	500-1000	
Arrivals (Qtl)	12000	10000	5000	26250	Closed	13500	17500	

(Source: AGRIWATCH)





# **Market Intelligence System**

Wholesale and Retail Prices in Major Markets:

	result und		<b>,</b>								
Wholesale Prices										Retail Prices	
Prices in Rs/Quintal	09.Mar.2016#			08.Mar.2016#			Agmarknet 08.Mar.2016*			Consumer Affairs 09 Mar.	Consumer Affairs 09 Mar.
Market	Min.	Max.	Modal	Min.	Max.	Modal	Min.	Max.	Modal	Modal	Modal Price
- Iviai ket	Price	Price	Price	Price	Price	Price	Price	Price	Price	Price	
Delhi	900	1250	1075	900	1300	1100	550	1250	932	975	2600
Lasalgaon	600	850	700	600	800	700	500	809	701	-	-
Pimpalgaon	Closed	Closed	Closed	750	850	800	-	-	-	-	-
Pune	700	950	800	700	900	800	500	900	700	-	-
Mumbai	700	1000	850	700	1000	850	650	1000	850	825	2000
Indore	400	800	550	Closed	Closed	Closed	-	-	-	1000	1200
Bangalore	500	1100	800	500	1000	750	800	1100	950	-	-
Ahmednagar	750	850	800	750	850	800	-	-	-	-	-
Solapur	200	900	550	300	800	600	100	1000	500	-	-

(Source: #Agriwatch,\*Agmarknet)

#### **Onion Arrivals in Major Markets:**

omon rumano managar managar									
Arrivals in Qtls	Ahmedabad	Pune	Mumbai	Delhi	Indore	Bangalore	Ahmednagar	Solapur	
09 <sup>th</sup> Feb*	4526	13500	21000	11100	16500	17500	17000	12000	
08 <sup>th</sup> Feb*	9527	26250	30000	13500	Closed	17500	17000	10000	
08 <sup>th</sup> Feb#	9527	18150	13950	14847	-	38220	-	19160	

(Source: \*Agriwatch, # Agmarknet)

#### Disclaimer

The information contained in this document has been compiled by Agriwatch from sources believed to be reliable, such as NHB, Agmarknet, etc. and directly from traders in mandis. However, users of this data are requested to use the information with due caution and crosscheck with other sources. This document is not, and should not be construed as an offer to sell or buy any commodities. This document may not be reproduced, distributed or published without the express consent of SFAC



