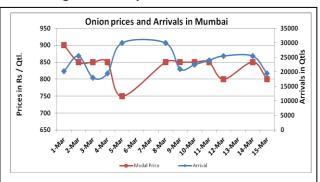
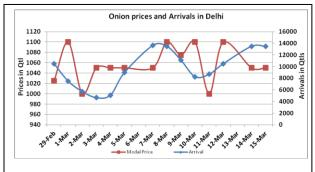
Onion Fundamentals:

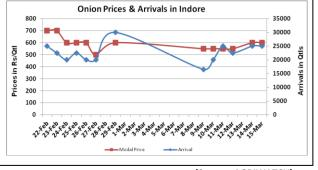
- In Delhi, modal prices are trading at Rs 1062/ quintal compared to prices of 2015, Rs 1625/ quintal during corresponding month of 2015.
- In Maharashtra, Rabi acreage is higher and expected to be 1.90 lakh hectares compared to corresponding year of 2014, 1.85 lakh hectares.
- All India Rabi Production is estimated to be 105-110 lakh tons compared to corresponding season of 2014-15, 103.76 lakh tons.
- In Lasalgaon, fresh crop has started arriving in market and prices are trading in the range of Rs 600-Rs 900/ quintal compared to corresponding year of 2015, Rs 1350/ quintal during same period.

Onion wholesale Prices & Arrivals in Producing & Consumption Centers









(Source: AGRIWATCH)

Note: The above graph is made on data collected by Agriwatch through private sources because Agmarknet data are not consistent and lots of gaps in reporting.

Onion Prices & Arrivals in Major Mandis as on 15. Mar. 2016

Mandis		Lasalgaon	Pimpalgaon	Niphad	Pune	Indore	Delhi	Bangalore
Price (Rs/C	tl)	600-800	650-700	Closed	500-900	300-800	800-1200	500-1000
Arrivals (Qt)	12000	8000	Closed	18750	25000	13500	26500

Onion Prices & Arrivals in Major Mandis as on 14.Mar.2016

Mandis Lasalgaon		Pimpalgaon	Niphad	Pune	Indore	Delhi	Bangalore
Price (Rs/Qtl)	500-800	650-750	300-650	600-900	300-900	900-1250	500-1000
Arrivals (Qtl)	12000	10000	8000	12750	25000	13500	30000

(Source: AGRIWATCH)





Market Intelligence System

Daily Onion Report

16 March. 2016

Wholesale and Retail Prices in Major Markets:

Wholesale Prices									Retail Prices		
Prices in Rs/Quintal	15.Mar.2016#			14.Mar.2016#			Agmarknet 14.Mar.2016*			Consumer Affairs 15 Mar.	Consumer Affairs 15 Mar.
Market	Min. Price	Max. Price	Modal Price	Min. Price	Max. Price	Modal Price	Min. Price	Max. Price	Modal Price	Modal Price	Modal Price
Delhi	800	1200	1050	900	1250	1050	-	-	-	975	2400
Lasalgaon	600	800	700	500	800	700	500	799	700	-	-
Pimpalgaon	650	700	670	650	750	670	-	-	-	-	-
Pune	500	900	700	600	900	750	-	-	-	-	-
Mumbai	700	900	800	700	1000	850	650	950	800	900	2300
Indore	300	800	600	300	900	600	-	-	-	1000	1200
Bangalore	500	1000	750	500	1000	750	700	1000	850	-	-
Ahmednagar	700	800	750	700	800	750	-	-	-	-	-
Solapur	200	800	500	300	800	550	100	925	450	-	-

(Source: #Agriwatch,*Agmarknet)

Onion Arrivals in Major Markets:

Arrivals in Qtls	Ahmedabad	Pune	Mumbai	Delhi	Indore	Bangalore	Ahmednagar	Solapur
15 th Feb*	7110	18750	19500	13500	25000	26500	12500	15000
14 th Feb*	7630	12750	25500	13500	25000	30000	12500	15000
14 th Feb#	7633	-	13500	-	-	53990	-	22680

(Source: *Agriwatch, # Agmarknet)

Disclaimer

The information contained in this document has been compiled by Agriwatch from sources believed to be reliable, such as NHB, Agmarknet, etc. and directly from traders in mandis. However, users of this data are requested to use the information with due caution and crosscheck with other sources. This document is not, and should not be construed as an offer to sell or buy any commodities. This document may not be reproduced, distributed or published without the express consent of SFAC



