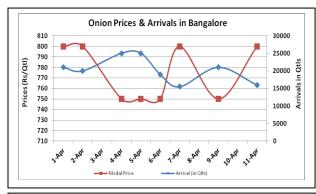
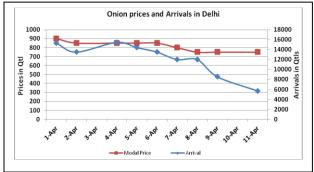
Onion Fundamentals:

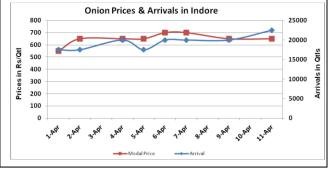
- In Maharashtra, Rabi acreage is higher and expected to be 1.90 lakh hectares compared to corresponding year of 2014, 1.85 lakh hectares.
- In Madhya Pradesh Rabi onion acreage is expected to be higher by 53.03% against last year acreage of 91387 hectares. This year Rabi acreage estimate is approximately 139849.53 hectares.
- In Delhi, modal prices are trading in the range of Rs 800/ quintal compared to Rs 1450/ quintal in corresponding year of 2015.
- In Bangalore, onion is arriving in market from Maharashtra and local region. Prices are trading in the range of Rs 500-Rs 1000/ quintal.

Onion wholesale Prices & Arrivals in Producing & Consumption Centers









(Source: AGRIWATCH)

Note: The above graph is made on data collected by Agriwatch through private sources because Agmarknet data are not consistent and lots of gaps in reporting.

Onion Prices & Arrivals in Major Mandis as on 11. April. 2016

Mandis	Lasalgaon	Pimpalgaon	Niphad	Pune	Indore	Delhi	Bangalore
Price (Rs/Qtl)	500-850	750-850	300-811	650-900	500-800	500-1000	500-1100
Arrivals (Qtl)	9000	8000	3000	10500	22500	5700	16000

Onion Prices & Arrivals in Major Mandis as on 09.April.2016

Mandis	Lasalgaon	Pimpalgaon Niphad		Pune	Indore	Delhi	Bangalore
Price (Rs/Qtl)	Closed	Closed	Closed	Closed	500-800	500-1000	500-1000
Arrivals (Qtl)	Closed	Closed	Closed	Closed	20000	8550	21000

(Source: AGRIWATCH)





Market Intelligence System

Daily Onion Report 12th April. 2016

Wholesale and Retail Prices in Major Markets:

Wholesale Prices									Retail Prices		
Prices in Rs/Quintal	11.April.2016#			09.April.2016#			Agmarknet 09.April.2016*			Consumer Affairs 11 April.	Consumer Affairs 11 April.
Market	Min. Price	Max. Price	Modal Price	Min. Price	Max. Price	Modal Price	Min. Price	Max. Price	Modal Price	Modal Price	Modal Price
Delhi	500	1000	750	500	1000	750	500	1125	813	825	2300
Lasalgaon	500	850	675	Closed	Closed	Closed	-	-	-	-	-
Pimpalgaon	750	850	800	Closed	Closed	Closed	450	880	651	-	-
Pune	650	900	775	Closed	Closed	Closed	-	-	-	-	-
Mumbai	700	900	800	700	900	800	700	1000	750	875	2000
Indore	500	800	650	500	800	650	100	800	500	1100	1300
Bangalore	500	1100	800	500	1000	750	-	-	-	NR	NR
Ahmednagar	500	900	600	600	800	700	100	975	625	-	-
Solapur	200	800	600	200	800	600	100	1100	500	-	-

(Source: #Agriwatch,*Agmarknet)

Onion Arrivals in Major Markets:

Arrivals in Qtls	Ahmedabad	Pune	Mumbai	Delhi	Indore	Bangalore	Ahmednagar	Solapur
11 th Apr*	7256	10500	22500	5700	22500	16000	20000	14000
09 th Apr*	NR	Closed	33000	8550	20000	21000	15000	14500
09 th Apr#	10746	-	16700	7497	9420	-	22610	8890

(Source: *Agriwatch, # Agmarknet)

Disclaime

The information contained in this document has been compiled by Agriwatch from sources believed to be reliable, such as NHB, Agmarknet, etc. and directly from traders in mandis. However, users of this data are requested to use the information with due caution and crosscheck with other sources. This document is not, and should not be construed as an offer to sell or buy any commodities. This document may not be reproduced, distributed or published without the express consent of SFAC



