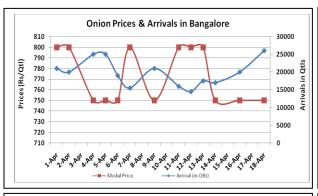
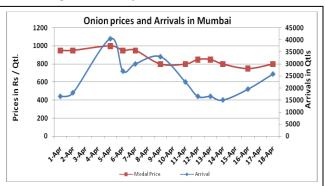
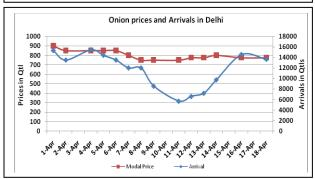
### **Onion Fundamentals:**

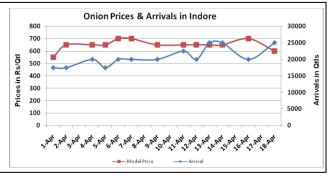
- Increasing onion supply reported in spot market on Monday. Onion prices slightly reported down in Indore market.
- In Mumbai market Onion supply increased by 6300 qtls on Monday.
- In Delhi, modal prices are trading in the range of Rs 771/ quintal compared to Rs 1450/ quintal in corresponding year of 2015.
- In Maharashtra, Rabi acreage is higher and expected to be 1.90 lakh hectares compared to corresponding year of 2014, 1.85 lakh hectares.
- In Madhya Pradesh Rabi onion acreage is expected to be higher by 53.03% against last year acreage of 91387 hectares. This year Rabi acreage estimate is approximately 139849.53 hectares.
- In Bangalore, onion is arriving in market from Maharashtra and local region. Prices are trading in the range of Rs 500-Rs 1000/ quintal.

## Onion wholesale Prices & Arrivals in Producing & Consumption Centers









(Source: AGRIWATCH)

Note: The above graph is made on data collected by Agriwatch through private sources because Agmarknet data are not consistent and lots of gaps in reporting.

### Onion Prices & Arrivals in Major Mandis as on 18. April. 2016

Mandis	Lasalgaon	Pimpalgaon	Niphad	Pune	Indore	Delhi	Bangalore	
Price (Rs/Qtl)	500-850	750-950	300-810	500-850	300-900	500-1050	500-1000	
Arrivals (Qtl)	12000	12000	3800	13500	25000	13650	26000	

Onion Prices & Arrivals in Major Mandis as on 16.April.2016

ement need a furrous in major manais as on zentpinizozo										
Mandis	Lasalgaon	Pimpalgaon	Niphad	Pune	Pune Indore		Bangalore			
Price (Rs/Qtl)	Closed	Closed	300-850	Closed	600-800	500-1050	500-1000			
Arrivals (Qtl)	Closed	Closed	3000	Closed	20000	14550	20000			

(Source: AGRIWATCH)





# **Market Intelligence System**

## Wholesale and Retail Prices in Major Markets:

Wholesale Prices									Retail Prices		
Prices in Rs/Quintal	18.April.2016#			16.April.2016#			Agmarknet 16.April.2016*			Consumer Affairs 18 April.	Consumer Affairs 18 April.
Market	Min. Price	Max. Price	Modal Price	Min. Price	Max. Price	Modal Price	Min. Price	Max. Price	Modal Price	Modal Price	Modal Price
Delhi	500	1050	775	500	1050	775	-	-	-	800	2300
Lasalgaon	500	850	675	Closed	Closed	Closed	300	885	775	-	-
Pimpalgaon	750	950	850	Closed	Closed	Closed	-	-	-	-	-
Pune	500	850	675	Closed	Closed	Closed	-	-	-	-	-
Mumbai	700	900	800	600	900	750	600	1000	750	800	1700
Indore	300	900	600	600	800	700	-	-	-	1100	1300
Bangalore	500	1000	750	500	1000	750	600	900	800	1200	1600
Ahmednagar	200	800	525	200	850	525	-	-	-	-	-
Solapur	200	800	500	200	900	550	100	950	450	-	-

(Source: #Agriwatch,\*Agmarknet)

## **Onion Arrivals in Major Markets:**

Arrivals in Qtls	Ahmedabad	Pune	Mumbai	Delhi	Indore	Bangalore	Ahmednagar	Solapur
18 <sup>th</sup> Apr*	5203	13500	25800	13650	25000	26000	20000	15000
16 <sup>th</sup> Apr*	NR	Closed	19500	14550	20000	20000	15000	12800
16 <sup>th</sup> Apr#	4885	ı	10400	ı	ı	21000	-	15480

(Source: \*Agriwatch, # Agmarknet)

#### Disclaime

The information contained in this document has been compiled by Agriwatch from sources believed to be reliable, such as NHB, Agmarknet, etc. and directly from traders in mandis. However, users of this data are requested to use the information with due caution and crosscheck with other sources. This document is not, and should not be construed as an offer to sell or buy any commodities. This document may not be reproduced, distributed or published without the express consent of SFAC



