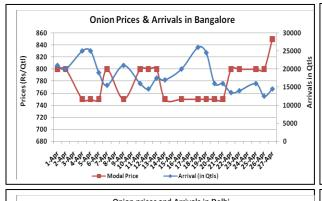
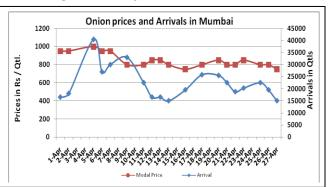
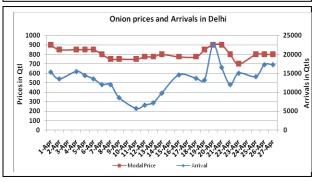
### **Onion Fundamentals:**

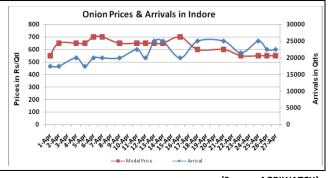
- Mixed sentiment witnessed in Onion major spot market on Wednesday. Onion supply reported down today.
- Onion supply in Bangalore market reported around 102500 quintals during the week.
- In Bangalore, onion is arriving in market from Maharashtra and local region. Prices are trading in the range of Rs 750-Rs 850/ quintal.
- Average Rabi onion yield in 2015-16 is estimated to be 23.91 ton/Ha against last year's average of 20.6 ton/Ha. Yield is expected higher due to favorable weather conditions, availability of water and lower pest attack as compared to previous year.
- In Madhya Pradesh Rabi onion acreage is expected to be higher by 53.03% against last year acreage of 91387 hectares. This year Rabi acreage estimate is approximately 139849.53 hectares.
- Acreage is increased due to higher onion prices last year, good weather condition and re-sowing of onion after soybean crop was damaged.

### Onion wholesale Prices & Arrivals in Producing & Consumption Centers









(Source: AGRIWATCH)

Note: The above graph is made on data collected by Agriwatch through private sources because Agmarknet data are not consistent and lots of gaps in reporting.

### Onion Prices & Arrivals in Major Mandis as on 27. April. 2016

Mandis	Lasalgaon	Pimpalgaon	Niphad	Pune	Indore	Delhi	Bangalore
Price (Rs/Qtl)	500-800	770-950	300-752	600-900	300-800	500-1050	500-1200
Arrivals (Qtl)	15000	9000	3000	10500	22500	17250	14500

Onion Prices & Arrivals in Major Mandis as on 26.April.2016

Mandis	Lasalgaon	asalgaon Pimpalgaon		Pune	Indore	Delhi	Bangalore
Price (Rs/Qtl)	500-800	750-950	300-750	600-800	300-800	500-1000	500-1100
Arrivals (Qtl)	13000	12000	3000	10500	22500	17250	12500

(Source: AGRIWATCH)





# **Market Intelligence System**

28 April. 2016

## Wholesale and Retail Prices in Major Markets:

Wholesale Prices									Retail Prices		
Prices in Rs/Quintal	27.April.2016#			26.April.2016#			Agmarknet 26.April.2016*			Consumer Affairs 27 April.	Consumer Affairs 27 April.
Market	Min. Price	Max. Price	Modal Price	Min. Price	Max. Price	Modal Price	Min. Price	Max. Price	Modal Price	Modal Price	Modal Price
Delhi	500	1050	800	500	1000	800	450	1063	783	800	2200
Lasalgaon	500	800	650	500	800	650	350	860	750	-	-
Pimpalgaon	770	950	760	750	950	750	-	-	-	-	-
Pune	600	900	750	600	800	700	500	900	800	-	-
Mumbai	700	800	750	700	900	800	700	1050	850	875	1900
Indore	300	800	550	300	800	550	100	750	500	1100	1300
Bangalore	500	1200	850	500	1100	800	600	900	750	1200	1600
Ahmednagar	200	850	700	200	850	700	-	-	-	-	-
Solapur	200	1000	600	200	1000	600	100	1060	500	-	-

(Source: #Agriwatch,\*Agmarknet)

## **Onion Arrivals in Major Markets:**

Arrivals in Qtls	Ahmedabad	Pune	Mumbai	Delhi	Indore	Bangalore	Ahmednagar	Solapur
27 Apr*	10204	10690	9250	14473	8325	13010	-	12540
26 Apr*	6322	10500	19500	17250	22500	12500	20000	12000
26 Apr#	10200	10500	15000	17250	22500	14500	20000	10000

(Source: \*Agriwatch, # Agmarknet)

#### Disclaime

The information contained in this document has been compiled by Agriwatch from sources believed to be reliable, such as NHB, Agmarknet, etc. and directly from traders in mandis. However, users of this data are requested to use the information with due caution and crosscheck with other sources. This document is not, and should not be construed as an offer to sell or buy any commodities. This document may not be reproduced, distributed or published without the express consent of SFAC



