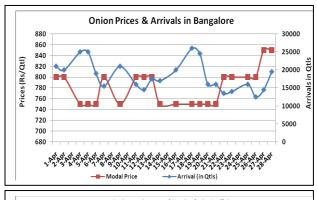
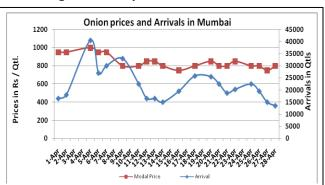
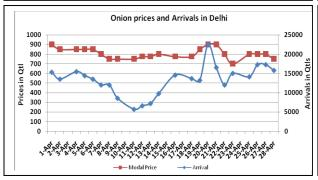
### **Onion Fundamentals:**

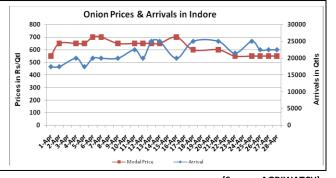
- Continue mixed sentiment witnessed in Onion major spot market on Thursday. Onion supply reported down today.
- Onion supply in Bangalore market reported around 102500 quintals during the week.
- In Madhya Pradesh Rabi onion acreage is expected to be higher by 53.03% against last year acreage of 91387 hectares. This year Rabi acreage estimate is approximately 139849.53 hectares.
- Acreage is increased due to higher onion prices last year, good weather condition and re-sowing of onion after soybean crop was damaged.
- In Bangalore, onion is arriving in market from Maharashtra and local region. Prices are trading in the range of Rs 750-Rs 850/ quintal.
- Average Rabi onion yield in 2015-16 is estimated to be 23.91 ton/Ha against last year's average of 20.6 ton/Ha. Yield is expected higher due to favorable weather conditions, availability of water and lower pest attack as compared to previous year.

### Onion wholesale Prices & Arrivals in Producing & Consumption Centers









(Source: AGRIWATCH)

Note: The above graph is made on data collected by Agriwatch through private sources because Agmarknet data are not consistent and lots of gaps in reporting.

### Onion Prices & Arrivals in Major Mandis as on 28. April. 2016

Mandis	Lasalgaon	Pimpalgaon	Niphad	Pune	Indore	Delhi	Bangalore	
Price (Rs/Qtl)	600-900	800-1000	300-800	600-900	300-800	500-1000	500-1200	
Arrivals (Qtl)	12000	10000	3000	11250	22500	15750	19500	

Onion Prices & Arrivals in Major Mandis as on 27.April.2016

Mandis	Lasalgaon	Pimpalgaon	Niphad	Pune	Indore	Delhi	Bangalore
Price (Rs/Qtl)	500-800	770-950	300-752	600-900	300-800	500-1050	500-1200
Arrivals (Qtl)	15000	9000	3000	10500	22500	17250	14500

(Source: AGRIWATCH)





## **Market Intelligence System**

# **Daily Onion Report**

29 April. 2016

## Wholesale and Retail Prices in Major Markets:

Wholesale Prices										Retail Prices	
Prices in Rs/Quintal	28.April.2016#			27.April.2016#			Agmarknet 27.April.2016*			Consumer Affairs 28 April.	Consumer Affairs 28 April.
Market	Min. Price	Max. Price	Modal Price	Min. Price	Max. Price	Modal Price	Min. Price	Max. Price	Modal Price	Modal Price	Modal Price
Delhi	500	1000	750	500	1050	800	450	1063	783	800	2200
Lasalgaon	600	900	750	500	800	650	-	-	-	-	-
Pimpalgaon	800	1000	750	770	950	760	-	-	-	-	-
Pune	600	900	750	600	900	750	400	900	700	-	-
Mumbai	700	900	800	700	800	750	750	1100	950	925	1900
Indore	300	800	550	300	800	550	-	-	-	1100	1300
Bangalore	500	1200	850	500	1200	850	700	1050	875	1200	1600
Ahmednagar	200	900	550	200	850	700	-	-	-	-	-
Solapur	200	1000	600	200	1000	600	100	1050	500	-	-

(Source: #Agriwatch,\*Agmarknet)

### **Onion Arrivals in Major Markets:**

Arrivals in Qtls	Ahmedabad	Pune	Mumbai	Delhi	Indore	Bangalore	Ahmednagar	Solapur
28 Apr*	6871	11250	13500	15750	22500	19500	12500	10000
27 Apr*	10204	10690	9250	14473	8325	13010	-	12540
27 Apr#	5629	9250	7750	14584	-	15130	-	8480

(Source: \*Agriwatch, # Agmarknet)

#### Disclaime

The information contained in this document has been compiled by Agriwatch from sources believed to be reliable, such as NHB, Agmarknet, etc. and directly from traders in mandis. However, users of this data are requested to use the information with due caution and crosscheck with other sources. This document is not, and should not be construed as an offer to sell or buy any commodities. This document may not be reproduced, distributed or published without the express consent of SFAC



