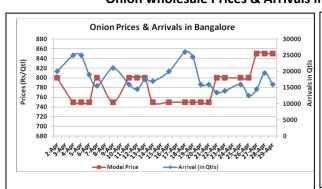
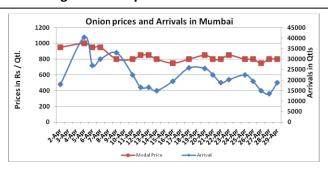
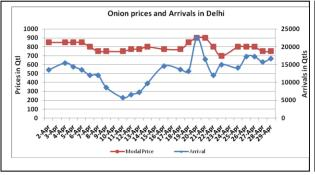
Onion Fundamentals:

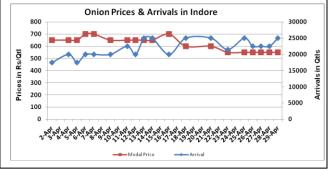
- In Madhya Pradesh Rabi onion acreage is expected to be higher by 53.03% against last year acreage of 91387 hectares. This year Rabi acreage estimate is approximately 139849.53 hectares.
- Acreage is increased due to higher onion prices last year, good weather condition and re-sowing of onion after soybean crop was damaged.
- In Bangalore, onion is arriving in market from Maharashtra and local region. Modal prices are trading in the range of Rs 800-Rs 850/ quintal.
- In Maharashtra, average Rabi onion yield in 2015-16 is estimated to be 23.91 ton/Ha against last year's average of 20.6 ton/Ha. Yield is expected higher due to favorable weather conditions, availability of water and lower pest attack as compared to previous year.

Onion wholesale Prices & Arrivals in Producing & Consumption Centers









(Source: AGRIWATCH)

Note: The above graph is made on data collected by Agriwatch through private sources because Agmarknet data are not consistent and lots of gaps in reporting.

Onion Prices & Arrivals in Major Mandis as on 29. April. 2016

Mandis	Lasalgaon	Pimpalgaon	Niphad	Pune	Indore	Delhi	Bangalore
Price (Rs/Qtl)	700-1000	750-900	Closed	700-900	300-800	500-1000	500-1200
Arrivals (Qtl)	11000	11000	Closed	12000	25000	16650	16000

Onion Prices & Arrivals in Major Mandis as on 28.April.2016

Mandis	Lasalgaon	Pimpalgaon	Niphad	Pune	Indore	Delhi	Bangalore
Price (Rs/QtI)	600-900	800-1000	300-800	600-900	300-800	500-1000	500-1200
Arrivals (Qtl)	12000	10000	3000	11250	22500	15750	19500

(Source: AGRIWATCH)

Wholesale and Retail Prices in Major Markets:

Wholesale Prices Re	Retail Prices
---------------------	---------------





Market Intelligence System

Daily Onion Report

30 April. 2016

Prices in Rs/Quintal	29.April.2016#		28.April.2016#			Agmarknet 28.April.2016*			Consumer Affairs 29 April.	Consumer Affairs 29 April.	
Market	Min.	Max.	Modal	Min.	Max.	Modal	Min.	Max.	Modal	Modal	Modal Price
iviaiket	Price	Price	Price	Price	Price	Price	Price	Price	Price	Price	
Delhi	500	1000	750	500	1000	750	450	1063	783	775	2100
Lasalgaon	700	1000	850	600	900	750	350	865	725	-	-
Pimpalgaon	750	900	825	800	1000	750	-	-	-	-	-
Pune	700	900	800	600	900	750	500	900	800	-	-
Mumbai	700	900	800	700	900	800	700	1000	850	850	1800
Indore	300	800	550	300	800	550	100	800	500	1100	1300
Bangalore	500	1200	850	500	1200	850	700	1050	875	1100	1500
Ahmednagar	500	1200	850	200	900	550	-	-	-	-	-
Solapur	200	1000	600	200	1000	600	100	1100	500	-	-

(Source: #Agriwatch,*Agmarknet)

Onion Arrivals in Major Markets:

Onion Annual in major markets.									
Arrivals in Qtls	Ahmedabad	Pune	Mumbai	Delhi	Indore	Bangalore	Ahmednagar	Solapur	
29 Apr*	6129	12000	18750	16650	25000	16000	NA	20000	
28 Apr*	6871	11250	13500	15750	22500	19500	12500	10000	
28 Apr#	6871	11130	6550	12913	10900	19710	-	12890	

(Source: *Agriwatch, # Agmarknet)

Disclaimer

The information contained in this document has been compiled by Agriwatch from sources believed to be reliable, such as NHB, Agmarknet, etc. and directly from traders in mandis. However, users of this data are requested to use the information with due caution and crosscheck with other sources. This document is not, and should not be construed as an offer to sell or buy any commodities. This document may not be reproduced, distributed or published without the express consent of SFAC



