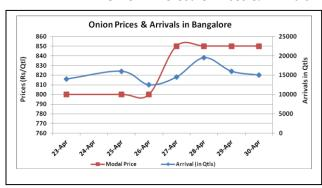
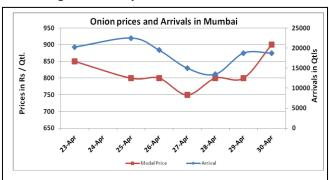
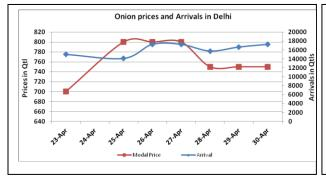
Onion Fundamentals:

- In Madhya Pradesh Rabi onion acreage is expected to be higher by 53.03% against last year acreage of 91387 hectares. This year Rabi acreage estimate is approximately 139849.53 hectares.
- In M.P, acreage is increased due to higher onion prices last year, good weather condition and re-sowing of onion after soybean crop was damaged.
- In Delhi, modal onion prices are trading in a range of Rs 775/ quintal compared to Rs 1295/ quintal in corresponding year of 2015.
- In Bangalore onion is arriving in market from local region and Maharashtra region. Modal prices are trading in a range of Rs 833/ quintal compared to Rs 1340/ quintal in corresponding year of 2015.

Onion wholesale Prices & Arrivals in Producing & Consumption Centers









(Source: AGRIWATCH)

Note: The above graph is made on data collected by Agriwatch through private sources because Agmarknet data are not consistent and lots of gaps in reporting.

Onion Prices & Arrivals in Major Mandis as on 30. April. 2016

Mandis	Lasalgaon	Pimpalgaon	Niphad	Pune	Indore	Delhi	Bangalore
Price (Rs/Qtl)	Closed	Closed	300-715	Closed	300-700	500-1000	500-1200
Arrivals (Qtl)	Closed	Closed	1400	Closed	25000	17250	15000

Onion Prices & Arrivals in Major Mandis as on 29. April. 2016

emon i neco a zumano m major manano ao en 25% prinze 20										
Mandis	Mandis Lasalgaon		Niphad	Pune	Indore	Delhi	Bangalore			
Price (Rs/Qtl)	700-1000	750-900	Closed	700-900	300-800	500-1000	500-1200			
Arrivals (Qtl)	11000	11000	Closed	12000	25000	16650	16000			

(Source: AGRIWATCH)





Market Intelligence System

Wholesale and Retail Prices in Major Markets:

Wholesale Prices										Retail Prices	
Prices in Rs/Quintal	30.April.2016#			29.April.2016#			Agmarknet 29.April.2016*			Consumer Affairs 29 April.	Consumer Affairs 29 April.
Market	Min. Price	Max. Price	Modal Price	Min. Price	Max. Price	Modal Price	Min. Price	Max. Price	Modal Price	Modal Price	Modal Price
Delhi	500	1000	750	500	1000	750	375	1063	779	775	2100
Lasalgaon	Closed	Closed	Closed	700	1000	850	350	934	725	-	-
Pimpalgaon	Closed	Closed	Closed	750	900	825	300	1015	600	-	-
Pune	Closed	Closed	Closed	700	900	800	400	900	800	-	-
Mumbai	700	1100	900	700	900	800	650	950	800	850	1800
Indore	300	700	500	300	800	550	100	750	500	1100	1300
Bangalore	500	1200	850	500	1200	850	700	1050	875	1100	1500
Ahmednagar	300	900	550	500	1200	850	-	-	-	-	-
Solapur	200	900	550	200	1000	600	100	1000	500	-	-

(Source: #Agriwatch,*Agmarknet)

Onion Arrivals in Major Markets:

Arrivals in Qtls	Ahmedabad	Pune	Mumbai	Delhi	Indore	Bangalore	Ahmednagar	Solapur
30 Apr*	NR	Closed	18750	17250	25000	15000	12500	13000
29 Apr*	6129	12000	18750	16650	25000	16000	NA	20000
29 Apr#	NR	17640	9800	10638	13278	16300	-	13930\$

(Source: *Agriwatch, # Agmarknet)

Disclaime

The information contained in this document has been compiled by Agriwatch from sources believed to be reliable, such as NHB, Agmarknet, etc. and directly from traders in mandis. However, users of this data are requested to use the information with due caution and crosscheck with other sources. This document is not, and should not be construed as an offer to sell or buy any commodities. This document may not be reproduced, distributed or published without the express consent of SFAC



