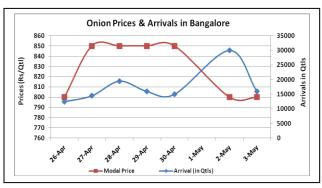
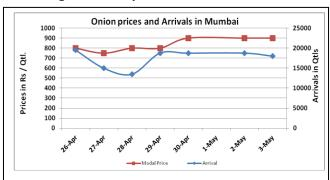
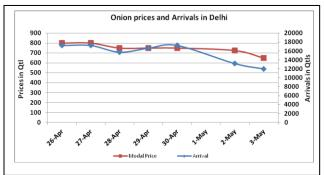
### **Onion Fundamentals:**

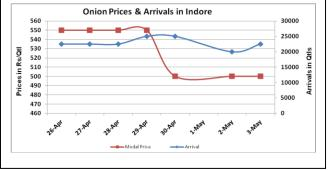
- In M.P, onion acreage is increased due to higher onion prices last year, good weather condition and resowing of onion after soybean crop was damaged.
- In Lasalgaon, modal prices are trading in the range of Rs 770/ quintal compared to Rs 1060/quintal in corresponding year of 2015 during same period.
- In Delhi, modal onion prices are trading in a range of Rs 775/ quintal compared to Rs 1295/ quintal in corresponding year of 2015.
- In Bangalore onion is arriving in market from local region and Maharashtra region. Modal prices are trading in a range of Rs 833/ quintal compared to Rs 1340/ quintal in corresponding year of 2015.

### Onion wholesale Prices & Arrivals in Producing & Consumption Centers









(Source: AGRIWATCH)

Note: The above graph is made on data collected by Agriwatch through private sources because Agmarknet data are not consistent and lots of gaps in reporting.

### Onion Prices & Arrivals in Major Mandis as on 03. May. 2016

Mandis	Lasalgaon	Pimpalgaon	Niphad	Pune	Indore	Delhi	Bangalore
Price (Rs/Qtl)	700-800	700-900	250-750	700-900	300-700	400-900	500-1100
Arrivals (Qtl)	10000	15000	4000	15000	22500	12000	16000

Onion Prices & Arrivals in Major Mandis as on 02.May.2016

• • • • • • • • • • • • • • • • • • •	· / · · · · · · · · · · · · · · · · · ·	or intrarrais as on	02a y . 2 0 2 0					
Mandis	Lasalgaon	Pimpalgaon	Niphad	Pune	Indore	Delhi	Bangalore	
Price (Rs/Qtl)	600-900	700-950	400-800	700-900	300-700	500-950	500-1100	
Arrivals (Qtl)	9000	14000	3000	13500	20000	13200	30000	

(Source: AGRIWATCH)





# **Market Intelligence System**

# Wholesale and Retail Prices in Major Markets:

	Wholesale Prices										Retail Prices
Prices in Rs/Quintal	03 May 2016#			02.May.2016#			Agmarknet 02.May.2016*			Consumer Affairs 03 May.	Consumer Affairs 03 May.
Market	Min. Price	Max. Price	Modal Price	Min. Price	Max. Price	Modal Price	Min. Price	Max. Price	Modal Price	Modal Price	Modal Price
Delhi	400	900	650	500	950	725	375	1000	721	725	2100
Lasalgaon	700	800	750	600	900	750	300	869	750	-	-
Pimpalgaon	700	900	800	700	950	800	-	-	-	-	-
Pune	700	900	800	700	900	800	-	-	-	-	-
Mumbai	700	1100	900	700	1100	900	650	950	800	800	1800
Indore	300	700	500	300	700	500	-	-	-	1100	1300
Bangalore	500	1100	800	500	1100	800	700	1050	875	1400	1800
Ahmednagar	200	900	500	200	900	500	-	-	-	-	-
Solapur	200	800	500	200	800	500	100	1000	500	-	-

(Source: #Agriwatch,\*Agmarknet)

# **Onion Arrivals in Major Markets:**

Arrivals in Qtls	Ahmedabad	Pune	Mumbai	Delhi	Indore	Bangalore	Ahmednagar	Solapur
03 May*	7692	15000	18000	12000	22500	16000	NA	15000
02 May*	7062	13500	18750	13200	20000	30000	20000	12000
02 May#	7062	-	10000	1874	-	29530	-	11760

(Source: \*Agriwatch, # Agmarknet)

#### Disclaime

The information contained in this document has been compiled by Agriwatch from sources believed to be reliable, such as NHB, Agmarknet, etc. and directly from traders in mandis. However, users of this data are requested to use the information with due caution and crosscheck with other sources. This document is not, and should not be construed as an offer to sell or buy any commodities. This document may not be reproduced, distributed or published without the express consent of SFAC



