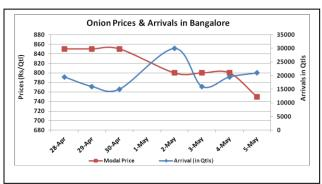
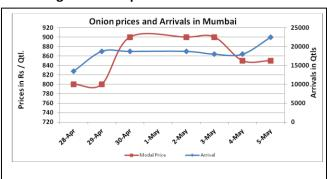
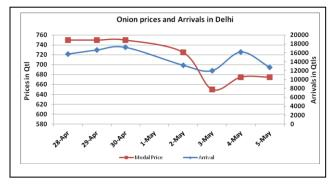
Onion Fundamentals:

- In Delhi, modal onion prices are trading in a range of Rs 775/ quintal compared to Rs 1295/ quintal in corresponding period of 2015.
- In Delhi, onion is arriving in market from Rajasthan, M.P and Maharashtra. Onion from Maharashtra is fetching maximum prices of Rs 800-Rs 950/ quintal.
- In Lasalgaon, modal prices are trading in the range of Rs 770/ quintal compared to Rs 1060/quintal in corresponding period of 2015.
- In Bangalore, onion is arriving in market from local region and Maharashtra which are contributing approximately 35% and 65% respectively to the total arrival.

Onion wholesale Prices & Arrivals in Producing & Consumption Centers









(Source: AGRIWATCH)

Note: The above graph is made on data collected by Agriwatch through private sources because Agmarknet data are not consistent and lots of gaps in reporting.

Onion Prices & Arrivals in Major Mandis as on 05. May. 2016

Mandis	Lasalgaon	Pimpalgaon	Niphad	Pune	Indore	Delhi	Bangalore	
Price (Rs/Qtl)	700-900	750-850	300-700	650-900	300-600	400-950	500-1000	
Arrivals (Qtl)	13000	14000	3400	16500	17500	12750	21000	

Onion Prices & Arrivals in Major Mandis as on 04.May.2016

Mandis	Lasalgaon Pimpalgaon		Niphad	Pune	Indore	Delhi	Bangalore	
Price (Rs/Qtl)	700-900	700-930	300-680	650-850	300-600	400-950	500-1100	
Arrivals (Qtl)	12000	13000	4000	18750	20000	16200	19500	

(Source: AGRIWATCH)





Market Intelligence System

Daily Onion Report

06 May. 2016

Wholesale and Retail Prices in Major Markets:

Wholesale Prices										Retail Prices	
Prices in Rs/Quintal	05.May.2016#			04.May.2016#			Agmarknet 04.May.2016*			Consumer Affairs 05 May.	Consumer Affairs 05 May.
Market	Min. Price	Max. Price	Modal Price	Min. Price	Max. Price	Modal Price	Min. Price	Max. Price	Modal Price	Modal Price	Modal Price
Delhi	400	950	675	400	950	675	-	-	-	725	2100
Lasalgaon	700	900	800	700	900	800	375	919	750	-	-
Pimpalgaon	750	850	800	700	930	815	-	-	-	-	-
Pune	650	900	775	650	850	750	-	-	-	-	-
Mumbai	700	1000	850	700	1000	850	650	1050	800	850	1900
Indore	300	600	450	300	600	450	-	-	-	1000	1200
Bangalore	500	1000	750	500	1100	800	600	900	750	1400	1800
Ahmednagar	Closed	Closed	Closed	200	900	500	-	-	-	-	-
Solapur	300	800	550	200	800	500	100	925	500	-	-

(Source: #Agriwatch,*Agmarknet)

Onion Arrivals in Major Markets:

Arrivals in Qtls	Ahmedabad	Pune	Mumbai	Delhi	Indore	Bangalore	Ahmednagar	Solapur
05th May*	6308	16500	22500	12750	17500	21000	Closed	15000
04th May*	7151	18750	18000	16200	20000	19500	NA	15000
04th May#	7154	-	10800	-	-	19200	-	19180

(Source: *Agriwatch, # Agmarknet)

Disclaime

The information contained in this document has been compiled by Agriwatch from sources believed to be reliable, such as NHB, Agmarknet, etc. and directly from traders in mandis. However, users of this data are requested to use the information with due caution and crosscheck with other sources. This document is not, and should not be construed as an offer to sell or buy any commodities. This document may not be reproduced, distributed or published without the express consent of SFAC



