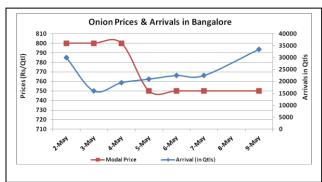
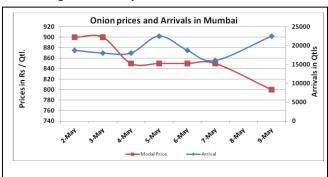
### **Onion Fundamentals:**

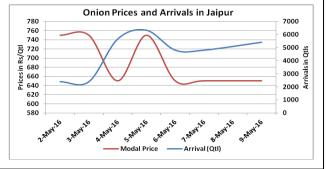
- In Delhi, modal onion prices are trading in a range of Rs 775/ quintal compared to Rs 1295/ quintal in corresponding period of 2015.
- In Delhi, onion is arriving in market from Rajasthan, M.P and Maharashtra. Onion from Maharashtra is fetching maximum prices of Rs 800-Rs 950/ quintal.
- In Lasalgaon, modal prices are trading in the range of Rs 770/ quintal compared to Rs 1060/quintal in corresponding period of 2015.
- In Bangalore, onion is arriving in market from local region and Maharashtra which are contributing approximately 35% and 65% respectively to the total arrival.

### Onion wholesale Prices & Arrivals in Producing & Consumption Centers









(Source: AGRIWATCH)

Note: The above graph is made on data collected by Agriwatch through private sources because Agmarknet data are not consistent and lots of gaps in reporting.

### Onion Prices & Arrivals in Major Mandis as on 09. May. 2016

Mandis	Lasalgaon Pimpalgaon		Niphad	Pune	Indore	Delhi	Bangalore
Price (Rs/Qtl)	Closed	Closed	300-710	500-800	Closed	500-1000	500-1000
Arrivals (Qtl)	Closed	Closed	2000	22500	Closed	13500	33500

Onion Prices & Arrivals in Major Mandis as on 07.May.2016

Mandis	Lasalgaon Pimpalgaon		Niphad	Pune	Indore	Delhi	Bangalore
Price (Rs/Qtl)	Closed	Closed	300-700	Closed	300-700	400-1000	500-1000
Arrivals (Qtl)	Closed	Closed	2400	Closed	17500	12000	22500

(Source: AGRIWATCH)





# **Market Intelligence System**

## Daily Onion Report 10 May. 2016

Wholesale and Retail Prices in Major Markets:

Wholesale Prices										Retail Prices	
Prices in Rs/Quintal	09.May.2016#			07.May.2016#			Agmarknet 07.May.2016*			Consumer Affairs 07 May.	Consumer Affairs 07 May.
Market	Min. Price	Max. Price	Modal Price	Min. Price	Max. Price	Modal Price	Min. Price	Max. Price	Modal Price	Modal Price	Modal Price
Delhi	500	1000	750	400	1000	700	350	950	688	775	2100
Lasalgaon	Closed	Closed	Closed	Closed	Closed	Closed	300	870	735	-	-
Pimpalgaon	Closed	Closed	Closed	Closed	Closed	Closed	-	-	-	-	-
Pune	500	800	650	Closed	Closed	Closed	-	-	-	-	-
Mumbai	700	900	800	700	1000	850	700	950	850	825	1700
Indore	Closed	Closed	Closed	300	700	500	100	750	500	1000	1200
Bangalore	500	1000	750	500	1000	750	600	900	750	NR	NR
Ahmednagar	100	800	450	200	850	525	100	1000	600	-	-
Solapur	200	800	500	200	800	500	100	1100	500	-	-

(Source: #Agriwatch,\*Agmarknet)

### **Onion Arrivals in Major Markets:**

Arrivals in Qtls	Ahmedabad	Pune	Mumbai	Delhi	Indore	Bangalore	Ahmednagar	Solapur
09th May*	6958	22500	22500	13500	Closed	33500	25000	14000
07th May*	7237	Closed	16050	12000	17500	22500	30000	15000
07th May#	7237	-	14100	9260	11525	22250	18750	20010

(Source: \*Agriwatch, # Agmarknet)

#### Disclaime

The information contained in this document has been compiled by Agriwatch from sources believed to be reliable, such as NHB, Agmarknet, etc. and directly from traders in mandis. However, users of this data are requested to use the information with due caution and crosscheck with other sources. This document is not, and should not be construed as an offer to sell or buy any commodities. This document may not be reproduced, distributed or published without the express consent of SFAC



