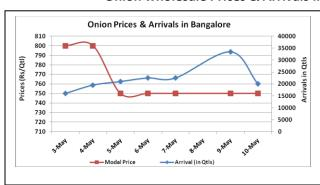
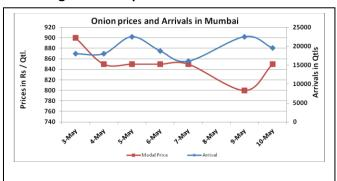
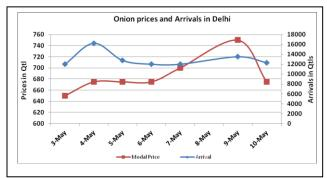
### **Onion Fundamentals:**

- In Madhya Pradesh Rabi onion acreage is expected to be higher by 53.03% against last year acreage of 91387 hectares. This year Rabi acreage estimate is approximately 139849.53 hectares.
- In Lasalgaon, modal prices are trading in the range of Rs 770/ quintal compared to Rs 1060/quintal in corresponding year of 2015 during same period.
- In Bangalore onion is arriving in market from local region and Maharashtra region. Modal prices are trading in
- In Delhi, onion is arriving in market from Rajasthan, M.P and Maharashtra. Onion from Maharashtra is fetching maximum prices of Rs 800-Rs 950/ quintal.

### Onion wholesale Prices & Arrivals in Producing & Consumption Centers









(Source: AGRIWATCH)

Note: The above graph is made on data collected by Agriwatch through private sources because Agmarknet data are not consistent and lots of gaps in reporting.

### Onion Prices & Arrivals in Major Mandis as on 10. May. 2016

Mandis	Lasalgaon	Pimpalgaon	Niphad	Pune	Indore	Delhi	Bangalore
Price (Rs/Qtl)	600-750	800-1000	300-710	500-800	300-700	400-950	500-1000
Arrivals (Qtl)	14000	10000	3000	24000	20000	12300	20000

Onion Prices & Arrivals in Major Mandis as on 09. May. 2016

Mandis	Lasalgaon	Pimpalgaon	Niphad	Pune	Indore	Delhi	Bangalore			
Price (Rs/Qtl)	Closed	Closed	300-710	500-800	Closed	500-1000	500-1000			
Arrivals (Qtl)	Closed	Closed	2000	22500	Closed	13500	33500			

(Source: AGRIWATCH)





## **Market Intelligence System**

# **Daily Onion Report**

11 May. 2016

### Wholesale and Retail Prices in Major Markets:

Wholesale Prices									Retail Prices		
Prices in Rs/Quintal	10.May.2016#			09.May.2016#			Agmarknet 09.May.2016*			Consumer Affairs 09 May.	Consumer Affairs 09 May.
Market	Min. Price	Max. Price	Modal Price	Min. Price	Max. Price	Modal Price	Min. Price	Max. Price	Modal Price	Modal Price	Modal Price
Delhi	400	950	675	500	1000	750	450	1000	758	750	2100
Lasalgaon	600	750	675	Closed	Closed	Closed	300	901	750	-	-
Pimpalgaon	800	1000	900	Closed	Closed	Closed	351	988	625	-	-
Pune	500	800	650	500	800	650	400	800	700	-	-
Mumbai	700	1000	850	700	900	800	750	1000	900	875	1800
Indore	300	700	500	Closed	Closed	Closed	-	-	-	1000	1200
Bangalore	500	1000	750	500	1000	750	-	-	-	1400	1800
Ahmednagar	100	800	450	100	800	450	-	-	-	-	-
Solapur	200	700	450	200	800	500	100	900	500	-	-

(Source: #Agriwatch,\*Agmarknet)

### **Onion Arrivals in Major Markets:**

Arrivals in Qtls	Ahmedabad	Pune	Mumbai	Delhi	Indore	Bangalore	Ahmednagar	Solapur
10th May*	3122	24000	19500	12300	20000	20000	NA	10000
09th May*	6958	22500	22500	13500	Closed	33500	25000	14000
09th May#	6958	11150	12600	969	-	-	-	13410

(Source: \*Agriwatch, # Agmarknet)

#### Disclaimer

The information contained in this document has been compiled by Agriwatch from sources believed to be reliable, such as NHB, Agmarknet, etc. and directly from traders in mandis. However, users of this data are requested to use the information with due caution and crosscheck with other sources. This document is not, and should not be construed as an offer to sell or buy any commodities. This document may not be reproduced, distributed or published without the express consent of SFAC



