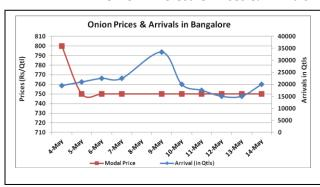
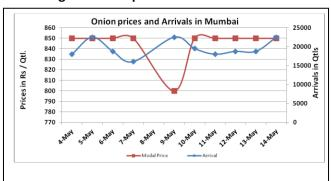
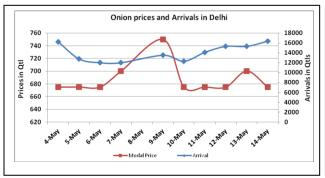
### **Onion Fundamentals:**

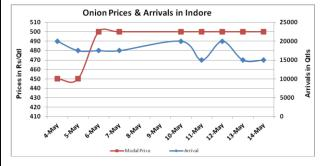
- In M.P, recent rains have affected the harvesting of onion crop because of which farmers are expecting delayed harvesting.
- In M.P and Maharashtra onion storage s estimated to be higher this year amid higher production.
- In Lasalgaon, modal prices are trading in the range of Rs 737/ quintal compared to Rs 770/quintal against previous week.
- In Bangalore, modal onion prices are trading near Rs 750/ quintal compared to Rs 1650/ quintal in corresponding period of 2015.

### **Onion wholesale Prices & Arrivals in Producing & Consumption Centers**









(Source: AGRIWATCH)

Note: The above graph is made on data collected by Agriwatch through private sources because Agmarknet data are not consistent and lots of gaps in reporting.

### Onion Prices & Arrivals in Major Mandis as on 14. May. 2016

Mandis	Lasalgaon	Pimpalgaon	Niphad	Pune	Indore	Delhi	Bangalore
Price (Rs/Qtl)	Closed	Closed	Closed	Closed	300-700	400-950	500-1000
Arrivals (Qtl)	Closed	Closed	Closed	Closed	15000	16350	20000

Onion Prices & Arrivals in Major Mandis as on 13.May.2016

Mandis	Lasalgaon	Pimpalgaon	Niphad	Pune	Indore	Delhi	Bangalore	
Price (Rs/Qtl)	700-800	650-950	300-740	500-900	300-700	450-950	500-1000	
Arrivals (Qtl)	13000	10000	4000	15000	15000	15300	15000	

(Source: AGRIWATCH)





# **Market Intelligence System**

# **Daily Onion Report**

16 May. 2016

## Wholesale and Retail Prices in Major Markets:

Wholesale Prices										Retail Prices	
Prices in Rs/Quintal	14.May.2016#			13.May.2016#			Agmarknet 13.May.2016*			Consumer Affairs 13 May.	Consumer Affairs 13 May.
Market	Min. Price	Max. Price	Modal Price	Min. Price	Max. Price	Modal Price	Min. Price	Max. Price	Modal Price	Modal Price	Modal Price
Delhi	400	950	675	450	950	700	425	900	702	700	2100
Lasalgaon	Closed	Closed	Closed	700	800	750	350	871	725	-	-
Pimpalgaon	Closed	Closed	Closed	650	950	800	-	-	-	-	-
Pune	Closed	Closed	Closed	500	900	700	400	900	800	-	-
Mumbai	700	1000	850	700	1000	850	800	900	850	875	1500
Indore	300	700	500	300	700	500	-	-	-	1000	1200
Bangalore	500	1000	750	500	1000	750	700	900	800	1400	1800
Ahmednagar	100	850	475	100	900	500	-	-	-	-	-
Solapur	200	800	500	200	800	500	100	900	400	-	-

(Source: #Agriwatch,\*Agmarknet)

### **Onion Arrivals in Major Markets:**

Arrivals in Qtls	Arrivals in Qtls Ahmedabad		Mumbai	Delhi	Indore	Bangalore	Ahmednagar	Solapur
14th May*	8926	Closed	22500	16350	15000	20000	30000	14000
13th May*	7153	15000	18750	15300	15000	15000	NA	15000
13th May#	NR	18100	9150	12133	-	14600	-	15020

(Source: \*Agriwatch, # Agmarknet)

#### Disclaime

The information contained in this document has been compiled by Agriwatch from sources believed to be reliable, such as NHB, Agmarknet, etc. and directly from traders in mandis. However, users of this data are requested to use the information with due caution and crosscheck with other sources. This document is not, and should not be construed as an offer to sell or buy any commodities. This document may not be reproduced, distributed or published without the express consent of SFAC



