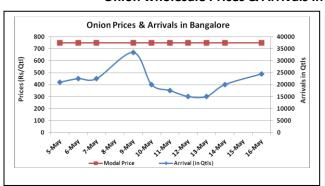
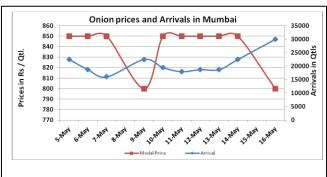
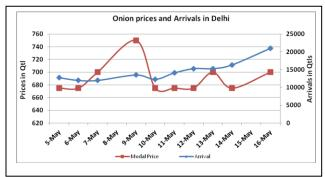
Onion Fundamentals:

- In M.P, recent rains have affected the harvesting of onion crop because of which farmers are expecting delayed harvesting.
- In M.P and Maharashtra onion storage s estimated to be higher this year amid higher production.
- In Bangalore, modal onion prices are trading near Rs 750/ quintal compared to Rs 1650/ quintal in corresponding period of 2015.
- Across the country prices of onion are trading on lower side because of higher production in major producing regions.

Onion wholesale Prices & Arrivals in Producing & Consumption Centers









Source: AGRIWATCH)

Note: The above graph is made on data collected by Agriwatch through private sources because Agmarknet data are not consistent and lots of gaps in reporting.

Onion Prices & Arrivals in Major Mandis as on 16. May. 2016

Mandis	Lasalgaon	Pimpalgaon	Niphad	Pune	Indore	Delhi	Bangalore
Price (Rs/Qtl)	800-900	650-900	200-700	650-850	300-700	500-1000	500-1000
Arrivals (Qtl)	10000	20000	6000	7500	17500	21000	24500

Onion Prices & Arrivals in Major Mandis as on 14.May.2016

Mandis	Lasalgaon	Pimpalgaon	Niphad	Pune	Indore	Delhi	Bangalore
Price (Rs/Qtl)	Closed	Closed	Closed	Closed	300-700	400-950	500-1000
Arrivals (Qtl)	Closed	Closed	Closed	Closed	15000	16350	20000

(Source: AGRIWATCH)

Wholesale and Retail Prices in Major Markets:





Market Intelligence System

Daily Onion Report

17 May. 2016

Wholesale Prices									Retail Prices		
Prices in Rs/Quintal	16.May.2016#			14.May.2016#			Agmarknet 14.May.2016*			Consumer Affairs 16 May.	Consumer Affairs 16 May.
Market	Min. Price	Max. Price	Modal Price	Min. Price	Max. Price	Modal Price	Min. Price	Max. Price	Modal Price	Modal Price	Modal Price
Delhi	500	1000	700	400	950	675	-	-	-	700	2100
Lasalgaon	800	900	850	Closed	Closed	Closed	-	-	-	-	-
Pimpalgaon	650	900	800	Closed	Closed	Closed	-	-	-	-	-
Pune	650	850	750	Closed	Closed	Closed	-	-	-	-	-
Mumbai	700	900	800	700	1000	850	-	-	-	875	1500
Indore	300	700	500	300	700	500	100	800	450	1000	1200
Bangalore	500	1000	750	500	1000	750	-	-	-	1400	1800
Ahmednagar	100	800	500	100	850	475	-	-	-	-	-
Solapur	200	600	400	200	800	500	100	950	400	-	-

(Source: #Agriwatch, *Agmarknet)

Onion Arrivals in Major Markets:

Arrivals in Qtls	Ahmedabad	Pune	Mumbai	Delhi	Indore	Bangalore	Ahmednagar	Solapur
16th May*	8920	7500	30000	21000	17500	24500	20000	15000
14th May*	8926	Closed	22500	16350	15000	20000	30000	14000
14th May#	NR	-	-	-	10940	-	-	16190

(Source: *Agriwatch, # Agmarknet)

Disclaime

The information contained in this document has been compiled by Agriwatch from sources believed to be reliable, such as NHB, Agmarknet, etc. and directly from traders in mandis. However, users of this data are requested to use the information with due caution and crosscheck with other sources. This document is not, and should not be construed as an offer to sell or buy any commodities. This document may not be reproduced, distributed or published without the express consent of SFAC



