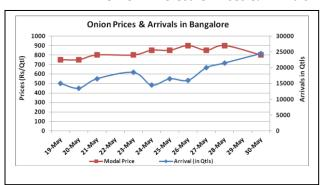
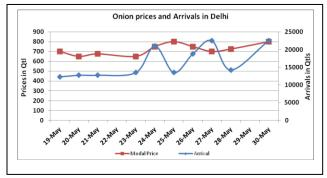
#### **Onion Fundamentals:**

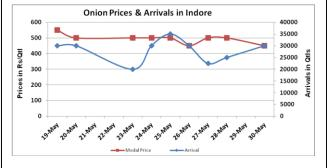
- In M.P and Maharashtra onion storage s estimated to be higher this year amid higher production and lower price realization at present in market.
- In M.P, modal onion prices are trading near Rs 485/ quintal compared to Rs 1041 quintal in corresponding period of 2015
- In Delhi, modal onion prices are trading near Rs 700/ quintal compared to Rs 1400/ quintal in corresponding period of 2015.
- Across the country prices of onion are trading on lower side because of higher production in major producing regions.

## **Onion wholesale Prices & Arrivals in Producing & Consumption Centers**









(Source: AGRIWATCH)

Note: The above graph is made on data collected by Agriwatch through private sources because Agmarknet data are not consistent and lots of gaps in reporting.

Onion Prices & Arrivals in Major Mandis as on 30. May. 2016

Mandis	Lasalgaon Pimpalgaon		Niphad	Pune	Indore	Delhi	Bangalore
Price (Rs/Qtl)	600-1000	650-1000	300-870	800-1000	300-600	600-1000	500-1100
Arrivals (Qtl)	8000	16000	2400	14250	30000	22500	24500

Onion Prices & Arrivals in Major Mandis as on 28.May.2016

Mandis	Lasalgaon	Pimpalgaon	Niphad	Pune	Indore	Delhi	Bangalore
Price (Rs/Qtl)	Closed	Closed	Closed	Closed	300-700	450-1000	600-1200
Arrivals (Qtl)	Closed	Closed	Closed	Closed	25000	14250	21500

(Source: AGRIWATCH)





# **Market Intelligence System**

### **Wholesale and Retail Prices in Major Markets:**

Wholesale Prices									Retail Prices		
Prices in Rs/Quintal	30.May.2016#			28.May.2016#			Agmarknet 28.May.2016*			Consumer Affairs 30 May.	Consumer Affairs 30 May.
Market	Min. Price	Max. Price	Modal Price	Min. Price	Max. Price	Modal Price	Min. Price	Max. Price	Modal Price	Modal Price	Modal Price
Delhi	600	1000	800	450	1000	725	375	950	666	675	2100
Lasalgaon	600	1000	800	Closed	Closed	Closed	-	-	-	-	-
Pimpalgaon	650	1000	800	Closed	Closed	Closed	200	1054	701	-	-
Pune	800	1000	900	Closed	Closed	Closed	-	-	-	-	-
Mumbai	700	1000	850	800	1000	900	-	-	-	675	1200
Indore	300	600	450	300	700	500	-	-	-	800	1000
Bangalore	500	1100	800	600	1200	900	600	1000	800	1200	1600
Ahmednagar	300	1100	700	200	1000	600	100	1200	700	-	-
Solapur	100	900	500	200	1100	650	100	1230	550	-	-

(Source: #Agriwatch,\*Agmarknet)

#### **Onion Arrivals in Major Markets:**

Arrivals in Qtls	Ahmedabad	Pune	Mumbai	Delhi	Indore	Bangalore	Ahmednagar	Solapur
30th May*	10209	14250	30000	22500	30000	24500	15000	15000
28th May*	NR	Closed	22500	14250	25000	21500	25000	14000
28th May#	9475	-	-	9829	-	22680	29870	15480

(Source: \*Agriwatch, # Agmarknet)

#### Disclaimer

The information contained in this document has been compiled by Agriwatch from sources believed to be reliable, such as NHB, Agmarknet, etc. and directly from traders in mandis. However, users of this data are requested to use the information with due caution and crosscheck with other sources. This document is not, and should not be construed as an offer to sell or buy any commodities. This document may not be reproduced, distributed or published without the express consent of SFAC



