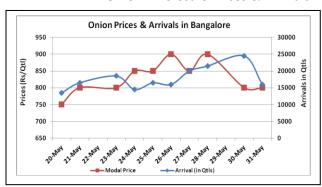
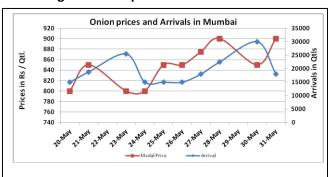
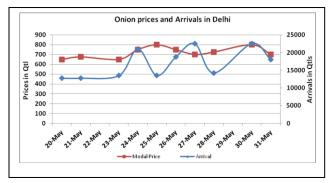
Onion Fundamentals:

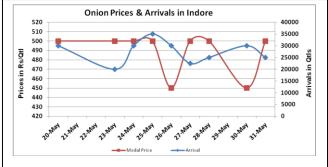
- In Delhi, modal onion prices are trading near Rs 700/ quintal compared to Rs 1400/ quintal in corresponding period of 2015.
- In M.P and Maharashtra onion storage s estimated to be higher this year amid higher production and lower price realization at present in market.
- In M.P, modal onion prices are trading near Rs 485/ quintal compared to Rs 1041 quintal in corresponding period of 2015
- In Delhi, modal onion prices are trading near Rs 700/ quintal compared to Rs 1400/ quintal in corresponding period of 2015.
- Across the country prices of onion are trading on lower side because of higher production in major producing regions.

Onion wholesale Prices & Arrivals in Producing & Consumption Centers









(Source: AGRIWATCH)

Note: The above graph is made on data collected by Agriwatch through private sources because Agmarknet data are not consistent and lots of gaps in reporting.

Onion Prices & Arrivals in Major Mandis as on 31. May. 2016

Mandis	Lasalgaon	Pimpalgaon	Niphad	Pune	Indore	Delhi	Bangalore
Price (Rs/Qtl)	700-900	700-1000	300-825	600-900	300-700	400-950	500-1100
Arrivals (Qtl)	13000	14000	1600	22500	25000	18000	16000

Onion Prices & Arrivals in Major Mandis as on 30.May.2016

Mandis	Lasalgaon	Pimpalgaon	Niphad	Pune	Indore	Delhi	Bangalore
Price (Rs/Qtl)	600-1000	650-1000	300-870	800-1000	300-600	600-1000	500-1100
Arrivals (Qtl)	8000	16000	2400	14250	30000	22500	24500

(Source: AGRIWATCH)





Market Intelligence System

Daily Onion Report

01June. 2016

Wholesale and Retail Prices in Major Markets:

Wholesale Prices										Retail Prices	
Prices in Rs/Quintal	31.May.2016#			30.May.2016#			Agmarknet 30.May.2016*			Consumer Affairs 31 May.	Consumer Affairs 31 May.
Market	Min. Price	Max. Price	Modal Price	Min. Price	Max. Price	Modal Price	Min. Price	Max. Price	Modal Price	Modal Price	Modal Price
Delhi	400	950	700	600	1000	800	375	900	666	700	2100
Lasalgaon	700	900	800	600	1000	800	300	938	825	-	-
Pimpalgaon	700	1000	850	650	1000	800	250	1000	680	-	-
Pune	600	900	750	800	1000	900	500	1000	800	-	-
Mumbai	700	1100	900	700	1000	850	500	800	650	650	1200
Indore	300	700	500	300	600	450	-	-	-	800	1000
Bangalore	500	1100	800	500	1100	800	600	950	775	1200	1600
Ahmednagar	300	1100	700	300	1100	700	-	-	-	-	-
Solapur	100	900	500	100	900	500	100	1200	550	-	-

(Source: #Agriwatch,*Agmarknet)

Onion Arrivals in Major Markets:

Arrivals in Qtls	Ahmedabad	Pune	Mumbai	Delhi	Indore	Bangalore	Ahmednagar	Solapur
31th May*	6308	22500	18000	18000	25000	16000	15000	12000
30th May*	10209	14250	30000	22500	30000	24500	15000	15000
30th May#	10209	11140	15850	1207	-	25750	-	12640

(Source: *Agriwatch, # Agmarknet)

Disclaime

The information contained in this document has been compiled by Agriwatch from sources believed to be reliable, such as NHB, Agmarknet, etc. and directly from traders in mandis. However, users of this data are requested to use the information with due caution and crosscheck with other sources. This document is not, and should not be construed as an offer to sell or buy any commodities. This document may not be reproduced, distributed or published without the express consent of SFAC



