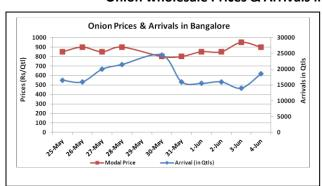
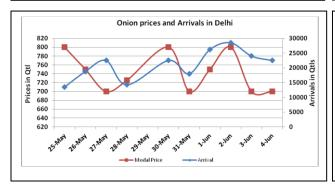
Onion Fundamentals:

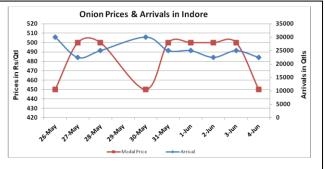
- In Delhi, modal onion prices are trading near Rs 700/ quintal compared to Rs 1400/ quintal in corresponding period of 2015.
- In M.P and Maharashtra onion storage is estimated to be higher this year amid higher production and lower price realization at present in market.
- In M.P, modal onion prices are trading near Rs 485/ quintal compared to Rs 1041 quintal in corresponding period of 2015
- Across the country prices of onion are trading on lower side because of higher production in major producing regions.

Onion wholesale Prices & Arrivals in Producing & Consumption Centers









(Source: AGRIWATCH)

Note: The above graph is made on data collected by Agriwatch through private sources because Agmarknet data are not consistent and lots of gaps in reporting.

Onion Prices & Arrivals in Major Mandis as on 04. June. 2016

Mandis	Lasalgaon	Pimpalgaon	Niphad	Pune	Indore	Delhi	Bangalore
Price (Rs/Qtl)	Closed	Closed	Closed	Closed	300-600	500-1000	600-1200
Arrivals (Qtl)	Closed	Closed	Closed	Closed	22500	22500	18500

Onion Prices & Arrivals in Major Mandis as on 03.June.2016

Mandis	Lasalgaon	Pimpalgaon	Niphad	Pune	Indore	Delhi	Bangalore	
Price (Rs/Qtl)	500-900	750-1000	Closed	700-1050	300-700	200-1000	600-1300	
Arrivals (Qtl)	10000	12000	Closed	18000	25000	24000	14000	

(Source: AGRIWATCH)





Market Intelligence System

Daily Onion Report 06June. 2016

Wholesale and Retail Prices in Major Markets:

Wholesale Prices										Retail Prices	
Prices in Rs/Quintal	04.June.2016#			03.June.2016#			Agmarknet 03.June.2016*			Consumer Affairs 03 June.	Consumer Affairs 03 .June.
Market	Min. Price	Max. Price	Modal Price	Min. Price	Max. Price	Min. Price	Max. Price	Modal Price	Min. Price	Max. Price	Min. Price
Delhi	500	1000	700	200	1000	700	375	975	689	700	2100
Lasalgaon	Closed	Closed	Closed	500	900	700	350	940	825	-	-
Pimpalgaon	Closed	Closed	Closed	750	1000	875	250	1011	660	-	-
Pune	Closed	Closed	Closed	700	1050	875	500	1000	900	-	-
Mumbai	700	1000	850	500	1000	750	500	800	650	650	1300
Indore	300	600	450	300	700	500	100	750	500	500	700
Bangalore	600	1200	900	600	1300	950	600	900	750	1200	1600
Ahmednagar	300	1200	750	300	1200	750	-	-	-	-	-
Solapur	200	1400	800	200	1200	700	200	1300	550	-	-

(Source: #Agriwatch,*Agmarknet)

Onion Arrivals in Major Markets:

Arrivals in Qtls	Ahmedabad	Pune	Mumbai	Delhi	Indore	Bangalore	Ahmednagar	Solapur
04th June*	4053	Closed	18750	22500	22500	18500	20000	12000
03rd June*	2553	18000	16500	24000	25000	14000	20000	9000
03rd June#	2553	12790	8800	12575	5630	14150	-	9180

(Source: *Agriwatch, # Agmarknet)

Disclaimer

The information contained in this document has been compiled by Agriwatch from sources believed to be reliable, such as NHB, Agmarknet, etc. and directly from traders in mandis. However, users of this data are requested to use the information with due caution and crosscheck with other sources. This document is not, and should not be construed as an offer to sell or buy any commodities. This document may not be reproduced, distributed or published without the express consent of SFAC



